

MIT Open Access Articles

Palladium-Catalyzed Alkyl-Alkyl Suzuki Cross-Couplings of Primary Alkyl Bromides at Room Temperature

The MIT Faculty has made this article openly available. **Please share** how this access benefits you. Your story matters.

Citation: Lou, Sha and Gregory C. Fu. "Palladium-Catalyzed Alkyl-Alkyl Suzuki Cross-Couplings of Primary Alkyl Bromides at Room Temperature." *Organic Syntheses*, 2010, 87, 299-309.

As Published: <http://www.orgsyn.org/orgsyn/orgsyn/prepContent.asp?rxntypeid=463&prep=v87p0299>

Publisher: John Wiley & Sons, Inc.

Persistent URL: <http://hdl.handle.net/1721.1/67650>

Version: Author's final manuscript: final author's manuscript post peer review, without publisher's formatting or copy editing

Terms of use: Creative Commons Attribution-Noncommercial-Share Alike 3.0



Published in final edited form as:

Organic Synth. 2010 January 1; 87: 299.

PALLADIUM-CATALYZED ALKYL-ALKYL SUZUKI CROSS-COUPPLINGS OF PRIMARY ALKYL BROMIDES AT ROOM-TEMPERATURE: (13-CHLOROTRIDECYLOXY)TRIETHYLSILANE [Silane, [(13-chlorotridecyl)oxy]triethyl-]

Sha Lou, Gregory C. Fu, Takuyo Higo, and Tohru Fukuyama

1. Procedure

A. 1-Bromo-8-chlorooctane (1)

An oven-dried, 200-mL, two-necked, round-bottomed flask equipped with an argon inlet and a magnetic stir bar (octagonal, molded pivot ring, 25 mm length and 6 mm diameter) is purged with argon for 5 min and then charged through the open neck with CH₂Cl₂ (50 mL via syringe) (Note 1), imidazole (2.19 g, 32.1 mmol, 1.10 equiv) (Note 2), and dichlorotriphenylphosphorane (10.4 g, 31.2 mmol, 1.07 equiv) (Note 3). The open neck is capped with a rubber septum, and the stirred solution is cooled in an ice bath for 5 min. A solution of 8-bromo-1-octanol (5.0 mL, 6.11 g, 29.2 mmol, 1.00 equiv) (Note 4) in CH₂Cl₂ (10 mL) (Note 1) is added via syringe over 5 min. The reaction mixture is allowed to warm to rt, and the resulting heterogeneous solution (a white precipitate formed) is stirred for 4 h. The progress of the reaction is followed by TLC analysis on SiO₂ (10% EtOAc/hexanes as the eluent; visualization with a KMnO₄ stain; the alcohol starting material has an R_f = 0.2, and the chloride product has an R_f = 0.9) (Note 5). After the alcohol is consumed, the reaction is diluted with pentane (200 mL), and the mixture is filtered through a pad of SiO₂ (7 cm diameter × 6 cm height) in a sintered glass funnel. The SiO₂ is washed with additional pentane (400 mL). The filtrate is concentrated by rotary evaporation (20 mmHg, 30 °C), which furnishes the desired product as a colorless oil (6.23–6.44 g, 94–97 % yield) (Note 6). The product is used in the next step without further purification.

B. Triethyl(pent-4-enyloxy)silane (2)

An oven-dried, 200-mL, two-necked, round-bottomed flask equipped with an argon inlet and a magnetic stirbar (octagonal, molded pivot ring, 25 mm length and 6 mm diameter) is

Safety and Waste Disposal Information

All hazardous materials should be handled and disposed of in accordance with "Prudent Practices in the Laboratory"; National Academy Press; Washington, DC, 1995.

¹Dichloromethane (>99.5%) was purchased from Kanto Chemical Co., Inc. (water content <0.001%) and purified by Glass Contour solvent systems. The submitters purchased dichloromethane (>99.8%) from J.T. Baker (water content <0.02%), which was purified by passage through activated alumina under argon.

²Imidazole (99%) was purchased from Alfa Aesar and used as received.

³Dichlorotriphenylphosphorane (95%) was purchased from Aldrich and used as received.

⁴8-Bromo-1-octanol (95%) was purchased from Alfa Aesar and used as received.

⁵Analytical thin-layer chromatography was performed using Merck silica gel 60 F254 plates (0.25 mm).

⁶Compound **1** has the following properties: IR (film): 2931, 2855, 1457, 1291, 1245, 913 cm⁻¹; ¹H NMR (CDCl₃, 400 MHz) δ: 1.31–1.35 (m, 4 H), 1.40–1.47 (m, 4 H), 1.75–1.81 (m, 2 H), 1.82–1.89 (m, 2 H), 3.41 (t, *J* = 7.0 Hz, 2 H), 3.54 (t, *J* = 7.0 Hz, 2 H); ¹³C NMR (CDCl₃, 100 MHz) δ: 26.7, 28.0, 28.6, 28.7, 32.5, 32.7, 34.0, 45.1; Anal. Calcd. for C₈H₁₇BrCl: C, 42.22; H, 7.09; N, 0; found: C, 41.94; H, 6.85; N, 0. The spectral data are in agreement with the reported values.² Compound **1** can be purified via column chromatography on SiO₂, eluting with pentane (R_f = 0.6, pentane; visualization with KMnO₄).

purged with argon for 5 min and then charged through the open neck with *N,N*-dimethylformamide (50 mL via syringe) (Note 7), 4-penten-1-ol (8.93 mL via syringe, 7.50 g, 87.1 mmol, 1.00 equiv) (Note 8), and imidazole (5.93 g, 87.1 mmol, 1.00 equiv) (Note 2). The open neck is capped with a rubber septum. The stirred solution is cooled in an ice bath for 5 min, and then chlorotriethylsilane (14.6 mL, 13.1 g, 87.1 mmol, 1.00 equiv) (Note 9) is added over 4 min via syringe. The reaction mixture is stirred at rt for 24 h. The progress of the reaction is followed by TLC analysis on SiO₂ (20% EtOAc/hexanes as the eluent; visualization with a KMnO₄ stain; the alcohol starting material has an *R_f* = 0.2, and the silyl ether product has an *R_f* = 0.7) (Note 5). After the alcohol has been consumed, the reaction mixture is poured into a mixture of pentane (300 mL) and water (60 mL) in a 500-mL separatory funnel. The organic layer is separated and washed with brine (3 × 50 mL). The organic solution is dried over MgSO₄ (30 g) and then vacuum filtered through a Büchner funnel containing a bed of celite (1.0 cm height). The filtrate is concentrated by rotary evaporation (20 mmHg, 30 °C), and the residue is transferred to a 50-mL round-bottomed flask equipped with a magnetic stirbar (octagonal, molded pivot ring, 15 mm length and 7 mm diameter) and a short-path distillation head. The residue is distilled under vacuum (bp 77–79 °C at 8 mmHg), which provides the desired silyl ether **2** as a colorless oil (15.2–15.7 g, 87–90% yield) (Note 10).

C. (5-(9-Borabicyclo[3.3.1]nonan-9-yl)pentyl)triethylsilane (**3**)

An oven-dried, 200-mL, round-bottomed flask equipped with an argon inlet and a magnetic stirbar (octagonal, molded pivot ring, 25 mm length and 6 mm diameter) is purged with argon for 10 min. The open neck is capped with a rubber septum, and then a solution of 9-borabicyclo[3.3.1]nonane (9-BBN; 0.50 M in THF; 72 mL, 36 mmol, 1.0 equiv) (Note 11) is added via syringe. Next, triethyl(pent-4-enyloxy)silane (**2**) (7.21 g, 36.0 mmol, 1.0 equiv) is added via syringe over 3 min to the solution of 9-BBN. The reaction mixture is stirred for 3 h, at which time all of the starting olefin is consumed as determined by TLC analysis (pentane as the eluent; visualization with a KMnO₄ stain; the olefin starting material has an *R_f* = 0.2) (Note 5). This solution is used directly in the next step.

D. (13-Chlorotridecyloxy)triethylsilane (**4**)

An oven-dried, 1000-mL, three-necked, round-bottomed flask equipped with a thermometer inlet, a thermometer, a magnetic stir bar (octagonal, molded pivot ring, 40 mm length and 10 mm diameter), and an argon inlet is purged with argon for 10 min. Palladium(II) acetate (270 mg, 1.20 mmol, 0.040 equiv) (Note 12), tricyclohexylphosphine (673 mg, 2.40 mmol, 0.080 equiv) (Note 13), and tripotassium phosphate, monohydrate (K₃PO₄·H₂O; 8.28 g, 36.0 mmol, 1.2 equiv) (Note 14) are added through the open neck of the flask. Then, the open neck is capped with a rubber septum, and the solution of (5-(9-borabicyclo[3.3.1]nonan-9-yl)-pentyl)triethylsilane (**3**) prepared in Step C (36 mmol, 1.2 equiv) is added to the flask via syringe, followed by the addition of 1-bromo-8-chlorooctane (**1**) (6.83 g, 30.0 mmol, 1.0

⁷*N,N*-Dimethylformamide (>99.5) was purchased from Wako Pure Chemical Industries, Ltd. and used as received. The submitters purchased *N,N*-Dimethylformamide (ACS reagent grade) from MP Biomedicals, LLC and used it as received.

⁸4-Penten-1-ol (98+%) was purchased from Alfa Aesar and used as received.

⁹Chlorotriethylsilane (98+%) was purchased from Alfa Aesar and used as received.

¹⁰Compound **2** has the following properties: IR (film): 2947, 2884, 2826, 1653, 1457, 1418, 1015, 743 cm⁻¹; ¹H NMR (CDCl₃, 400 MHz) δ: 0.60 (q, *J* = 8.0 Hz, 6 H), 0.96 (t, *J* = 8.0 Hz, 9 H), 1.60–1.66 (m, 2 H), 2.11 (q, *J* = 6.8 Hz, 2 H), 3.62 (t, *J* = 6.4 Hz, 2 H), 4.94–5.05 (m, 2 H), 5.79–5.86 (m, 1 H); ¹³C NMR (CDCl₃, 100 MHz) δ: 4.4, 6.8, 30.1, 32.0, 62.3, 114.5, 138.5; LRMS (DART) *m/z* calcd. for C₁₁H₂₅OSi ([M+H]⁺) 201.2; found 201.2. The spectral data are in agreement with the reported values.²

¹¹The solution of 9-BBN (0.50 M in THF) was purchased from Aldrich and used as received.

¹²Pd(OAc)₂ (99+%) was purchased from Strem and used as received.

¹³PCy₃ (97%) was purchased from Strem and used as received.

¹⁴Tripotassium phosphate, monohydrate (≥94%) was purchased from Fluka and used as received. When anhydrous tripotassium phosphate is employed, essentially no cross-coupling is observed.

equiv). The resulting dark-brown heterogeneous reaction mixture is stirred vigorously at rt for 24 h. The progress of the reaction is followed by TLC analysis on SiO₂ (25% CH₂Cl₂/hexanes as the eluent; visualization with a KMnO₄ stain; the alkyl bromide starting material has an R_f = 0.5, and the cross-coupling product has an R_f = 0.4) (Note 5). Next, the mixture is diluted with diethyl ether (200 mL) and filtered through a sintered glass funnel containing SiO₂ (7.0 cm diameter × 5.0 cm height). The SiO₂ is washed with additional diethyl ether (200 mL), and the combined filtrate is concentrated by rotary evaporation (20 mmHg, 30 °C). The residue is purified by column chromatography on SiO₂ (Note 15). The desired cross-coupling product **4** has R_f = 0.7 (TLC analysis on SiO₂: 50% CH₂Cl₂/hexanes as eluent, visualization with KMnO₄) (Note 5). The cross-coupling product is obtained as a pale-yellow oil (9.63–10.10 g, 92–96% yield) (Note 16).

3. Discussion

The palladium-catalyzed coupling of organometallic compounds with aryl and vinyl halides is a now-classic method for carbon–carbon bond formation.³ In contrast, until recently, the corresponding reactions of *alkyl* halides were relatively uncommon.³ Slow oxidative addition and facile β -hydride elimination have been suggested as two of the possible culprits for this comparative lack of success (Scheme 1). With respect to the Suzuki reaction, prior to 2001 only one somewhat general method had been described for achieving cross-couplings of unactivated, β -hydrogen containing alkyl electrophiles, specifically, a Pd(PPh₃)₄-catalyzed process for coupling alkyl iodides.⁵

We have determined that, through the appropriate choice of ligand, palladium-catalyzed Suzuki cross-couplings can be accomplished with an array of unactivated alkyl bromides, chlorides, and tosylates that bear β hydrogens.^{2,6,7} Specifically, bulky electron-rich trialkylphosphines furnish particularly active catalysts. For example, in the case of alkyl bromides, Pd(OAc)₂/PCy₃ achieves the desired coupling under mild conditions (room temperature; Table 1). The process is compatible with a broad spectrum of functional groups, including amines, alkenes, esters, alkynes, ethers, and nitriles. Furthermore, an alkyl bromide can be cross-coupled selectively in the presence of an alkyl chloride (equation D). Not only alkylboranes (entries 1-6), but also vinylboranes (entry 7), serve as suitable coupling partners.

This method for Suzuki coupling of alkyl bromides has been employed by others, e.g., by Phillips to achieve late-stage fragment couplings in natural-product total synthesis (Scheme 2).⁸

Appendix

Chemical Abstracts Nomenclature; (Registry Number)

8-Bromo-1-octanol: 1-Octanol, 8-bromo-; (50816-19-8)

¹⁵Column chromatography was performed on Kanto Chemical Silica Gel 60N (wet packed in hexanes; 7 cm diameter × 13 cm height; 200 g), eluting with a gradient of CH₂Cl₂ in hexanes (500 mL of hexanes, 500 mL of 5% CH₂Cl₂/hexanes, 1.0 L of 10% CH₂Cl₂/hexanes, 1.0 L of 15% CH₂Cl₂/hexanes; 100-mL fractions). All the fractions (8-26) containing the desired product were combined and concentrated by rotary evaporation (20 mmHg, 30 °C).

¹⁶Compound **4** has the following properties: IR (film): 2926, 2875, 2854, 1459, 1414, 1384, 1238, 1098, 1007, 913, 735 cm⁻¹; ¹H NMR (CDCl₃, 400 MHz) δ : 0.60 (q, J = 8.0 Hz, 6 H), 0.96 (t, J = 8.0 Hz, 9 H), 1.26–1.28 (m, 16 H), 1.39–1.45 (m, 2 H), 1.50–1.56 (m, 2 H), 1.73–1.80 (m, 2 H), 3.53 (t, J = 6.8 Hz, 2 H), 3.59 (t, J = 6.4 Hz, 2 H); ¹³C NMR (CDCl₃, 100 MHz) δ : 4.4, 6.8, 25.8, 26.9, 28.9, 29.47, 29.54, 29.59, 29.60, 29.62, 32.6, 32.9, 45.2, 63.0; LRMS (DART) m/z calcd. for C₁₉H₄₂ClOSi ([M+H]⁺) 349.3, found 349.3; Anal. calcd. for C₁₁H₂₄OSi: C, 65.93; H, 12.07; N, 0; found: C, 65.99; H, 11.80; N, 0. The spectral data are in agreement with the reported values.²

Dichlorotriphenylphosphorane: Phosphorane, dichlorotriphenyl-; (2526-64-9)

Imidazole: 1H-Imidazole; (288-32-4)

1-Bromo-8-chlorooctane: Octane, 1-bromo-8-chloro-; (28598-82-5)

4-Penten-1-ol; (821-09-0)

Chlorotriethylsilane: Silane, chlorotriethyl-; (994-30-9)

Triethyl(pent-4-enyloxy)silane: Silane, triethyl(4-penten-1-yloxy)-; (374755-00-7)

9-BBN: 9-Borabicyclo[3.3.1]nonane; (280-64-8)

(5-(9-Borabicyclo[3.3.1]nonan-9-yl)pentyloxy)triethylsilane: 9-Borabicyclo[3.3.1]nonane, 9-[5-[(triethylsilyl)oxy]pentyl]-; (157123-09-6)


Palladium(II) acetate: Acetic acid, palladium(2+) salt (2:1); (3375-31-3)

Tricyclohexylphosphine: Phosphine, tricyclohexyl-; (2622-14-2)


Tripotassium phosphate, monohydrate: Phosphoric acid, tripotassium salt, monohydrate (8Cl,9Cl); (27176-10-9)

(13-Chlorotridecyloxy)triethylsilane: Silane, [(13-chlorotridecyl)oxy]triethyl-; (374754-99-1)

Biography



Prof. Greg Fu was born in Galion, Ohio, in 1963. He received a B.S. degree in 1985 from MIT, where he worked in the laboratory of Prof. K. Barry Sharpless. After earning a Ph.D. from Harvard in 1991 under the guidance of Prof. David A. Evans, he spent two years as a postdoctoral fellow with Prof. Robert H. Grubbs at Caltech. In 1993, he returned to MIT, where he is currently the Firmenich Professor of Chemistry. Prof. Fu received the Springer Award in Organometallic Chemistry in 2001, the Corey Award of the American Chemical Society in 2004, and the Mukaiyama Award of the Society of Synthetic Organic Chemistry of Japan in 2006. He is a fellow of the Royal Society of Chemistry and of the American Academy of Arts and Sciences. Prof. Fu serves as an associate editor of the *Journal of the American Chemical Society*. His current research interests include metal-catalyzed coupling reactions, chiral-ligand design, and enantioselective nucleophilic catalysis.



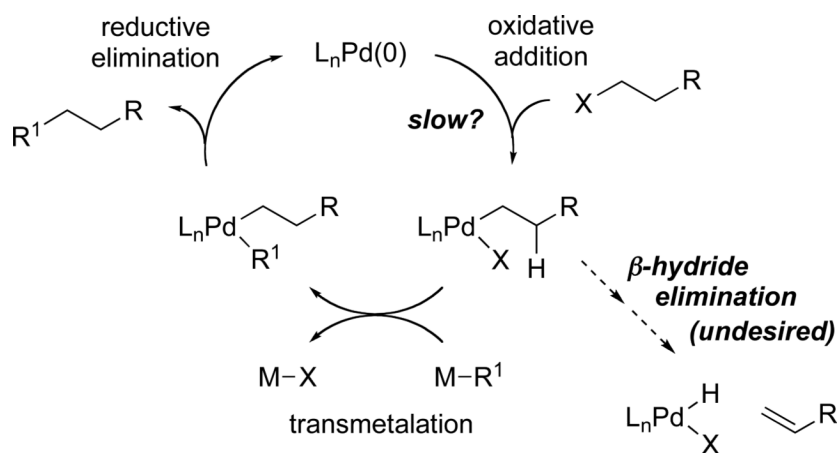
Sha Lou was born in He Bei, China, in 1979. He received a B.S. in Chemistry from Beijing University of Chemical Technology in 2002, where he conducted undergraduate research in fullerene functionalizations with Professor Shenyi, Yu. He obtained a Ph.D. degree in January 2008 from Boston University under the direction of Professor Scott E. Schaus. His graduate research has focused on transition metal- and organic molecule-catalyzed asymmetric carbon-carbon bond forming reactions and synthesis. In 2008, he joined the group of Professor Greg Fu at MIT as a postdoctoral fellow. His current research involves the development of transition metal-catalyzed enantioselective cross-coupling reactions.



Takuya Higo was born in Saga, Japan in 1986. He received his B.S. in 2009 from the University of Tokyo. In the same year, he began his graduate studies at the Graduate School of Pharmaceutical Sciences, the University of Tokyo, under the guidance of Professor Tohru Fukuyama. His research interests are in the area of the total synthesis of natural products.

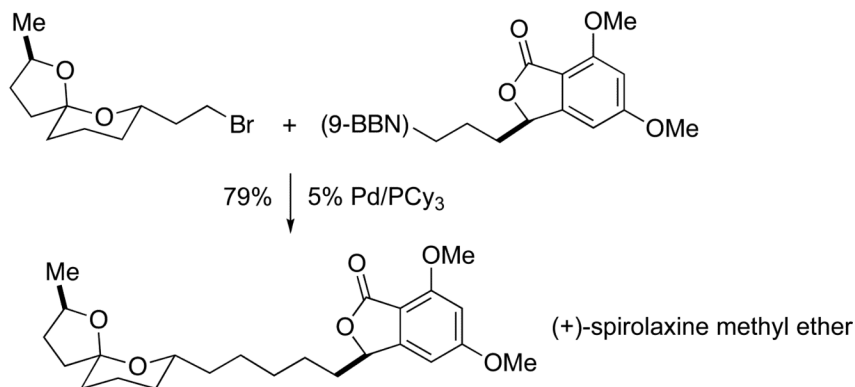
References

1. Department of Chemistry, Room 18-290, Massachusetts Institute of Technology, Cambridge, Massachusetts 02139; gcf@mit.edu.
2. Netherton MR, Dai C, Neuschütz K, Fu GC. *J. Am. Chem. Soc* 2001;123:10099–10100. [PubMed: 11592890]
3. For some leading references, see: a de Meijere, A.; Diederich, F., editors. *Metal-Catalyzed Cross-Coupling Reactions*. Wiley-VCH; New York: 2004. b Miyaura, N., editor. *Topics in Current Chemistry*. Springer-Verlag; New York: 2002. *Cross-Coupling Reactions: A Practical Guide*. Series 219c Negishi, E.-i., editor. *Handbook of Organopalladium Chemistry for Organic Synthesis*. Wiley Interscience; New York: 2002.
4. For overviews, see: a Frisch AC, Beller M. *Angew. Chem., Int. Ed* 2005;44:674–688. b Netherton, MR.; Fu, GC. *Topics in Organometallic Chemistry: Palladium in Organic Synthesis*. Tsuji, J., editor. Springer; New York: 2005. p. 85-108.
5. Ishiyama T, Abe S, Miyaura N, Suzuki A. *Chem. Lett* 1992:691–694.
6. a Kirchhoff JH, Dai C, Fu GC. *Angew. Chem., Int. Ed* 2002;41:1945–1947. b Netherton MR, Fu GC. *Angew. Chem., Int. Ed* 2002;41:3910–3912. c Kirchhoff JH, Netherton MR, Hills ID, Fu GC. *J. Am. Chem. Soc* 2002;124:13662–13663. [PubMed: 12431081]
7. For mechanistic studies, see: ^a References ² and ⁶. Hills ID, Netherton MR, Fu GC. *Angew. Chem., Int. Ed* 2003;42:5749–5752.
8. a Keaton KA, Phillips AJ. *Org. Lett* 2007;9:2717–2719. [PubMed: 17559220] b Griggs ND, Phillips AJ. *Org. Lett* 2008;10:4955–4957. [PubMed: 18844364]

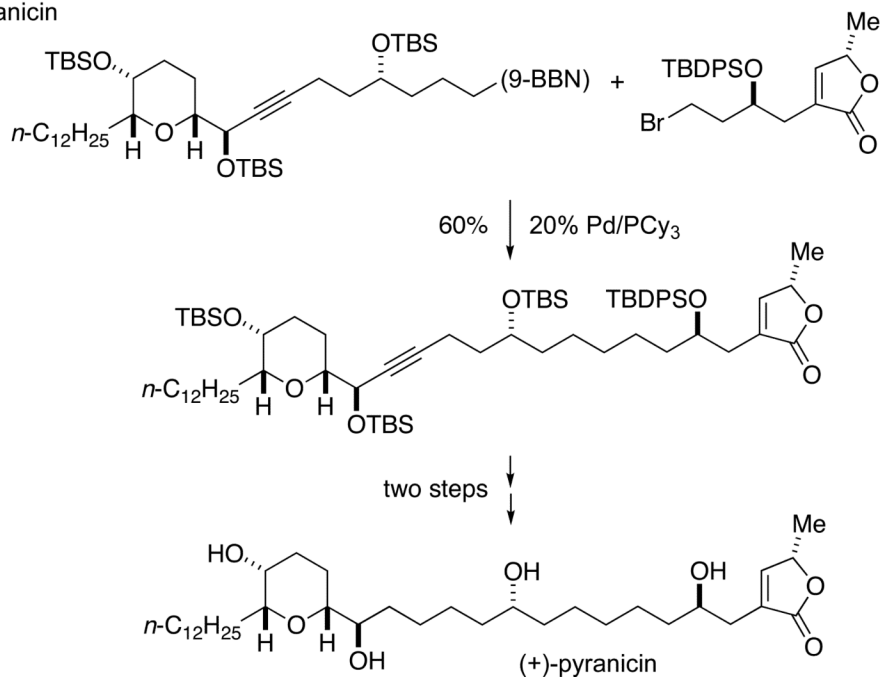
**Scheme 1.**

A Generalized Mechanism for Palladium-Catalyzed Cross-Coupling of an Alkyl Electrophile.

(+)-Spirolaxine methyl ether



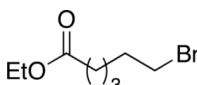
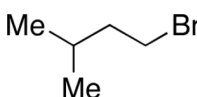
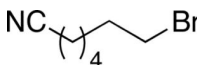
(+)-Pyranicin



Scheme 2.

Applications in Total Synthesis of Pd/PCy₃-Catalyzed Alkyl-Alkyl Suzuki Reactions: Fragment Couplings.

Table 1Pd/PCy₃-Catalyzed Suzuki Cross-Couplings of Unactivated Alkyl Bromides at Room Temperature.

$\text{R-(9-BBN)} \quad \text{R}_{\text{alkyl}}-\text{Br} \xrightarrow[\text{THF, rt}]{\begin{matrix} 4.0\% \text{ Pd(OAc)}_2 \\ 8.0\% \text{ PCy}_3 \\ 1.2 \text{ equiv K}_3\text{PO}_4 \cdot \text{H}_2\text{O} \end{matrix}} \text{R-R}_{\text{alkyl}}$		
entry	R-(9-BBN)	R _{alkyl} -Br yield (%)
1		<i>n</i> -Dodec-Br 78
2		<i>n</i> -Dodec-Br 85
3		 58
4		 72
5		<i>n</i> -Hex-Br 80
6		 81
7		<i>n</i> -Dodec-Br 66