

MIT Open Access Articles

Protecting solid-state spins from a strongly coupled environment

The MIT Faculty has made this article openly available. **Please share** how this access benefits you. Your story matters.

Citation: Chen, Mo et al. "Protecting solid-state spins from a strongly coupled environment." New Journal of Physics 20 (2018): 063011-1 to 063011-20 © 2018 The Author(s)

As Published: 10.1088/1367-2630/AAC542

Publisher: IOP Publishing

Persistent URL: <https://hdl.handle.net/1721.1/124223>

Version: Final published version: final published article, as it appeared in a journal, conference proceedings, or other formally published context

Terms of use: Creative Commons Attribution 3.0 unported license



PAPER • OPEN ACCESS

Protecting solid-state spins from a strongly coupled environment

To cite this article: Mo Chen *et al* 2018 *New J. Phys.* **20** 063011

View the [article online](#) for updates and enhancements.

Related content

- [A single-atom quantum memory in silicon](#)
Solomon Freer, Stephanie Simmons, Arne Laucht *et al.*
- [Quantum many-body theory for electron spin decoherence in nanoscale nuclear spin baths](#)
Wen Yang, Wen-Long Ma and Ren-Bao Liu
- [Topical review: spins and mechanics in diamond](#)
Donghun Lee, Kenneth W Lee, Jeffrey V Cady *et al.*



PAPER

Protecting solid-state spins from a strongly coupled environment

Mo Chen (陈墨)^{1,2} , Won Kyu Calvin Sun^{1,3}, Kasturi Saha^{1,4}, Jean-Christophe Jaskula¹ and Paola Cappellaro^{1,3} ¹ Research Laboratory of Electronics, Massachusetts Institute of Technology, Cambridge, MA 02139, United States of America² Department of Mechanical Engineering, Massachusetts Institute of Technology, Cambridge, MA 02139, United States of America³ Department of Nuclear Science and Engineering, Massachusetts Institute of Technology, Cambridge, MA 02139, United States of America⁴ Department of Electrical Engineering, Indian Institute of Technology Bombay, Mumbai 400 076, IndiaE-mail: pcappell@mit.edu**Keywords:** nitrogen-vacancy (NV) center, quantum control, dynamical decoupling, quantum fluctuatorRECEIVED
5 January 2018REVISED
10 April 2018ACCEPTED FOR PUBLICATION
16 May 2018PUBLISHED
7 June 2018

Original content from this work may be used under the terms of the [Creative Commons Attribution 3.0 licence](#).

Any further distribution of this work must maintain attribution to the author(s) and the title of the work, journal citation and DOI.



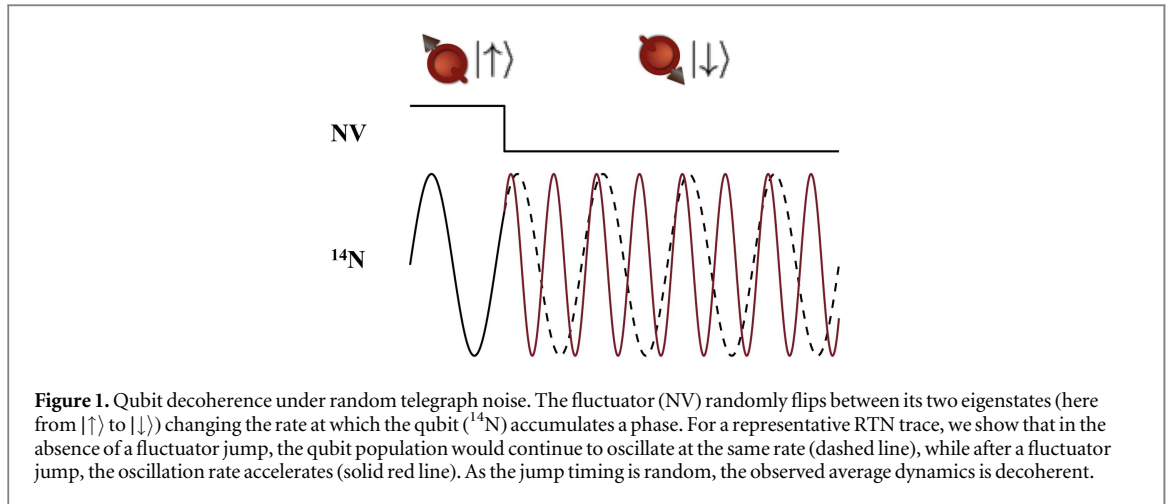
Abstract

Quantum memories are critical for solid-state quantum computing devices and a good quantum memory requires both long storage time and fast read/write operations. A promising system is the nitrogen-vacancy (NV) center in diamond, where the NV electronic spin serves as the computing qubit and a nearby nuclear spin as the memory qubit. Previous works used remote, weakly coupled ^{13}C nuclear spins, trading read/write speed for long storage time. Here we focus instead on the intrinsic strongly coupled ^{14}N nuclear spin. We first quantitatively understand its decoherence mechanism, identifying as its source the electronic spin that acts as a quantum fluctuator. We then propose a scheme to protect the quantum memory from the fluctuating noise by applying dynamical decoupling on the environment itself. We demonstrate a factor of 3 enhancement of the storage time in a proof-of-principle experiment, showing the potential for a quantum memory that combines fast operation with long coherence time.

1. Introduction

Quantum technologies, especially those based on solid-state systems such as superconducting qubits [1], nitrogen-vacancy (NV) centers in diamond [2, 3], and dopant spins in silicon [4], have seen significant progress over the past few decades. Qubits embedded in solid-state systems are advantageous because of their compatibility with existing semiconductor fabrication techniques that can offer avenues for scalability. The drawback, however, is their intrinsic noisy environment due to strong couplings to their solid-state host. The fluctuating environment renders qubits fragile, leaving demonstrations of even small scale quantum computing devices (20–50 qubits) challenging [5].

While further improvements can come from more carefully engineering the qubit systems to remove undesired noise sources and reduce the number of decoherence channels, achieving fault tolerance will still require some form of quantum error correction (QEC). Recent developments include both theoretical proposals for more powerful QEC protocols [6] and experimental attempts at correcting or detecting quantum errors [7–10]. Despite these advances, we have rarely seen experiments yielding better error rate of the error-corrected qubit than the best single qubit in the same system [11]. This is because the recovery operation needed for QEC has so far introduced more error than it corrected. A simpler QEC strategy, avoiding measurement and recovery operations, is to decouple qubits from the environment using dynamical decoupling (DD). This technique, going back to NMR's spin echo [12], enjoys great success thanks to its ease of implementation. In addition, it is compatible with many quantum information processing protocols [13–15] and can be concatenated with active QEC [16–18]. Still, DD has traditionally been applied to refocus slow-varying, weakly coupled environments that can often be modeled as classical bath [19], while its usefulness to decouple from strongly interacting quantum environments is less clear [20].



Here, we explore the effectiveness of DD to increase the coherence time of a spin qubit in the presence of a strongly interacting quantum fluctuator. We first introduce and test a quantitative model of the decoherence process of a qubit (the ^{14}N nuclear spin of a NV center) subject to random telegraph noise (RTN) arising from the fluctuation of either a spin-1/2 or spin-1. Then, based on the model, we find the requirement on the DD control sequence that achieves qubit protection from the RTN. It turns out that, due to the slow control on nuclear spin compared to the hyperfine interaction A , any DD sequence applied to the nuclear spin would not meet the requirement and still yield the same coherence time, T_2^{*n} . However, we find that by modulating the noise source itself we can efficiently refocus its effects: control on the NV electronic spin is fast enough to satisfy the DD requirement, and can extend the qubit coherence time beyond the limit imposed by the fluctuator noise. Finally, we realize a proof-of-principle demonstration of these ideas, by protecting the ^{14}N nuclear spin from RTN of a short-lived effective electronic spin-1/2.

2. Fluctuator model and experiment

RTN, often responsible for $1/f$ noise, is ubiquitous in solid-state nanodevices [21] and is often the main source of decoherence for quantum dots [22] and most notably for superconducting qubits [22–24]. Here we focus on another exemplary system, nuclear spin qubits in the presence of a fluctuating electronic spin. Specifically, we consider a quantum register consisting of the electronic spin-1 of NV (in the following, we will refer to this simply as NV), its native ^{14}N nuclear spin-1, and possibly a few close-by ^{13}C nuclear spins. With this system, researchers have demonstrated quantum information storage [25, 26], QEC [7–9], quantum feedback control [27] and high-sensitivity magnetometry [28, 29], taking advantage of the long dephasing time T_2^{*n} of the nuclear spin, which is usually one to two orders of magnitude longer than that of the NV. Long though it is, T_2^{*n} is limited by the NV relaxation time T_1^e (\sim few ms) [25, 29, 30]. Random NV flips due to T_1^e process result in a 3-level RTN; the nuclear spin picks up a random phase from the RTN and decoheres. As explained below, when the hyperfine interaction strength is larger than the T_1^e flip rate, T_2^{*n} is strictly limited by T_1^e . To extend T_2^{*n} beyond this limit, previous efforts have focused on weakly coupled nuclear spins, employing motional narrowing [25, 31], or decoherence-free subspace [32, 33]. On the other hand, strongly coupled nuclear spins are favorable because they provide fast [30, 34, 35], and direct control. Here, we look into the regime of strongly coupled nuclear spins, where previous methods do not work well. In particular, we work with the native ^{14}N nuclear spin, because it is ubiquitous and has proven useful in the NV- ^{14}N quantum register [26–29, 36]. For this system, the previous approaches do not work well, nor does implementing a simple spin echo [30]. After gaining a deeper insight into the fluctuator model, we will show how to overcome this challenge.

2.1. Spin-fluctuator modeled as a random walker

We consider a system of two spins interacting via an hyperfine coupling A that we describe semi-classically using a spin-fluctuator model [37].

We model the intrinsic ^{14}N nuclear spin I of the NV center as a random walker, whose phase evolves subject to the state of its neighboring electronic spin S that acts as a strongly coupled fluctuator and generates RTN (figure 1). In such analogy, the velocity v of the random walker is linked to the phase accumulation rate of the qubit, and is set by the hyperfine interaction, $v = m_S A$. The fluctuator flips at a rate γ between any two m_S states due to spin-lattice relaxation, inducing a change in the value of the hyperfine coupling, $m_S A$, thus at each such

event the walker's velocity v also changes. In between fluctuator jumps, the walker covers a distance φ , representing the accumulated phase between qubit states.

For a 2-level fluctuator (2LF), the random walker has only two possible directions of motion, left or right. The probability $\hat{p}_l(\hat{p}_r)$ of reaching a position φ from the right(left)—that is, from $\phi + (-)vdt$ —is therefore the sum of the probabilities of keeping going to the left(right) and of turning left(right) with the 'flipping' probability γ . The random walker's motion can then be described by a system of differential equations [37]:

$$\begin{cases} \partial_t \hat{p}_l(\varphi, t) = -\gamma[\hat{p}_l(\varphi, t) - \hat{p}_r(\varphi, t)] + v\partial_\varphi \hat{p}_l(\varphi, t) \\ \partial_t \hat{p}_r = -\gamma(\hat{p}_r - \hat{p}_l) - v\partial_\varphi \hat{p}_r. \end{cases} \quad (1)$$

The spin coherence is given by the average accumulated phase, $\langle e^{i\varphi}(t) \rangle = \int \hat{P}(\varphi, t) e^{i\varphi} d\varphi$, where

$\hat{P}(\varphi, t) = \hat{p}_l + \hat{p}_r$ is the total probability of reaching φ at time t . Note that this is the Fourier transform of \hat{P} , $P(k, t)$, evaluated at $k = -1$. We can thus more compactly write the relevant equations of motion as $\partial_t \vec{P}(k, t) = M_k \vec{P}(k, t)$, that is

$$\frac{\partial}{\partial t} \begin{pmatrix} P \\ p \end{pmatrix} = \begin{pmatrix} 0 & -ikv \\ -ikv & -2\gamma \end{pmatrix} \begin{pmatrix} P \\ p \end{pmatrix}, \quad (2)$$

where $p(k, t) = p_r(k, t) - p_l(k, t)$.

We can similarly describe the spin dynamics in the presence of a three-level fluctuator (3LF), where one of the levels corresponds to a 'rest' state $v = 0$ (no phase accumulation), with corresponding probability p_0 :

$$\frac{\partial}{\partial t} \begin{pmatrix} P \\ p^+ \\ p \end{pmatrix} = \begin{pmatrix} 0 & 0 & -ikv \\ 2\gamma & -3\gamma & -ikv \\ 0 & -ikv & -3\gamma \end{pmatrix} \begin{pmatrix} P \\ p^+ \\ p \end{pmatrix}, \quad (3)$$

where $p^+ = p_l + p_r$ and here $P = p_l + p_r + p_0$. The spin decay is then given by $\langle e^{i\varphi}(t) \rangle = e^{M_{-1}t} P(-1, 0)$ and is characterized by a typical timescale T_2^{*n} . Note that since we consider the fluctuator to be either a spin-1/2 or a spin-1, we have $v = A/2(A)$ and $\gamma = 1/2 T_1^e(1/3 T_1^e)$ for the 2LF(3LF).

In the strong fluctuator regime that we focus on, intuitively a single fluctuator jump is enough to totally decohere the nuclear spin. Then, provided $v/\gamma \gg 1$, the spin decay rates do not depend anymore on v but only on the jump rate. Indeed, we find $T_2^{*n} = 2T_1^e(1.5T_1^e)$ for the 2LF(3LF) (see appendix B.5). This strict limit on T_2^{*n} for the strong fluctuator is in sharp contrast to the weak fluctuator case, where T_2^{*n} increases as the hyperfine interaction strength decreases (see appendix B.4).

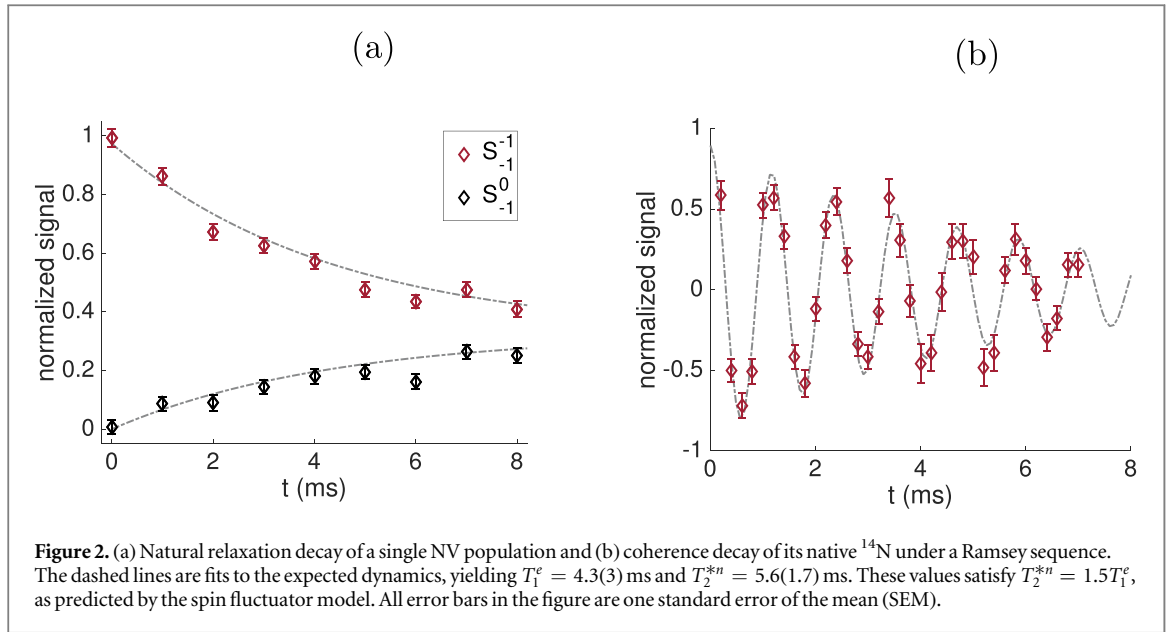
2.2. Experimental results

To experimentally test the spin-fluctuator model, we measure and compare T_1^e of the NV center electronic spin and T_2^{*n} of its native ^{14}N nuclear spin. All experiments are performed using a home-built confocal microscope, with single NV centers in an electronic grade diamond sample (Element 6, ^{14}N concentration $[^{14}\text{N}] < 5$ ppb, natural abundance of ^{13}C). We work at a magnetic field of 424G, close to the excited state level anti-crossing, to polarize the ^{14}N nuclear spin [38]. A 1.5mW laser of 2 μs duration polarizes the hybrid NV- ^{14}N system into $|m_S = 0, m_I = +1\rangle$ with high fidelity. Microwave (MW) and radiofrequency (RF) pulses are delivered through a 25 μm wide copper wire to have precise control of the NV and ^{14}N spin states.

For T_1^e measurement, a laser pulse first initializes the system into $|0, +1\rangle$. Then we apply a strong MW pulse ($t_\pi = 44$ ns) to prepare it to the desired state $|-1, +1\rangle$. The NV is free to fluctuate due to T_1^e process before we measure the remaining population in $|-1, +1\rangle$ obtaining the signal S_{-1}^{-1} where the sub(super)script refers to the initial (final) electronic spin state. We also measure the population in the state $|0, +1\rangle$ obtaining the signal S_{-1}^0 . T_1^e is extracted to be 4.3 ± 0.3 ms by fitting to the difference of the two measurements $S_{-1}^{-1} - S_{-1}^0$ (here and throughout the paper, uncertainty in all fitted values are 95% confidence interval).

For T_2^{*n} measurement, we implement a nuclear Ramsey sequence in the electronic $m_S = -1$ manifold, where the larger nuclear spin energy splitting (due to the hyperfine coupling) allows faster driving. The system is first prepared to $|-1, +1\rangle$, as described above, before being coherently driven to a nuclear superposition state $(|-1, +1\rangle + |-1, 0\rangle)/\sqrt{2}$ using on-resonant RF field. After a free evolution period, we convert nuclear spin coherence to populations with a second RF $\pi/2$ pulse, $\alpha|-1, +1\rangle + \beta|-1, 0\rangle$. Finally, the nuclear spin is read out by mapping its state to the NV electronic spin, using a selective MW pulse ($t_\pi = 1.1$ μs). This pulse creates the entangled state $\alpha|0, +1\rangle + \beta|-1, 0\rangle$ between the NV and ^{14}N , allowing optical readout of the nuclear spin state population $|\alpha|^2, |\beta|^2$ with high SNR.

Isolating the bare contribution of the nuclear spin dephasing in the fluorescence signal decay is nonetheless not straightforward as the consequences of NV random flips are three-fold. First, they induce the nuclear spin dephasing that we aim at measuring. Second, they modify the NV state, leading the second RF $\pi/2$ pulse to be off-resonance and preventing the transfer of the nuclear coherence into population difference. Finally, they also



induce errors in the mapping between nuclear and electronic spin states as the NV state is not fully polarized anymore.

Fortunately, in the strong fluctuator regime, one flip of the fluctuator is enough to decohere our qubit, which allows us to neglect the two last errors. The bare contribution of the nuclear spin dephasing can be isolated by recording the signals obtained from nuclear Ramsey sequence with (1) no phase difference between the two RF $\pi/2$ pulses and (2) a π phase shift. The last two effects that cause imperfect readout of the nuclear spin have an equivalent contribution in both Ramsey sequences, just creating a common error that is suppressed when subtracting the two Ramsey signals (appendix A.1). We can then measure a dephasing time $T_2^{*n} = 5.6 \pm 1.7$ ms as shown in figure 2(b). This measurement is consistent with our prediction from spin-fluctuator model with 3 levels, $T_2^{*n} = 1.5T_1^e$.

3. DD in the strong coupling regime

3.1. Theory

To protect the nuclear spin qubit from RTN generated by the NV, we resort to DD. Usual DD schemes are highly effective in protecting qubits from noise provided the pulses are applied at a higher repetition rate than the typical correlation time of the noise. Unfortunately, because of the Markovian nature of RTN, this condition does not apply here. Instead of being set by the fluctuator rate γ , in order for DD to be effective the π -pulse separation time τ must satisfy

$$A \cdot \tau \lesssim 1. \quad (4)$$

When applying DD following the well-known CPMG sequence [39] with time between pulses τ , the spin coherence after N pulses is given by

$$\langle e^{i\varphi(N\tau)} \rangle = \{[e^{M_{-1}\tau/2} \cdot U_\pi \cdot e^{M_{-1}\tau/2}]^N \vec{P}\}_1, \quad (5)$$

where U_π is the π -pulse operator in the \vec{P} basis. For a 2LF this is $\text{diag}(1, -1)$, while it is $\text{diag}(1, 1, -1)$ for a 3LF. As discussed below, it might be possible, and even more convenient, to apply π -pulses on the fluctuator instead of the qubit. Indeed, the desired effect is to invert the sign of the coupling between the two systems. For a 3LF, this can be achieved by driving the double quantum (DQ) transition $|+1\rangle \leftrightarrow |-1\rangle$. However, for a 3LF there is some freedom on the type of pulses applied. In addition to driving the DQ transition, one can also drive one of the single quantum (SQ) transitions, $|0\rangle \leftrightarrow |\pm 1\rangle$, resulting in

$$U_\pi = \begin{pmatrix} 1 & 0 & 0 \\ 1 & -1/2 & \mp 1/2 \\ 1 & \mp 3/2 & 1/2 \end{pmatrix}.$$

Since the qubit decay under DD is not necessarily purely exponential [appendix B.3], we define an effective coherence time $T_2^n(\tau)$ through:

$$\langle e^{i\varphi}(N\tau = T_2^n(\tau)) \rangle = 1/e. \quad (6)$$

The dependence of T_2^n on the DD interval τ is shown in figure 4(a). As expected, smaller τ 's are, in general, better at decoupling the qubit from RTN and at extending T_2^n . Interestingly, the behavior for the 2LF and 3LF is different. For 2LF, DD leaves the decay approximately exponential (see appendix B.2), with a decay rate

$$1/T_2^n = \gamma - \frac{1}{\tau} \ln \left[\frac{\gamma \sin(W\tau) + \sqrt{\nu^2 - \gamma^2 \cos^2(W\tau)}}{W} \right], \quad (7)$$

where $W = \sqrt{\nu^2 - \gamma^2}$. For a 3LF, however, the coherence decay is not exponential (see appendix B.3). Still, we see that, by using DQ pulses to refocus the fluctuator (or applying pulses directly to the qubit), one could in principle fully decouple the qubit from RTN noise when $\tau \rightarrow 0$, until nuclear–nuclear dipolar interactions become the dominant noise source [25]. With SQ drive, however, one only protects the qubit from RTN half of the time, therefore the decay rate can at most be reduced to half of its value without DD (figure 4(a)).

3.2. Experimental results

We now apply these ideas to protect the nuclear spin from the NV RTN and extend its T_2^n beyond the limit of T_1^e .

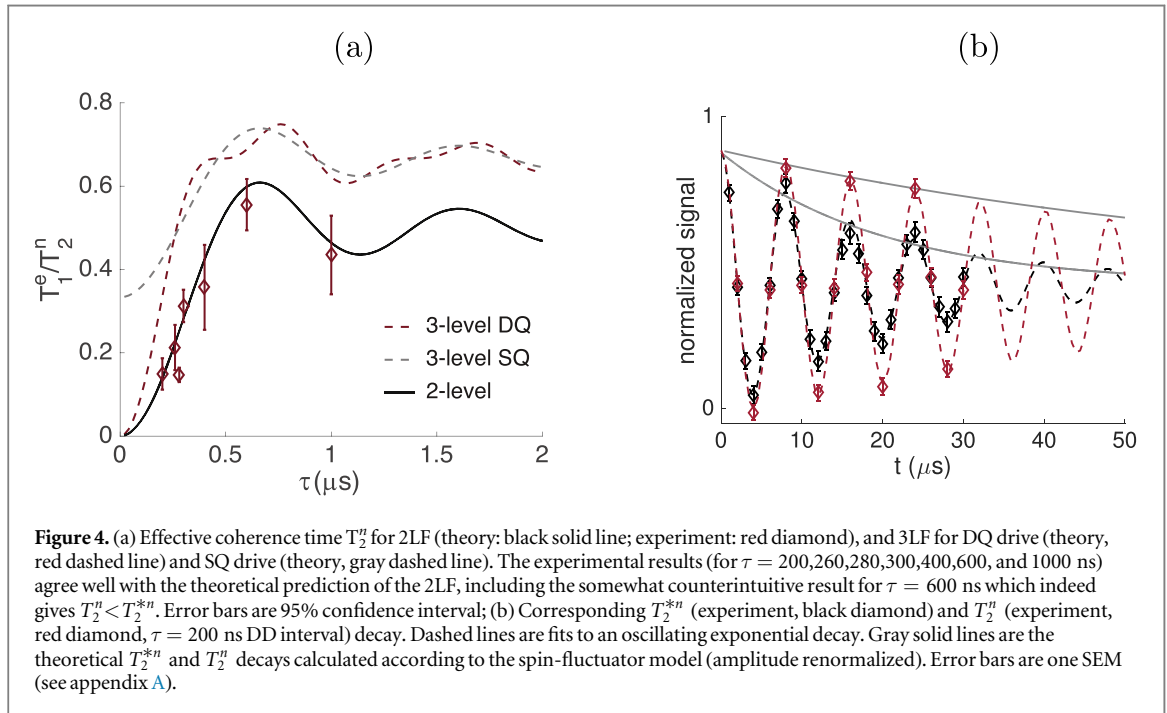
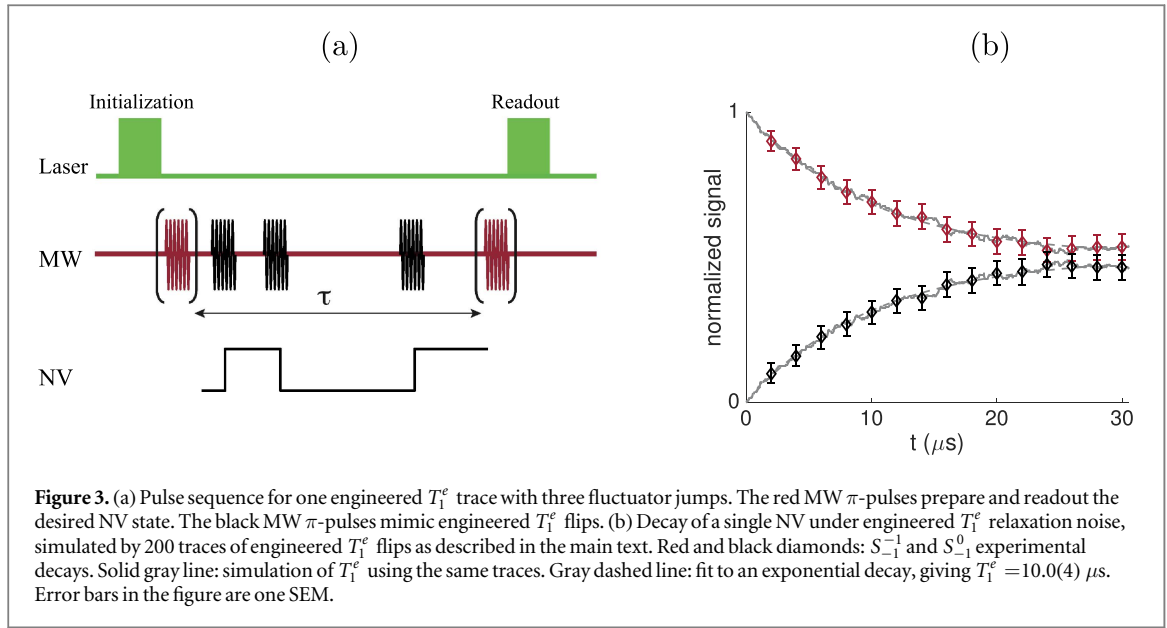
Due to the strong hyperfine coupling $A = 2.16$ MHz between the electronic and nuclear spin of the NV, the condition (4) requires $\tau \lesssim 1 \mu\text{s}$, which is not feasible given the slow control of the nuclear spin qubit (with typical π -pulse times $50 \mu\text{s}$). However, as the hyperfine interaction is symmetric with respect to the state of both spins, applying π -pulses on either the qubit or the fluctuator modulates the hyperfine interaction sign and will lead to an effectively weaker averaged hyperfine coupling and thus a slower rate at which nuclear states acquire a random phase. It is consequently possible to take benefit from the electronic driving strength that are typically a few tens to a few hundreds of MHz [40–42], yielding π -pulses fast enough to meet the requirement of equation (4).

Another challenge in the experiment is due to the nuclear spin readout, which is indirectly obtained by measuring the NV spin. As mentioned in section 2.2, as the NV center state is unknown at the end of the evolution due to T_1^e processes, the nuclear spin mapping from coherence to population states and its readout via the NV electronic spin might fail. This problem is exacerbated when DD is applied, as we expect some qubit coherence to be stored in all NV manifolds. Thus, the differential measurement scheme applied above no longer provides an accurate picture of the nuclear spin coherence decay. In particular, it is no longer possible to fully measure gains in T_2^n beyond T_2^{*n} (see appendix A.1).

To remove this undesired effect and more precisely verify the protection of the nuclear spin afforded by DD, we engineer a short-lived 2LF, decoupling its evolution (and final state) from the state needed for the correct readout of the nuclear spin. The engineered noise also allows shorter experiments, further avoiding slow external experimental drifts that could hide the gains in coherence time. In addition, engineering a 2LF instead of 3LF eliminates the need of dual frequency driving. The artificial 2LF is engineered by applying fast, on-resonant MW pulses to flip the NV electronic spin state between $|0\rangle$ and $|-1\rangle$ (engineered T_1^e flip) at random times following a Poisson distribution. Figure 3(a) displays one of the 200 engineered T_1^e traces that once averaged simulate an exponential T_1^e decay process. We set the flipping constant of the artificial 2LF in order to obtain a relaxation time $T_1^e = 10 \mu\text{s}$. This time scale is much longer than the π -pulse length $t_p = 44$ ns, and is two orders smaller than that of the natural T_1^e , guaranteeing the third level $|+1\rangle$ of the NV center is not involved in the dynamics and we indeed have an effective 2LF.

Figure 3(b) shows measurement of the engineered T_1^e decay, matching very well with the simulation of the applied 200 engineered T_1^e traces. An exponential fit gives a decay time of $10.0 \pm 0.4 \mu\text{s}$, in good agreement with our $10 \mu\text{s}$ design. We then use the same engineered T_1^e traces to perform a nuclear Ramsey experiment and measure the resulting coherence time by fitting data to an oscillating exponential curve, obtaining an engineered $T_2^{*n} = 22 \pm 4 \mu\text{s} = 2 T_1^e$ (figure 4(b)), as expected from the 2LF theory. In order for the nuclear spin state readout to be accurate, if the NV ends up in $|0\rangle$ due to the engineered flips we apply an extra π -pulse immediately before the readout process, which brings it back to $|-1\rangle$.

Finally, in addition to the engineered T_1^e traces, we apply the Knill-dynamical decoupling (KDD) sequence [43] with an interval of $\tau = 200$ ns on the NV to decouple ^{14}N from the RTN. We choose KDD instead of CPMG because it is robust against pulse errors (in the following experiments, we use DD to refer to KDD pulses). We apply ~ 100 π pulses to measure the nuclear spin coherence decay, which according to equation (7), is expected to follow an exponential behavior. In figure 4(b) we compare the experimental (and theoretical) decays with and without DD, clearly showing the improvement achieved by applying a decoupling scheme, proving the successful protection of nuclear spin from its RTN environment. This is confirmed by the measured T_2^n value, extracted from an oscillating exponential fit to be $T_2^n = 67 \pm 17 \mu\text{s}$, (figure 4(b)), clearly exceeding T_2^{*n} , and matching well with theoretical prediction of $71 \mu\text{s}$. We repeat this experiment with different DD intervals τ , to compare the trend in T_2^n with our theory. The results, shown in figure 4(a), are in quantitative agreement with



the predicted behavior, including the somewhat counterintuitive result for $\tau = 600$ ns, where the applied DD *accelerates* decoherence, giving $T_2^n < T_2^{*n}$.

While we demonstrated that DD can be effective in increasing the coherence time affected by a strong random fluctuator only for engineered noise, we remark that our experimental results show that it would be possible to refocus the natural noise as well. Indeed, using a direct readout of the nuclear spin [36, 44] or with a different protocol to map its state onto the electronic spin, it would be possible to avoid seeing direct effects of the NV T_1^e on the measured nuclear spin coherence. We further performed DD experiments to show that it is practically feasible to implement the necessary number of pulses for decoupling (see appendix A.4) without introducing additional noise due to pulse errors.

4. Conclusion

Protecting a qubit strongly coupled to a fluctuating quantum environment is often a challenging task. Here we studied an exemplary system comprising the electronic and ^{14}N nuclear spins associated with the NV center in diamond. While the nuclear spin can act as a long-lived qubit (or memory), the electronic spin, which is

necessary for initialization and readout, is also the main source of noise for the qubit. We theoretically analyzed the decoherence mechanism of the nuclear spin qubit and introduced a simple model in terms of a random fluctuator to describe its decoherence. Measurements on the fluctuator and ^{14}N qubit are consistent with our spin-fluctuator model and show the limit on the qubit coherence. Based on this model, we proposed a method to decouple and protect the nuclear spin from its environment, and demonstrated a factor of 3 increase in coherence time in a proof-of-principle experiment.

Our results pave the way to using strongly coupled nuclear spins, including the ubiquitous native Nitrogen of the NV center, for demanding experiments requiring long quantum memory times, complementing existing techniques applicable only to weakly coupled nuclear spins [25, 32, 33]. In addition, the proposed technique based on DD is compatible with many quantum information processing protocols [13–15], allowing the full functionality of a quantum register, where the electronic spin performs local operations while the quantum memory is protected. This is in contrast to other protocols where the electronic spin is inaccessible during protection of nuclear spins [25, 31, 45]. Proposals concatenating DD with active QEC [16–18] also makes it potentially a first layer of protection before applying QEC, enabling scaling-up with less overhead. Finally, the proposed control technique is also applicable to other solid-state systems, for example, superconducting qubits, where single or ensembles of fluctuators are believed to be the major noise source [21, 37, 46].

Acknowledgments

We thank Pai Peng for helpful discussion. This work was supported in part by the NSF grants EECS1702716 and 1641064, by the ARO MURI W911NF-15-1-0548 and by ONR N00014-14-1-0804.

Appendix A. Experimental methods

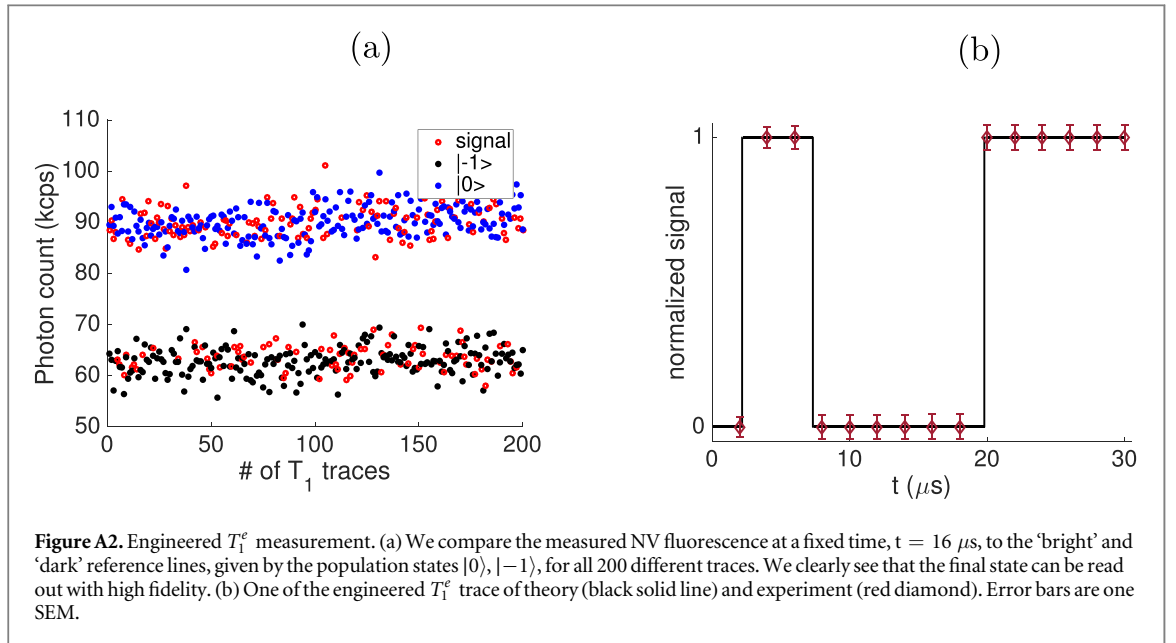
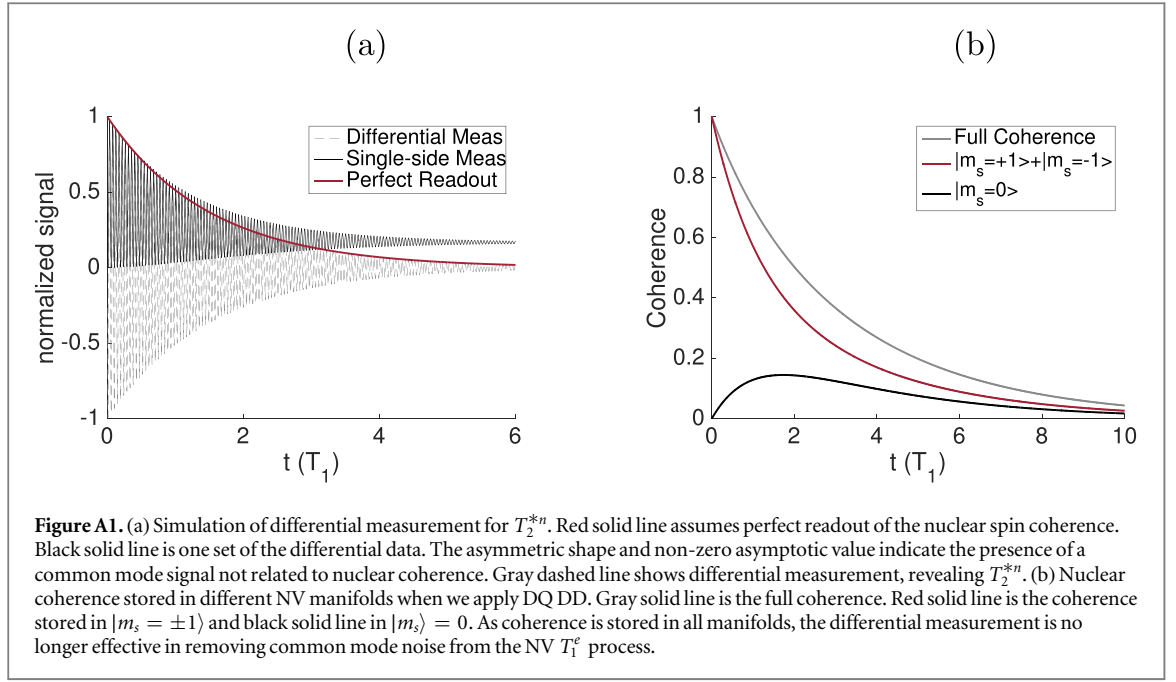
A.1. Differential measurement of nuclear spin coherence

In our experiments we do not have a direct measurement of the nuclear spin qubit, which would reveal its coherence time. A common strategy to overcome this limitation is to initialize the NV and apply a CNOT gate, flipping the NV state conditional on the nuclear spin state. This effectively maps the state information from the nuclear to the electronic spin. In the nuclear Ramsey experiment in section 2.2, we create the entangled state $\alpha|0, +1\rangle + \beta|-1, 0\rangle$ with this protocol. The NV is then optically read out, giving the same probability distribution $|\alpha|^2, |\beta|^2$ as if directly measuring the nuclear spin. However, when we measure the nuclear spin coherence, the NV undergoes T_1^e flips, potentially introducing errors in this readout process. First, if the NV final state is different from the nominal one, the second RF pulse operates in the incorrect NV manifold and is thus off-resonance, failing to transfer the nuclear coherence into state populations. Second, the mapping between nuclear and electronic spin states might fail as the NV state is not fully polarized anymore.

To account for these errors, we perform a differential readout to obtain T_2^{*n} : the first measurement is the regular nuclear Ramsey experiment, measured by applying a CNOT on the NV, subject to possible readout failure; for the second measurement, we add a π phase shift on the second RF $\pi/2$ pulse in the nuclear Ramsey sequence, and then apply the same readout. The difference of the two measurements yields the expected T_2^{*n} decay, as shown in figure A1(a). The intuitive explanation is that since one jump of the strong fluctuator totally decoheres the qubit, any nuclear spin coherence is preserved only when the NV stays in the original state. No coherence is left when the final state is different. Therefore, measurements (including unsuccessful ones) already contain all the information about the nuclear spin coherence. The purpose of the differential readout is to remove the two errors mentioned above, which are not related to the nuclear spin coherence decay. Therefore, one could even choose a different measurement as the second data set, as long as it contains the same common mode error. One such choice is to apply a CNOT gate conditional on the nuclear spin being in the $|m_I = 0\rangle$ state (instead of $|m_I = +1\rangle$). We chose to apply a π phase shift on the nuclear Ramsey because when taking the difference of the two measurements this also doubles the signal amplitude. When the qubit is protected against RTN by the DD control, this differential measurement is no longer effective because some nuclear spin coherence is stored in all NV manifolds (figure A1(b)). We emphasize that this is not a fundamental limit. Single-shot readout, either using on-resonant laser at cryogenic temperature [44] or using intermediate-high magnetic field at room-temperature [36] solves this issue and has been experimentally demonstrated.

A.2. Data analysis for engineered T_1^e

In the engineered T_1^e experiment, we consider $N_T = 200$ predetermined traces. Each trace is repeated 4×10^4 times in order to build enough statistics to determine the final population state of the NV. In figure A2(a), we plot the average signal at $t = 16 \mu\text{s}$ for each one of the 200 T_1^e traces, clearly showing that the final state of each trace can be reliably determined to be either $|0\rangle$ or $|-1\rangle$. As another demonstration, in figure A2(b) we plot out



the #47 engineered T_1^e trace in black solid line, and the experimental result in red diamonds. The error bars in all engineered T_1^e experiments are then the standard deviation resulting from the $200 \times 4 \times 10^4$ acquired data for each time point, divided by $\sqrt{N_T}$, which corresponds to the usual standard error of the mean used for the other experimental results.

A.3. Engineered T_1^e with DD

In order to simulate a T_1^e flip, we apply a π pulse, the same pulse used for DD. As the pulse length (44 ns) is comparable to the smallest time interval between pulses of the DD sequence (200 ns), there is a non-negligible probability that a T_1^e flip overlaps with DD pulses for some of the T_1^e traces. We deal with this possibility in two ways: if the overlap of the T_1^e flip and DD π -pulse is larger than half the pulse duration, we do not apply either pulses; also, we discard all traces that contain an overlap of less than half of the pulse duration. We verify that this strategy does not bias the overall engineered noise by measuring T_1^e with and without DD sequence. The results in figure A3(a) show that the fitted $T_{1, \text{DD}}^e = 10.0 \pm 0.4 \mu\text{s}$ is the same as T_1^e without DD ($10.0 \pm 0.4 \mu\text{s}$) within the error bars. This verifies that our treatment of overlapping π -pulses does not change the underlying physics,



Table 1. Comparing different models for T_2^{*n}/T_1^e .

	MSE	T_1^e (ms)	$\sigma_{T_1^e}$ (ms)	T_2^{*n}/T_1^e
model 1	0.008 3	4.1	0.8	3/2
model 2	0.009 1	3.6	0.8	2
model 3	0.008 6	5.0	1.0	1
model 4	0.008 4	4.3	1.2	1.3(5)

corresponding phase shift to the second $\pi/2$ pulse of the nuclear Ramsey sequence. Although small, the frequency drift is non-negligible compared to the detuning in the nuclear Ramsey experiment (~ 800 Hz). The resulting off-resonance pulses cause the average data to have a reduced contrast at long time, which is interpreted as a shorter T_2^{*n} .

Appendix B. Coherence decay for RTN

B.1. Master equation description of the nuclear coherence

While the random walker model provides an intuitive semiclassical picture of the decay process, one could also solve the coupled fluctuator-qubit dynamics with a fully quantum mechanical framework. In particular, as the T_1^e process of the NV center is purely Markovian, it is valid to describe the combined electron-nuclear spin dynamics using a master equation. We can then write a Lindblad master equation

$$\frac{d\rho}{dt} = \mathcal{L}[\rho] = -i[\mathcal{H}_i, \rho] + \sum_{k=1}^M (L_k \rho(t) L_k^\dagger - \frac{1}{2} L_k^\dagger L_k \rho(t) - \frac{1}{2} \rho(t) L_k^\dagger L_k), \quad (8)$$

where the jump operators L_k describe the T_1^e flips of NV, and are therefore $L_k = \Gamma |m_s\rangle \langle m_s'|$, where $m_s, m_s' = \{-1, 0, +1\}$. $\Gamma = 1/\sqrt{2T_1^e}$ ($1/\sqrt{3T_1^e}$) for 2LF (3LF). We note that we do not need to explicitly write jump operators for the nuclear spin, as its decoherence is mediated by the Hamiltonian $\mathcal{H}_2 = \omega_e S_z + \omega_n I_z + S \cdot \mathcal{A} \cdot I$ ($\mathcal{H}_3 = DS_z^2 + \omega_e S_z + \omega_n I_z + S \cdot \mathcal{A} \cdot I$) for the electron-nuclear spin register for an electronic spin-1/2 (spin-1). The evolved density operator can be simply found by vectorizing this equation to obtain $\rho(t) = e^{\mathcal{L}t} \rho(0)$. We find that the numerical results from the spin-fluctuator model and the master equation match, indicating the validity of using the semiclassical spin-fluctuator model to describe a fully quantum process. We note that the quantum mechanical treatment could handle more general cases, such as the initial NV state being a superposition state [48].

B.2. Analytical results for the coherence time due to a 2LF

In the 2LF case, we can obtain an intuitive picture of the dynamics under DD by diagonalizing the block $[e^{M_{-1}\tau/2} \cdot U_\pi \cdot e^{M_{-1}\tau/2}] = V^{-1} \Lambda_{dd} V$. The diagonal elements of Λ_{dd} are real:

$$\lambda^\pm = \frac{e^{-\gamma\tau}}{W} [\gamma \sin(W\tau) \pm \sqrt{v^2 - \gamma^2 \cos^2(W\tau)}], \quad (9)$$

with $W = \sqrt{v^2 - \gamma^2}$. They satisfy $\lambda^+ \geq 0 \geq \lambda^-$, with the equal sign only for $v = \gamma$. As we do not expect a net growth of coherence, the negative eigenvalue λ^- is not expected to contribute. As we will see soon, its coefficient is almost 0. For an initial state $\vec{P} = [1; p]$, $p \in [-1, 1]$, we can express the coherence explicitly:

$$\begin{aligned} \langle e^{i\varphi}(N\tau) \rangle &= \{V \Lambda_{dd}^n V^{-1} \vec{P}\}_1 \\ &= pc_1 \lambda_+^n - pc_2 \lambda_-^n + c_3 \lambda_+^n + c_4 \lambda_-^n \end{aligned} \quad (10)$$

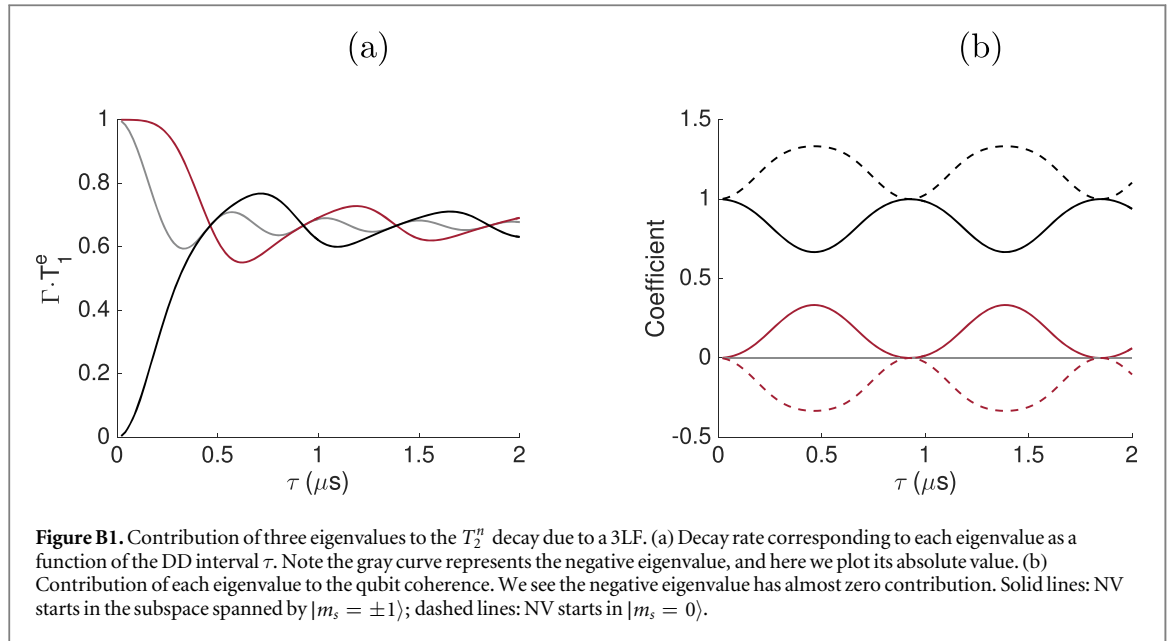
with c_n as follows

$$\begin{aligned} c_1 &= c_2 = i\nu\gamma \sin^2(W\tau/2)B, \\ c_3 &= \frac{1}{2} + \frac{B}{2} [v^2 - \gamma^2 \cos(W\tau)], \\ c_4 &= \frac{1}{2} - \frac{B}{2} [v^2 - \gamma^2 \cos(W\tau)], \end{aligned} \quad (11)$$

where $B = 1/[W\sqrt{v^2 - \gamma^2 \cos^2(W\tau)}]$. In the strong fluctuator regime, $v \gg \gamma$, we have $c_1, c_2 \sim \gamma/v \approx 0$, $c_3 \approx 1, c_4 \approx 0$, yielding an exponential decay $\langle e^{i\varphi}(N\tau) \rangle \approx \lambda_+^n$. Note that equations (9)–(11) are valid even in the weak fluctuator regime.

B.3. Analytical results for the coherence time due to a 3LF

The 3-level fluctuator case is more complicated, and we cannot derive an elegant analytical form. When we apply the DQ drive, the coherence approximately follows a simple form



$$\langle e^{i\varphi}(n\tau) \rangle \approx c_+ \lambda_+^n + c_0 \lambda_0^n + c_- \lambda_-^n, \quad (12)$$

where $\{\lambda_+, \lambda_0, \lambda_-\}$ are the eigenvalues of $e^{M_{-1}\tau/2} \cdot U_\pi \cdot e^{M_{-1}\tau/2}$. Instead of writing down their cumbersome expressions, to obtain some intuition in figure B1 we plot how the eigenvalues and their corresponding coefficients change as a function of τ . Similar to the 2LF case, there is one eigenvalue, λ_0 , that is negative but has a vanishing contribution to the dynamics. The coherence behavior also depends on the initial state (which sets c_k). Assuming $T_1^e = 4$ ms and starting from the subspace spanned by $|m_s = \pm 1\rangle$, we obtain the solid lines in figure B1; the dashed lines represent the case of starting from $|m_s = 0\rangle$. Interestingly, in the latter case, the coefficients will go beyond 1 and below 0, causing better coherence for some τ value than the best decay rate of the three eigenvalues.

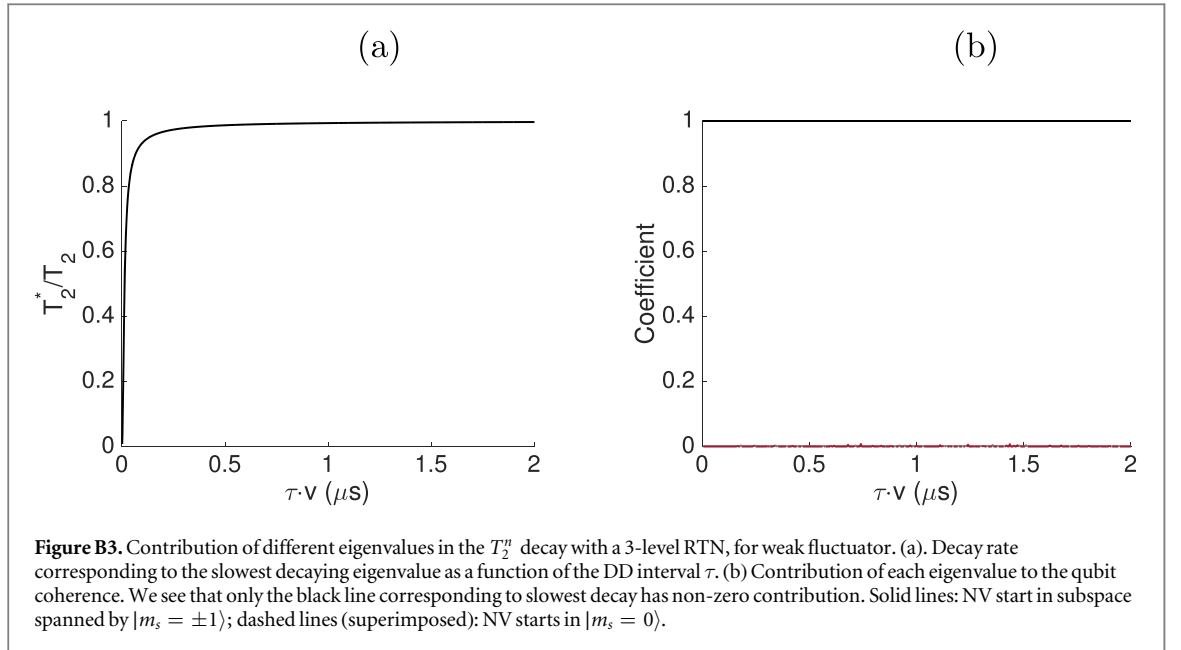
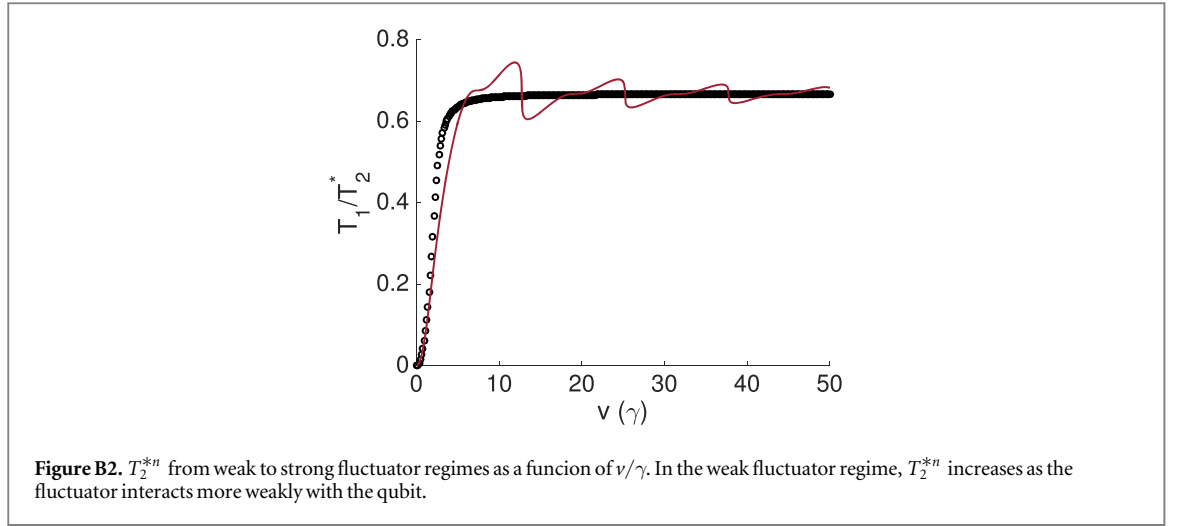
B.4. Weak fluctuator regime for 3-level system

For completeness, we discuss briefly the 3-level weak fluctuator regime, $\nu \ll \gamma$ (results for the 2LF can be found in [37]). When evaluating the decay without DD (to obtain the dephasing time T_2^{*n}) only one of the three eigenvalues of M_{-1} contributes significantly to the decay. Therefore the decoherence has an exponential form, with

$$\frac{1}{T_2^*} = 2\gamma - \frac{3\gamma^2 - \nu^2}{3^{1/3}K} - \frac{K}{3^{2/3}} \\ K = (9\gamma^3 + \sqrt{3}\nu\sqrt{\nu^4 - 9\nu^2\gamma^2 + 27\gamma^4})^{1/3}. \quad (13)$$

The relationship between T_2^{*n} and ν is shown in figure B2, covering the full range from weak fluctuator to strong fluctuator. The black circles are the approximated result from the expression in equation (13), which ignores small contributions from the other two eigenvalues. We note that this approximation captures the average behavior for any ν , even if the exact result (red curve obtained from numerical calculations) shows additional features. Unlike in the strong fluctuator regime, where $T_2^{*n} = 1.5 T_1^e$ is independent of ν , T_2^{*n} for a weaker fluctuator is longer in the regime where $\nu < \gamma$ and increases with γ/ν . We also see that both in the weak and strong fluctuator regimes, an exponential decay is a good approximation, but the behavior is more complicated in the intermediate regime.

When we apply DD to protect the nuclear spin qubit in the weak fluctuator regime, we find that only one eigenvalue mainly contributes to the decay, while we had two eigenvalues contributing in the strong coupling regime. The decoherence process is thus exponential. Interestingly, the main contribution comes from the slowest decay term. In figure B3, we show example of the decay component (we did not plot the other two fast decaying components because they are many orders larger) and their contributions to the total decay under DQ drive, similar to figure B1. Here we take $T_1^e = 10 \mu\text{s}$, $\nu = 0.01\gamma$. A different result due to initial state as in strong fluctuator regime is not seen here (solid lines overlap with dashed lines). The oscillatory behavior seen in figures 4(a) and 8(a) is also missing for the weak fluctuator.



B.5. T_2^{*n} in the strong fluctuator regime

In the strong fluctuator regime, T_2^{*n} becomes independent of v (the fluctuator/qubit coupling). This had been observed in [37] for the TLF. For the 3LF, we can find a similar result by taking the limit of $v \gg \gamma$ in equation (13),

$$\lim_{v \gg \gamma} \frac{1}{T_2^*} = 2\gamma = \frac{2}{3T_1^e}$$

$$T_2^{*n} = \frac{3}{2}T_1^e \quad (3\text{LF}). \quad (14)$$

Similarly, for 2LF, the two eigenvalues of M_{-1} are $\gamma \pm \sqrt{\gamma^2 - v^2}$. In the strong fluctuator regime, the only real contribution to decay is γ ,

$$T_2^{*n} = \frac{1}{\gamma} = 2T_1^e \quad (2\text{LF}). \quad (15)$$

ORCID iDs

Mo Chen (陈墨)  <https://orcid.org/0000-0002-2394-2442>

Paola Cappellaro  <https://orcid.org/0000-0003-3207-594X>

References

- [1] Devoret M H and Schoelkopf R J 2013 Superconducting circuits for quantum information: an outlook *Science* **339** 1169–74
- [2] Doherty M W, Manson N B, Delaney P, Jelezko F, Wrachtrup J and Hollenberg L C L 2013 The nitrogen-vacancy colour centre in diamond *Phys. Rep.* **528** 1–45
- [3] Degen C L, Reinhard F and Cappellaro P 2017 Quantum sensing *Rev. Mod. Phys.* **89** 035002
- [4] Zwanenburg F A, Dzurak A S, Morello A, Simmons M Y, Hollenberg L C L, Klimeck G, Coppersmith S N and Eriksson M A 2013 Silicon quantum electronics *Rev. Mod. Phys.* **85** 961–1019
- [5] Bernien H *et al* 2017 Probing many-body dynamics on a 51-atom quantum simulator *Nature* **551** 579–84
- [6] Terhal B M 2015 Quantum error correction for quantum memories *Rev. Mod. Phys.* **87** 307–46
- [7] Walther G *et al* 2014 Quantum error correction in a solid-state hybrid spin register *Nature* **506** 204–7
- [8] Taminiau H T, Cramer J, van der Sar T, Dobrovitski V V and Hanson R 2014 Universal control and error correction in multi-qubit spin registers in diamond *Nat. Nanotechnol.* **9** 171–6
- [9] Cramer J, Kalb N, Rol M A, Hensen B, Blok M S, Markham M, Twitchen D J, Hanson R and Taminiau T H 2016 Repeated quantum error correction on a continuously encoded qubit by real-time feedback *Nat. Commun.* **7** 11526
- [10] Linke N M, Gutierrez M, Landsman K A, Figgatt C, Debnath S, Brown K R and Monroe C 2017 Fault-tolerant quantum error detection *Sci. Adv.* **3** 1701074
- [11] Ofek N *et al* 2016 Extending the lifetime of a quantum bit with error correction in superconducting circuits *Nature* **536** 441–5
- [12] Hahn E L 1950 Spin echoes *Phys. Rev.* **80** 580–94
- [13] Khodjasteh K and Viola L 2009 Dynamically error-corrected gates for universal quantum computation *Phys. Rev. Lett.* **102** 080501
- [14] Cappellaro P, Jiang L, Hodges J S and Lukin M D 2009 Coherence and control of quantum registers based on electronic spin in a nuclear spin bath *Phys. Rev. Lett.* **102** 210502
- [15] Zhang J, Souza A M, Brandao F D and Suter D 2014 Protected quantum computing, Interleaving gate operations with dynamical decoupling sequences *Phys. Rev. Lett.* **112** 050502
- [16] Paz-Silva G A and Lidar D A 2013 Optimally combining dynamical decoupling and quantum error correction *Sci. Rep.* **3** 1530
- [17] Byrd M S and Lidar D A 2002 Comprehensive encoding and decoupling solution to problems of decoherence and design in solid-state quantum computing *Phys. Rev. Lett.* **89** 047901
- [18] Boulant N, Pravia M A, Fortunato E M, Havel T F and Cory D G 2002 Experimental concatenation of quantum error correction with decoupling *Quantum Inf. Process.* **1** 135–44
- [19] Biercuk M J, Doherty A C and Uys H 2011 Dynamical decoupling sequence construction as a filter-design problem *J. Phys. B: At. Mol. Opt. Phys.* **44** 154002
- [20] Ban M, Kitajima S and Shibata F 2009 Dynamical suppression of dephasing for Markov processes *Phys. Lett. A* **373** 3614–8
- [21] Paladino E, Galperin Y M, Falci G and Altshuler B L 2014 $1/f$ noise: implications for solid-state quantum information *Rev. Mod. Phys.* **86** 361–418
- [22] Bermeister A, Keith D and Culcer D 2014 Charge noise, spin–orbit coupling, and dephasing of single-spin qubits *Appl. Phys. Lett.* **105** 192102
- [23] Burnett J *et al* 2014 Evidence for interacting two-level systems from the $1/f$ noise of a superconducting resonator *Nat. Commun.* **5** 4119
- [24] de Graaf S E, Adamyan A A, Lindström T, Erts D, Kubatkin S E, Ya Tzalenchuk A and Danilov A V 2017 Direct identification of dilute surface spins on Al_2O_3 : origin of flux noise in quantum circuits *Phys. Rev. Lett.* **118** 057703
- [25] Maurer P C *et al* 2012 Room-temperature quantum bit memory exceeding one second *Science* **336** 1283–6
- [26] Dolde F *et al* 2013 Room-temperature entanglement between single defect spins in diamond *Nat. Phys.* **9** 139–43
- [27] Hirose M and Cappellaro P 2016 Coherent feedback control of a single qubit in diamond *Nature* **532** 77–80
- [28] Aslam N *et al* 2017 Nanoscale nuclear magnetic resonance with chemical resolution *Science* **357** 67–71
- [29] Zaiser S, Rendler T, Jakobi I, Wolf T, Lee S-Y, Wagner S, Bergholm V, Schulte-Herbruggen T, Neumann P and Wrachtrup J 2016 Enhancing quantum sensing sensitivity by a quantum memory *Nat. Commun.* **7** 12279
- [30] Shim J H, Niemeyer I, Zhang J and Suter D 2013 Room-temperature high-speed nuclear-spin quantum memory in diamond *Phys. Rev. A* **87** 012301
- [31] Jiang L, Gurudev Dutt M V, Togan E, Childress L, Cappellaro P, Taylor J M and Lukin M D 2008 Coherence of an optically illuminated single nuclear spin qubit *Phys. Rev. Lett.* **100** 073001
- [32] Reiserer A, Kalb N, Blok M S, van Bemmelen K J M, Taminiau T H, Hanson R, Twitchen D J and Markham M 2016 Robust quantum-network memory using decoherence-protected subspaces of nuclear spins *Phys. Rev. X* **6** 021040
- [33] Wang F *et al* 2017 Room-temperature storage of quantum entanglement using decoherence-free subspace in a solid-state spin system *Phys. Rev. B* **96** 134314
- [34] Chen M, Hirose M and Cappellaro P 2015 Measurement of transverse hyperfine interaction by forbidden transitions *Phys. Rev. B* **92** 020101
- [35] Sangtawesin S and Petta J R 2016 *New J. Phys.* **18** 083016
- [36] Neumann P, Beck J, Steiner M, Remp P, Fedder H, Hemmer P R, Wrachtrup J and Jelezko F 2010 Single-shot readout of a single nuclear spin *Science* **599** 542–4
- [37] Bergli J and Faoro L 2007 Exact solution for the dynamical decoupling of a qubit with telegraph noise *Phys. Rev. B* **75** 054515
- [38] Jacques V, Neumann P, Beck J, Markham M, Twitchen D, Meijer J, Kaiser F, Balasubramanian G, Jelezko F and Wrachtrup J 2009 Dynamic polarization of single nuclear spins by optical pumping of nitrogen-vacancy color centers in diamond at room temperature *Phys. Rev. Lett.* **102** 057403
- [39] Meiboom S and Gill D 1958 Modified spin-echo method for measuring nuclear relaxation times *Rev. Sci. Instrum.* **29** 688–91
- [40] Fuchs G D, Dobrovitski V V, Toyli D M, Heremans F J and Awschalom D D 2009 Gigahertz dynamics of a strongly driven single quantum spin *Science* **326** 1520–2
- [41] de Lange G, Wang Z H, Riste D, Dobrovitski V V and Hanson R 2010 Universal dynamical decoupling of a single solid-state spin from a spin bath *Science* **330** 60–3
- [42] Scheuer J *et al* 2014 Precise qubit control beyond the rotating wave approximation *New J. Phys.* **16** 093022
- [43] Souza A M, Álvarez G A and Suter D 2011 Robust dynamical decoupling for quantum computing and quantum memory *Phys. Rev. Lett.* **106** 240501
- [44] Robledo L, Childress L, Bernien H, Hensen B, Alkemade P F A and Hanson R 2011 High-fidelity projective read-out of a solid-state spin quantum register *Nature* **477** 574–8
- [45] Cohen I, Uden T, Jelezko F and Retzker A 2017 Protecting a nuclear spin from a noisy electron spin in diamond arXiv:1703.01596

- [46] Simmonds R W, Lang K M, Hite D A, Nam S, Pappas D P and Martinis M J 2004 Decoherence in josephson phase qubits from junction resonators *Phys. Rev. Lett.* **93** 077003
- [47] Gullion T, Baker D B and Conradi M S 1990 New, compensated carr-purcell sequences *J. Magn. Reson.* **89** 479–84
- [48] Wold H J, Brox H, Galperin Y M and Bergli J 2012 Decoherence of a qubit due to either a quantum fluctuator, or classical telegraph noise *Phys. Rev. B* **86** 205404