

MIT Open Access Articles

Two-dimensional symmetry-protected topological orders and their protected gapless edge excitations

The MIT Faculty has made this article openly available. **Please share** how this access benefits you. Your story matters.

Citation: Chen, Xie, Zheng-Xin Liu, and Xiao-Gang Wen. "Two-dimensional Symmetry-protected Topological Orders and Their Protected Gapless Edge Excitations." Physical Review B 84.23 (2011): 235141-1-235141-13. ©2011 American Physical Society

As Published: <http://dx.doi.org/10.1103/PhysRevB.84.235141>

Publisher: American Physical Society

Persistent URL: <http://hdl.handle.net/1721.1/72029>

Version: Final published version: final published article, as it appeared in a journal, conference proceedings, or other formally published context

Terms of Use: Article is made available in accordance with the publisher's policy and may be subject to US copyright law. Please refer to the publisher's site for terms of use.





Two-dimensional symmetry-protected topological orders and their protected gapless edge excitations

Xie Chen,¹ Zheng-Xin Liu,^{1,2} and Xiao-Gang Wen^{1,2}

¹*Department of Physics, Massachusetts Institute of Technology, Cambridge, Massachusetts 02139, USA*

²*Institute for Advanced Study, Tsinghua University, Beijing, 100084, P. R. China*

(Received 10 October 2011; published 22 December 2011)

Topological insulators in free fermion systems have been well characterized and classified. However, it is not clear in strongly interacting boson or fermion systems what symmetry-protected topological orders exist. In this paper, we present a model in a two-dimensional (2D) interacting spin system with nontrivial onsite Z_2 symmetry-protected topological order. The order is nontrivial because we can prove that the one-dimensional (1D) system on the boundary must be gapless if the symmetry is not broken, which generalizes the gaplessness of Wess-Zumino-Witten model for Lie symmetry groups to any discrete symmetry groups. The construction of this model is related to a nontrivial 3-cocycle of the Z_2 group and can be generalized to any symmetry group. It potentially leads to a complete classification of symmetry-protected topological orders in interacting boson and fermion systems of any dimension. Specifically, this exactly solvable model has a unique gapped ground state on any closed manifold and gapless excitations on the boundary if Z_2 symmetry is not broken. We prove the latter by developing the tool of a matrix product unitary operator to study the nonlocal symmetry transformation on the boundary and reveal the nontrivial 3-cocycle structure of this transformation. Similar ideas are used to construct a 2D fermionic model with onsite Z_2 symmetry-protected topological order.

DOI: [10.1103/PhysRevB.84.235141](https://doi.org/10.1103/PhysRevB.84.235141)

PACS number(s): 03.65.Vf, 71.27.+a, 12.40.-y

I. INTRODUCTION

Topological phases of matter are gapped quantum systems containing nontrivial orders which are not due to spontaneous symmetry breaking in the ground states. While topologically ordered systems all have exponentially decaying correlation and appear quite simple from a classical point of view, various exotic quantum features have been discovered which reveal the surprisingly rich structure of topologically ordered systems. For example, some systems have a ground-state degeneracy which depends on the topology of the closed manifold the system is on.^{1,2} Some have protected gapless edge excitations if the system has a boundary,^{3,4} some have nontrivial entanglement structure in the ground state,^{5,6} and some have bulk excitations with nontrivial statistics.⁷⁻⁹ How do we obtain a clear picture of topological phases among such a variety of phenomena? First, we find that topological phases can be divided into two general classes according to their level of stability under perturbations.

The first class has “intrinsic” topological order.¹ Systems in this class must go through a phase transition to a trivial phase no matter what kind of local perturbation is added. Or using the local unitary equivalence between ground states we find that this class of systems has ground states which cannot be mapped to a product state under ANY local unitary transformation as defined in Ref. 10. We say that this kind of state has long-range entanglement. Example systems in this class include quantum Hall systems (integer or fractional),^{11,12} $p + ip$ superconductors,^{13,14} string-net models,⁹ Z_2 spin liquids,¹⁵⁻¹⁷ and chiral spin liquids.^{18,19} It has been discovered that systems with “intrinsic” topological order usually have topology-dependent ground-state degeneracy,^{1,2} nontrivial topological entanglement entropy,^{5,6} and fractional statistics of bulk excitation.⁷⁻⁹ In the following discussion we will use the term “topological order” to specifically refer to this class of systems.

The second class has “symmetry-protected” topological order. This kind of system has certain symmetry and its non-degenerate ground state does not break any of the symmetries. If arbitrary perturbations are allowed, systems in this class all belong to the same phase as a trivial state. Its ground state can be mapped to a product state with local unitary transformations and hence are short-range entangled (SRE). However, if only symmetric perturbations are allowed, systems in this class are in different phases from the trivial phase. Therefore, we say that the topological order in this class is symmetry protected. We will call these phases “symmetry-protected topological” (SPT) phases. Example systems in this class include Haldane phase in one-dimensional spin chains²⁰ and topological insulators.²¹⁻²⁶ Systems with SPT order have nondegenerate ground states on closed manifold and usually have nontrivial edge degrees of freedom if the system has a boundary.²¹⁻²⁷

Many efforts have been made to obtain a more complete understanding of topological and symmetry-protected topological orders. In particular, topological and SPT orders have been completely classified in one-dimensional spin systems.^{28,29} It was found that one-dimensional spin systems cannot have nontrivial topological order but different SPT orders exist for systems with certain symmetry. Similarly, a classification of fermion systems (interacting) in one dimension is also possible.³⁰⁻³² The picture changes dramatically in higher dimensions. First of all, nontrivial topological order does exist in two or higher dimensions. A lot has been learned about possible topological orders^{9,10,33-35} although a complete understanding is still missing. In this paper, we are going to focus only on the SPT phases. Most SPT phases in two and higher dimensions have been identified in free fermion systems due to the simplicity and versatility of the formalism. A classification of possible SPT phases in noninteracting fermion systems has been obtained.³⁶⁻³⁸ The major open question about SPT phases is in general which of these phases remain and what new SPT phases are possible when the system is strongly

interacting. In boson systems, even less is known because noninteracting bosons are necessarily topologically trivial.³⁹

In this paper, we present a generic picture for understanding SPT phases in interacting systems through the explicit construction of a simple example. Instead of starting from free fermions, we take a different approach and generalize our understanding of one-dimensional (1D) interacting SPT phases to construct a two-dimensional (2D) spin model with onsite Z_2 symmetry-protected topological order. We call this model the CZX model for reasons that will become clear later. On a closed surface the CZX model looks simple. Its Hamiltonian is composed of commuting projectors. Its symmetric gapped ground state is a product of local loops and hence is short-range entangled. However, the model becomes highly nontrivial if it has a boundary. The boundary must have gapless excitation as long as symmetry is not broken; a signature of nontrivial SPT order. We prove this fact by relating effective symmetry transformation on the boundary with a nontrivial 3-cocycle of the Z_2 group.

The construction of the CZX model signifies the close relationship between SPT phases and nontrivial cocycles of the symmetry group. This idea is not limited to two-dimensional systems. In another paper,⁴⁰ we generalize the formalism and construct nontrivial SPT phases in any d dimension with onsite unitary and anti-unitary symmetries G based on $(d+1)$ -cocycles of G . We expect that this construction gives a complete classification of d -dimensional SPT phases.

The effective theory on the boundary can be seen as a generalization of the Wess-Zumino-Witten (WZW) model.^{41,42} The WZW model describes conformally invariant 1D systems with an internal symmetry of a compact Lie group. The WZW model is obtained by adding a topological term (the WZW term) to the usual dynamical term in the Lagrangian of the nonlinear sigma model and is exactly solvable in semiclassical limit. It explains the physics of 1D gapless systems with a global Lie group symmetry. However, the construction of the model depends crucially on the fact that the symmetry group is continuous and does not apply to, for example, the Z_2 group. Our proof of the gapless nature of the 1D effective theory on the boundary of the CZX model hence generalizes the understanding of the WZW model to discrete groups. Our method based on the nontrivial 3-cocycles applies to both continuous and discrete symmetry groups, although it does not give the conformal field theory of the system directly. Also our proof is nonperturbative, not relying on semiclassical approximations. The connection between the CZX model and the WZW model is not particularly clear in the formulation of this paper, because the WZW model is usually given in the Lagrangian form. In another paper,⁴⁰ we reformulate our models (including the CZX model and those for all other symmetries and in all dimensions) in the Lagrangian language where the connection with the WZW model would become obvious.

The paper is organized as follows: in Sec. II, we review our understanding of the entanglement structure of SPT phases in one dimension. In generalizing such entanglement structure to higher dimension, we first present a naive attempt which fails to produce interesting phases. Identifying the missing element, we construct the CZX model in Sec. III. We give explicitly the symmetry of the system, its Hamiltonian, and its ground

state. In order to show the nontrivial nature of this model, we study its effective boundary theory in Sec. IV. We identify the effective degrees of freedom, effective Z_2 symmetry, and show that, in simple cases, the boundary cannot be in a gapped symmetric phase. In order to prove this conclusion in general, we use the tool of matrix product unitary operators (MPUOs). Introduction to the matrix product unitary operator formalism is given in Appendix D, including its definition and some simple properties. In Sec. V, we show how to represent the effective symmetry on the boundary of the CZX model using MPUO. We find that the transformation rule between the MPUOs is related to a nontrivial class of 3-cocycles in the third cohomology group $\mathcal{H}^3(Z_2, U(1))$ of Z_2 .⁴³ Using this relationship, we prove that the boundary cannot have a gapped symmetric ground state. This result applies in general to any MPUO related to a nontrivial 3-cocycle in $\mathcal{H}^3(G, U(1))$. Hence we conclude that the CZX model is in a nontrivial SPT phase protected by onsite Z_2 symmetry. Using similar ideas, we construct in Sec. VII a fermion system with onsite Z_2 symmetry whose boundary is also nontrivial.

II. FROM 1D SPT PHASES TO 2D

In this section we first review our understanding of the entanglement pattern at the fixed point of 1D SPT phases, which we then try to generalize to higher dimensions. However, we are going to show that a straightforward generalization fails to give nontrivial SPT order. We identify the missing elements and prepare for the construction of nontrivial model in the next section.

Each 1D SPT phase in systems with onsite symmetry G can be well understood from the entanglement pattern of its ground state at the fixed point, as shown in Fig. 1. At the fixed point, each site contains two spins. On each site, symmetry is represented linearly. But on each spin, symmetry only needs to be represented projectively. [A simple example of projective representation is given by $SO(3)$ symmetry on a spin $1/2$. For an introduction to projective representations and the second cohomology group $\mathcal{H}^2(G, U(1))$ see Appendix A. More generally, group cohomology is introduced in Appendix B.] If symmetry on the left spin belongs to the projective representation of class ω in $\mathcal{H}^2(G, U(1))$ [e.g., spin $1/2$ under $SO(3)$], then on the right spin it belongs to $-\omega$ [again spin $1/2$ under $SO(3)$] so that together they form a linear representation. The ground state of the system is a product of dimers between spins on neighboring sites. Each dimer is an entangled state of two spins which forms a one-dimensional representation of G . The ground state is hence a total singlet under the symmetry. The nontrivial feature of the system shows up when we cut the chain into a finite segment. There are free degrees of

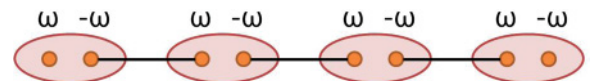


FIG. 1. (Color online) Fixed-point ground state of 1D SPT phase with onsite symmetry of group G . Each site contains two spins, which form the projective representation of class ω and $-\omega$, respectively. Connected spins form a dimer which forms a one-dimensional representation of G . On a finite segment of the 1D chain, the boundary spins form projective representations of G .

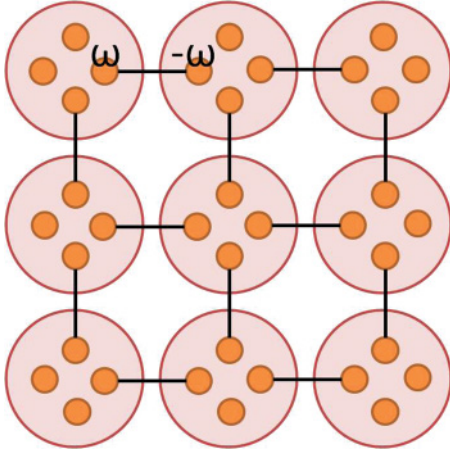


FIG. 2. (Color online) 2D “bond” state, which is short-range entangled and symmetric under the onsite symmetry of group G . Each site contains four spins, each forming a projective representation of G . Two spins connected by a bond form a projective representations of class ω and $-\omega$, respectively. The “bond” represents an entangled state of the two spins, which forms an one-dimensional representation of G . On a lattice with boundary, the boundary degrees of freedom are spins with projective representation ω ($-\omega$).

freedom at the ends of the segment, each forming a projective representation of G . Two 1D systems belong to the same SPT phase if their end degrees of freedom belong to the same class of projective representation $\omega \in \mathcal{H}^2(G, \text{U}(1))$.

This simple picture can be generalized to two or higher dimension to give a “bond” state. Consider the 2D state in Fig. 2.

Every site contains four spins. Each spin forms a projective representation of the onsite symmetry G , but the four spins on each site together form a linear representation of G . Two spins on neighboring sites that are connected by a bond form the projective representation ω and $-\omega$, respectively, and the bond represents an entangled state between the two spins which forms a one-dimensional representation of G . Similar to the 1D case, the total state is invariant under onsite symmetry G . The state is short-range entangled and can be the gapped ground state of a simple Hamiltonian (sum of projections onto the entangled pairs). If the system is defined on a disk with a boundary, there will be free degrees of freedom at each site on the boundary which form projective representations of G .

It might seem that states with different projective representations at each site on the boundary correspond to different SPT phases, just like in the 1D case. However, this is not totally true. If translation symmetry is required, each boundary spin is well defined and the projective representation they form do label different phases. On the other hand, in the absence of translation symmetry, boundary spins can be combined and their projective representations can add together. As projective representations form an additive group [the second cohomology group $\mathcal{H}^2(G, \text{U}(1))$ of G], combining boundary spins would change the projective representations from one class to another and, in particular, to the trivial class. Therefore, without translation symmetry, all 2D states with a bond form as shown in Fig. 2 belong to the same phase.

On the other hand, SPT phases are known to exist in two and higher dimensions without the protection of translation symmetry; for example, in topological insulators. The simple bond picture above therefore cannot account for their SPT order. In order to have nontrivial SPT order, we need to generalize the bond state in two ways: (1) The local entanglement structure does not constitute bonds between two spins, but rather plaquettes among four spins on sites around a square. This alone is not enough to construct new SPT order. We also need (2) symmetry transformations on each site to not factorize into separate operations on each of the four spins. That is, the total linear symmetry operation on each site is not a tensor product of four projective representations, because otherwise the state can be reduced to a bond state.

Following this line of thought, we construct the CZX model in Sec. III. The CZX model has an onsite Z_2 symmetry that does not factorize into projective representations and the symmetry-protected topological order of the state is robust against disorder. The boundary effective degrees of freedom in CZX model has an effective Z_2 symmetry which cannot be written in an onsite form. Moreover, the boundary cannot be in a gapped symmetric state under the effective symmetry. In other words, the boundary must either break the Z_2 symmetry or have gapless excitations. This is different from the bond state discussed above (Fig. 2). In the bond state, the boundary degrees of freedom are the boundary spins with projective representations. The effective symmetry is still on site. Several boundary spins can form a singlet if their projective representations add up to a linear representation. Therefore, in the bond state, the boundary can be in a gapped symmetric state under onsite symmetry simply by breaking translation symmetry. However, in the CZX model, this is not possible.

III. CZX MODEL

In this section, we construct the CZX model explicitly, which turns out to have nontrivial SPT order protected only by onsite Z_2 symmetry.

Consider a square lattice with four two-level spins per site, as shown in Fig. 3(a) where sites are represented by circles and spins are represented by dots. We denote the two levels as $|0\rangle$ and $|1\rangle$. The system has an onsite Z_2 symmetry as given in Fig. 3(b). It is generated by

$$U_{CZX} = U_X U_{CZ}, \quad (1)$$

where

$$U_X = X_1 \otimes X_2 \otimes X_3 \otimes X_4. \quad (2)$$

X_i is the Pauli X operator on the i th spin and

$$U_{CZ} = CZ_{12} CZ_{23} CZ_{34} CZ_{41}, \quad (3)$$

where CZ is the controlled- Z operator on two spins and is defined as

$$CZ = |00\rangle\langle 00| + |01\rangle\langle 01| + |10\rangle\langle 10| - |11\rangle\langle 11|. \quad (4)$$

As defined, CZ does nothing if at least one of the spins is in state $|0\rangle$, and it adds a minus sign if both spins are in state $|1\rangle$. Different CZ operators overlap with each other. But because they commute, U_{CZ} is well defined. Note that U_{CZ} cannot be

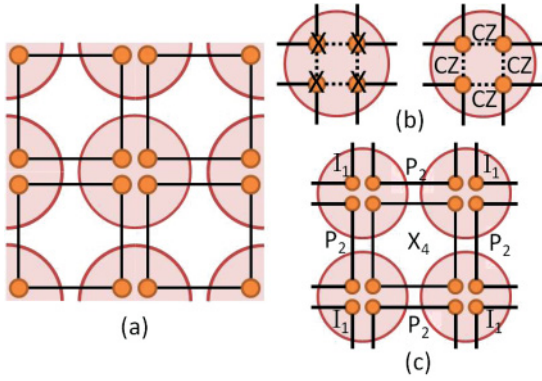


FIG. 3. (Color online) CZX model. (a) Each site (circle) contains four spins (dots) and the spins in the same plaquette (square) are entangled. (b) Onsite Z_2 symmetry is generated by $U_{CZX} = X_1 X_2 X_3 X_4 C Z_{12} C Z_{23} C Z_{34} C Z_{41}$. (c) A local term in the Hamiltonian, which is a tensor product of one X_4 term and four P_2 terms as defined in the main text.

decomposed into separate operations on the four spins and the same is true for U_{CZX} . U_X and U_{CZ} both square to I and they commute with each other. Therefore, U_{CZX} generates a Z_2 group.

The Hamiltonian of the system is defined as a sum of local terms around each plaquette. Plaquettes are represented by squares in Fig. 3. $H = \sum H_{p_i}$, where the term around the i th plaquette H_{p_i} acts not only on the four spins in the plaquette but also on the eight spins in the four neighboring half plaquettes, as shown in Fig. 3(c),

$$H_{p_i} = -X_4 \otimes P_2^u \otimes P_2^d \otimes P_2^l \otimes P_2^r, \quad (5)$$

where X_4 acts on the four spins in the middle plaquette as

$$X_4 = |0000\rangle\langle 1111| + |1111\rangle\langle 0000|, \quad (6)$$

and P_2 acts on the two spins in every neighboring half plaquette as

$$P_2 = |00\rangle\langle 00| + |11\rangle\langle 11|. \quad (7)$$

P_2^u , P_2^d , P_2^l , and P_2^r act on the up-, down-, left-, and right-neighboring half plaquettes, respectively. For the remaining four spins at the corner, H_{p_i} acts as the identity on them. The P_2 factors ensure that each term in the Hamiltonian satisfies the onsite Z_2 symmetry defined before.

All the local terms in the Hamiltonian commute with each other; therefore, it is easy to solve for the ground state. If the system is defined on a closed surface, it has a unique ground state which is gapped. In the ground state, every four spins around a plaquette are entangled in the state

$$|\psi_{p_i}\rangle = |0000\rangle + |1111\rangle, \quad (8)$$

and the total wave function is a product of all plaquette wave functions. If we allow any local unitary transformation, it is easy to see that the ground state can be disentangled into a product state just by disentangling each plaquette separately into individual spin states. Therefore, the ground state is short-range entangled. However, no matter what local unitary transformations we apply to disentangle the plaquettes, they necessarily violate the onsite symmetry and, in fact,

the plaquettes cannot be disentangled if the Z_2 symmetry is preserved due to the nontrivial SPT order of this model, which we will show in the next sections.

It can be checked that this ground state is indeed invariant under the onsite Z_2 symmetry. Obviously, this state is invariant under U_X applied to every site. It is also invariant under U_{CZ} applied to every site. To see this, note that between every two neighboring plaquettes, CZ is applied twice, at the two ends of the link along which they meet. Because the spins within each plaquette are perfectly correlated (they are all $|0\rangle$ or all $|1\rangle$), the effect of the two CZ s cancel each other, leaving the total state invariant.

Therefore, we have introduced a 2D model with onsite Z_2 symmetry whose ground state does not break the symmetry and is short-range entangled. In particular, this onsite symmetry is inseparable, as discussed in the introduction, and therefore cannot be characterized by a projective representation as for the bond state. We can add a small perturbation to the system which satisfies the symmetry and the system is going to remain gapped and the ground state will remain short-range entangled and symmetric. It seems that the system is quite trivial and boring. However, we are going to show that surprising things happen if the system has a boundary and that, because of these special features, the system cannot be smoothly connected to a trivial phase even if translation symmetry is not required.

IV. CZX MODEL BOUNDARY

The nontrivial nature of this model shows up at the boundary. Suppose that we take a simply connected disk from the lattice, as shown in Fig. 4(a).

The reduced density matrix of spins in this region is invariant under onsite symmetry in this region. The reduced density matrix is a tensor product of individual terms on each full plaquette, half plaquette, and plaquette corner, respectively. On a full plaquette,

$$\rho_4 = (|0000\rangle + |1111\rangle)(\langle 0000| + \langle 1111|). \quad (9)$$

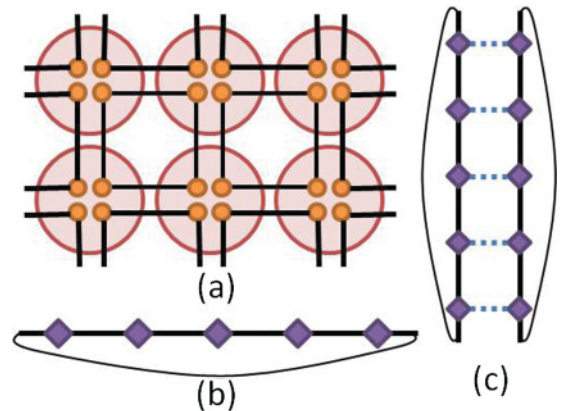


FIG. 4. (Color online) (a) CZX model on a disk with boundary. (b) Boundary effective degrees of freedom form a 1D chain which cannot have an SRE symmetric state. (c) Two boundaries together can have an SRE symmetric state which is a product of entangled pairs between effective spins connected by a dashed line.

On a half plaquette,

$$\rho_2 = |00\rangle\langle 00| + |11\rangle\langle 11|. \quad (10)$$

On a corner of a plaquette,

$$\rho_1 = |0\rangle\langle 0| + |1\rangle\langle 1|. \quad (11)$$

The state of spins on the plaquettes totally inside this region is completely fixed. But on the boundary there are free degrees of freedom. However, unlike in the bond state, only part of the total Hilbert space of the spins on the boundary is free. In particular, two spins in a half plaquette on the boundary are constrained to the two-dimensional subspace $|00\rangle\langle 00| + |11\rangle\langle 11|$ and form an effective spin degree of freedom if we map $|00\rangle$ to $|\tilde{0}\rangle$ and $|11\rangle$ to $|\tilde{1}\rangle$.

In Fig. 4(b), we show the effective degrees of freedom on the boundary as diamonds on a line. Projecting the total symmetry operation on the disk to the space supporting reduced density matrix, we find that the effective symmetry operation on the boundary effective spins is $\tilde{U}_{CZX} = \prod_{i=1}^N \tilde{X}_i \prod_{i=1}^N \tilde{C}Z_{i,i+1}$, with the Pauli \tilde{X} on each effective spin and the $\tilde{C}Z$ operation between neighboring effective spins. The boundary is periodic and $\tilde{C}Z_{N,N+1}$ acts on effective spins N and 1 . This operator generates a Z_2 symmetry group.

This is a very special symmetry on a 1D system. First it is not an onsite symmetry. In fact, no matter how we locally group sites and take projections, the symmetry operations are not going to break down into an onsite form. Moreover, no matter what interactions we add to the boundary, as long as it preserves the symmetry, the boundary cannot have a gapped symmetric ground state. We can start by considering some simple cases. The simplest interaction term preserving this symmetry is $Z_i Z_{i+1}$. This is an Ising interaction term and its ground state breaks the Z_2 symmetry. In the transverse Ising model, the system goes to a symmetric phase if the magnetic field in the x direction is increased. However, X_i breaks the Z_2 symmetry \tilde{U}_{CZX} on the boundary and therefore cannot be added to the Hamiltonian. In fact, we are going to prove that the boundary cannot have an SRE symmetric ground state (actually a more generalized version of it) in the next section. This is one special property that differentiates between the CZX model and the bond state in Fig. 2. In the bond state, the symmetry operations on the boundary are just projective representations on each site. Without translational invariance, there can always be an SRE symmetric state with this symmetry.

The special property on the boundary only shows up when there is an isolated single boundary. If we put two such boundaries together and allow interactions between them, everything is back to normal. As shown in Fig. 4(c), if we have two boundaries together, there is indeed an SRE symmetric state on the two boundaries. The state is a product of entangled pairs of effective spins connected by a dashed line. The entangled pair can be chosen as $|\tilde{0}\tilde{0}\rangle + |\tilde{1}\tilde{1}\rangle$. In contrast to the single-boundary case, we can locally project the two effective spins connected by a dashed line to the subspace $|\tilde{0}\tilde{0}\rangle\langle\tilde{0}\tilde{0}| + |\tilde{1}\tilde{1}\rangle\langle\tilde{1}\tilde{1}|$ and, on this subspace, the symmetry acts in an onsite fashion.

This result should be expected because, if we have two pieces of sheet with boundaries and glue them back into a surface without boundaries, we should have the original SRE

2D state back. Indeed if we map the effective spins back to the original degrees of freedom $|\tilde{0}\rangle \rightarrow |00\rangle$ and $|\tilde{1}\rangle \rightarrow |11\rangle$, we see that the SRE state between two boundaries is just the a chain of plaquettes $|0000\rangle + |1111\rangle$ in the original state.

This model serves as an example of nontrivial SPT order in 2D SRE states that only needs to be protected by onsite symmetry. In order to prove the special property on the boundary of the CZX model and have a more complete understanding of possible SPT orders in 2D SRE states with onsite symmetry, we are going to introduce a mathematical tool called the matrix product unitary operator. We will show that 2D SPT phases are related to elements in $\mathcal{H}^3(G, U(1))$ which emerge in the transformation structure of the matrix product unitary operators. The definition of matrix product unitary operator and some basic properties are given in Appendix D. The discussion in the next section is general, but we will work out the CZX example explicitly for illustration.

V. MATRIX PRODUCT UNITARY OPERATORS AND ITS RELATION TO 3 COCYCLE

In this section, we discuss the matrix product unitary operator (MPO) formalism and show how the effective symmetry operation on the boundary of CZX model can be expressed as an MPO. Moreover, we are going to relate MPOs of a symmetry group to the 3-cocycle of the group and, in particular, we are going to show that the CZX model corresponds to a nontrivial 3-cocycle of the Z_2 group.

A matrix product operator acting on a 1D system is given by⁴⁴

$$O = \sum_{\{i_k\}, \{i'_k\}} \text{Tr}(T^{i_1, i'_1} T^{i_2, i'_2} \dots T^{i_N, i'_N}) |i'_1 i'_2 \dots i'_N\rangle \langle i_1 i_2 \dots i_N|, \quad (12)$$

where for fixed i and i' , $T^{i, i'}$ is a matrix with index α and β . Here we want to use this formalism to study symmetry transformations, therefore we restrict O to be a unitary operator U . Using the matrix product representation, U does not have to have an onsite symmetry. U is represented by a rank-four tensor $T_{\alpha, \beta}^{i, i'}$ on each site, where i and i' are input and output physical indices and α, β are inner indices. Basic properties of matrix product unitary operators are given in Appendix D.

In particular, the symmetry operator U_{CZX} (we omit the \sim label for effective spins in following discussions) on the boundary of the CZX model can be represented by tensors

$$T^{0,1}(CZX) = |0\rangle\langle +|, \quad T^{1,0}(CZX) = |1\rangle\langle -|, \quad (13)$$

other terms are zero,

where $|+\rangle = |0\rangle + |1\rangle$ and $|-\rangle = |0\rangle - |1\rangle$. It is easy to check that this tensor indeed gives $U_{CZX} = CZ_{12} \dots CZ_{N1} X_1 \dots X_N$.

The other element in the Z_2 group—the identity operation—can also be represented as MPO with tensors

$$T^{0,0}(I) = |0\rangle\langle 0|, \quad T^{1,1}(I) = |0\rangle\langle 0|, \quad (14)$$

other terms are zero.

These two tensors are both in the canonical form as defined in Appendix D.

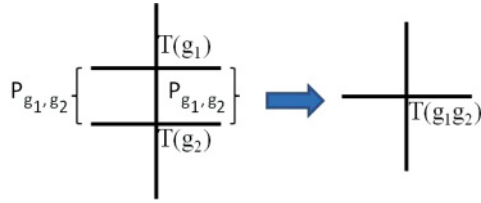


FIG. 5. (Color online) Reduce combination of $T(g_2)$ and $T(g_1)$ into $T(g_1 g_2)$.

If two MPUO $T(g_2)$ and $T(g_1)$ are subsequently applied, their combined action should be equivalent to $T(g_1 g_2)$. However, the tensor $T(g_1, g_2)$ obtained by contracting the output physical index of $T(g_2)$ with the input physical index of $T(g_1)$ (see Fig. 5) is usually more redundant than $T(g_1 g_2)$ and might not be in the canonical form. It can only be reduced to $T(g_1 g_2)$ if certain projection P_{g_1, g_2} is applied to the inner indices (see Fig. 5).

P_{g_1, g_2} is only defined up to an arbitrary phase factor $e^{i\theta(g_1, g_2)}$. If the projection operator on the right side P_{g_1, g_2} is changed by the phase factor $e^{i\theta(g_1, g_2)}$, the projection operator P_{g_1, g_2}^\dagger on the left side is changed by phase factor $e^{-i\theta(g_1, g_2)}$. Therefore, the total action of P_{g_1, g_2} and P_{g_1, g_2}^\dagger on $T(g_1, g_2)$ does not change and the reduction procedure illustrated in Fig. 5 still works. Moreover, from the discussion in the Appendix D, we know that this is the only degree of freedom in P_{g_1, g_2} . Up to a phase factor, P_{g_1, g_2} is unique [on the unique block in the canonical form of $T(g_1, g_2)$].

Let us illustrate how the reduction is done for the symmetry group (I, U_{CZX}) . For example, if we apply $U_{CZX} U_{CZX}$ the totally action should be equivalent to I . However, the tensor $T(CZX, CZX)$ is given by

$$\begin{aligned} T^{0,0}(CZX, CZX) &= |01\rangle\langle + - |, \\ T^{1,1}(CZX, CZX) &= |10\rangle\langle - + |, \\ \text{other terms are zero.} \end{aligned} \quad (15)$$

This tensor is reduced to $T(I)$ if projection

$$P_{CZX, CZX} = (|01\rangle - |10\rangle)\langle 0| \quad (16)$$

and its Hermitian conjugate are applied to the right and left of $T(CZX, CZX)$, respectively.⁴⁵ Adding an arbitrary phase factor $e^{i\theta(CZX, CZX)}$ to $P_{CZX, CZX}$ does not affect the reduction at all. By writing $P_{CZX, CZX}$ in the above form, we have made a particular choice of phase.

Below we list the (right) projection operators for all possible combinations of g_1 and g_2 of this Z_2 group:

$$\begin{aligned} P_{I, I} &= |00\rangle\langle 0|, \\ P_{CZX, I} &= |00\rangle\langle 0| + |10\rangle\langle 1|, \\ P_{I, CZX} &= |00\rangle\langle 0| + |10\rangle\langle 1|, \\ P_{CZX, CZX} &= (|01\rangle - |10\rangle)\langle 0|. \end{aligned} \quad (17)$$

Note that, in giving P_{g_1, g_2} , we have picked a particular choice of phase factor $e^{i\theta(g_1, g_2)}$. In general, any phase factor is allowed.

Nontrivial phase factors appear when we consider the combination of three MPUOs (see Fig. 6).

There are two different ways to reduce the tensors. We can either first reduce the combination of $T(g_1)$, $T(g_2)$ and

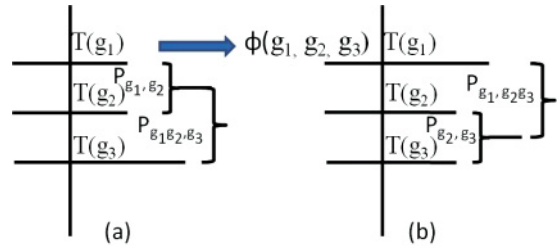


FIG. 6. (Color online) Different ways to reduce combinations of $T(g_3)$, $T(g_2)$, and $T(g_1)$ into $T(g_1 g_2 g_3)$. Only the right projection operators are shown. Their combined actions differ by a phase factor $\phi(g_1, g_2, g_3)$.

then combine $T(g_3)$ or first reduce the combination of $T(g_2)$, $T(g_3)$ and then combine $T(g_1)$. The two different ways should be equivalent. More specifically, they should be the same up to phase on the unique block of $T(g_1, g_2, g_3)$. Denote the projection onto the unique block of $T(g_1, g_2, g_3)$ as Q_{g_1, g_2, g_3} . We find that

$$Q_{g_1, g_2, g_3} (I_3 \otimes P_{g_1, g_2}) P_{g_1 g_2, g_3} = \phi(g_1, g_2, g_3) Q_{g_1, g_2, g_3} \times (P_{g_2, g_3} \otimes I_1) P_{g_1, g_2, g_3}. \quad (18)$$

From this we see that the reduction procedure is associative up to a phase factor $\phi(g_1, g_2, g_3)$. According to the definition of cocycles in Appendix B, we see that $\phi(g_1, g_2, g_3)$ forms a 3-cocycle of group G . That is, $\phi(g_1, g_2, g_3)$ satisfies

$$\frac{\phi(g_2, g_3, g_4) \phi(g_1, g_2 g_3, g_4) \phi(g_1, g_2, g_3)}{\phi(g_1 g_2, g_3, g_4) \phi(g_1, g_2, g_3 g_4)} = 1. \quad (19)$$

Let us calculate $\phi(g_1, g_2, g_3)$ explicitly for the group generated by U_{CZX} :

$$\begin{aligned} \phi(I, I, I) &= 1, \quad \phi(I, I, CZX) = 1, \\ \phi(I, CZX, I) &= 1, \quad \phi(CZX, I, I) = 1, \\ \phi(I, CZX, CZX) &= 1, \quad \phi(CZX, CZX, I) = 1, \\ \phi(CZX, I, CZX) &= 1, \quad \phi(CZX, CZX, CZX) = -1. \end{aligned} \quad (20)$$

We can check that ϕ is indeed a 3-cocycle. The last term shows a nontrivial -1 . This minus one cannot be removed by redefining the phase of P_{g_1, g_2} in any way. Therefore, ϕ corresponds to a nontrivial 3-cocycle for the Z_2 group.

What does this nontrivial mathematical structure imply about the physics of the CZX model? In the next section we are going to answer this question by proving that MPUOs related to a nontrivial 3-cocycle cannot have a short-range-entangled symmetric state. That is, the boundary of the CZX model cannot have a gapped symmetric ground state. It either breaks the symmetry or is gapless.

VI. NONTRIVIAL 3-COCYCLE OF MPUO AND NONEXISTENCE OF SRE SYMMETRIC STATE

In this section we will show that a symmetry defined by an MPUO on a 1D chain can have an SRE symmetric state only if the MPUO corresponds to a trivial 3-cocycle. Therefore, the boundary of the CZX model must be gapless or have symmetry breaking. For this proof, we will be using the matrix product state representation of SRE states.

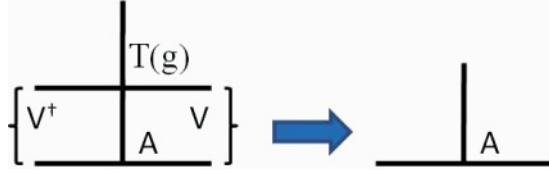


FIG. 7. (Color online) Reduction of the combination of $T(g)$ and A into A . Here $T^{i,i'}(g)$ is an MPUO, A^i is a matrix product state symmetric under $T^{i,i'}(g)$.

Suppose that the symmetry on a 1D chain is represented by tensors $T^{i,i'}_{\alpha,\beta}(g)$. Without loss of generality, $T(g)$ is single-blocked and in the canonical form, as defined in Appendix D. Assume that it has an SRE symmetric state represented by matrices $A^i_{\lambda,\eta}$ which is also single-blocked and in the canonical form. For a review of matrix product state formalism including its canonical form and single-block property, see Appendix C.

Based on the result in Refs. 47 and 48, we can show that (see Appendix D)

$$A^i = V^\dagger \left(\sum_{i'} T^{i,i'}(g) A^{i'} \right) V, \quad (21)$$

where $V^\dagger V = I$ and V is unique on the single block of $\sum_{i'} T^{i,i'}(g) A^{i'}$ up to phase. This is saying that we can reduce the MPS obtained from $\sum_{i'} T^{i,i'}(g) A^{i'}$ back to the original form A^i by applying V^\dagger and V to the left and right of the matrices, respectively (see Fig. 7).

For a fixed representation of the SRE state A^i and fixed representation of the MPUO symmetry $T(g)$, V is fixed up to phase. We can pick a particular choice of phase for V .

Now we consider the combined operation of $T(g_1)$ and $T(g_2)$ on A (see Fig. 8).

We can either first combine $T(g_2)$ and A and then combine $T(g_1)$ and A or first combine $T(g_1)$ and $T(g_2)$ and then combine $T(g_1 g_2)$ and A . The right projection operators for these two methods differ by a phase factor $\varphi(g_1, g_2)$. This phase factor can be arbitrarily changed by changing the phase of P_{g_1, g_2} . For the following discussion, we fix the phase of P_{g_1, g_2} and hence of $\varphi(g_1, g_2)$.

This is all the freedom we can have. If we are to combine three or more T 's with A , different reduction methods differ by a phase factor but the phase factor are all determined by $\varphi(g_1, g_2)$. Consider the situation in Fig. 9, where we are to combine $T(g_3)$, $T(g_2)$, and $T(g_1)$ with A .

To change the reduction procedure in Fig. 9(a) to that in Fig. 9(c), we can either go through step (b) or steps (d) and

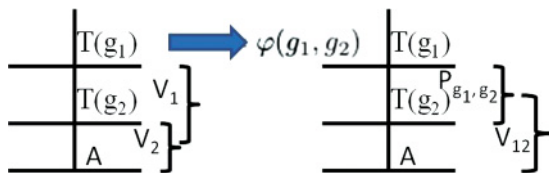


FIG. 8. (Color online) Two ways of reducing the combination of $T(g_2)$, $T(g_1)$ and A into A . Only the right projection operators are shown. Their combined actions differ by a phase factor $\varphi(g_1, g_2)$.

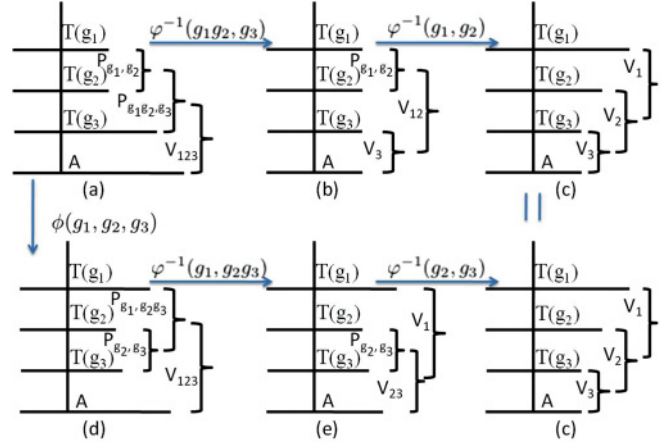


FIG. 9. (Color online) Different ways of reducing the combination of $T(g_3)$, $T(g_2)$, $T(g_1)$, and A into A . Only the right projection operators are shown. Their combined actions differ by a phase factor written on the arrow.

(e). If we go through step (b), the phase difference in the right projection operators is

$$\varphi^{-1}(g_1 g_2, g_3) \varphi^{-1}(g_1, g_2). \quad (22)$$

On the other hand, if we go through steps (d) and (e), the phase difference in the right projection operators is

$$\varphi(g_1, g_2, g_3) \varphi^{-1}(g_1, g_2 g_3) \varphi^{-1}(g_2, g_3). \quad (23)$$

But these two procedures should be equivalent because the initial and final configurations are the same whose phases have been fixed previously. Therefore, we find that

$$\varphi(g_1, g_2, g_3) = \frac{\varphi(g_1, g_2 g_3) \varphi(g_2, g_3)}{\varphi(g_1 g_2, g_3) \varphi(g_1, g_2)}, \quad (24)$$

and $\varphi(g_1, g_2, g_3)$ must be a trivial 3-cocycle (see Eq. (B11)).

This finishes the proof that a 1D system with symmetry defined by matrix product unitary operators can have a gapped symmetric ground state only if the matrix product unitary operator corresponds to a trivial 3-cocycle.

Because we have shown that the symmetry on the boundary of the CZX model corresponds to a nontrivial 3-cocycle of the Z_2 group, the system with boundary cannot have a gapped symmetric ground state. This shows that the CZX model has nontrivial SPT order protected by onsite Z_2 symmetry as we have promised in Sec. III.

VII. GENERALIZATION TO FERMION SYSTEM

Due to the interest in fermion SPT orders in interacting systems in two and higher dimensions, in this section we are going to give a fermionic version of the CZX model which also has nontrivial SPT order protected only by onsite Z_2 symmetry.

In constructing this model, first we identify each spin in the CZX model with a fermionic mode and the spin $|0\rangle$ state with the zero fermion state and the spin $|1\rangle$ state with the one fermion state. Each site then contains four modes (see Fig. 3). Denote the creation and annihilation operator on each mode as c_i^\dagger and c_i .

A fermion system has an intrinsic fermion parity symmetry which is an onsite Z_2 symmetry that is given by

$$Pf = \prod_{i=1}^4 (1 - 2c_i^\dagger c_i). \quad (25)$$

This Z_2 symmetry is always preserved.

Similar to the CZX model we define another onsite Z_2 symmetry U_{CZX}^f , which is going to protect the nontrivial SPT order:

$$U_{CZX}^f = U_X^f U_{CZ}^f, \quad (26)$$

where

$$U_X^f = \prod_{i=1}^4 (c_i^\dagger + c_i) \quad (27)$$

is a particle-hole transformation and

$$U_{CZ}^f = \prod_{i=1}^4 (I - 2c_i^\dagger c_i c_{i+1}^\dagger c_{i+1}). \quad (28)$$

It can be checked that U_X^f and U_{CZ}^f commute with each other and that they both commute with Pf . Therefore, U_{CZX}^f commutes with Pf . U_{CZX}^f generates an onsite Z_2 symmetry.

The Hamiltonian of the system is again a sum of local terms around each plaquette, $H^f = \sum H_{p_i}^f$:

$$H_{p_i}^f = -X_4^f \otimes P_2^{u,f} \otimes P_2^{d,f} \otimes P_2^{l,f} \otimes P_2^{r,f}, \quad (29)$$

[see Fig. 3(c)] where X_4^f acts on the four modes in the middle plaquette as

$$X_4^f = c_4 c_3 c_2 c_1 + c_1^\dagger c_2^\dagger c_3^\dagger c_4^\dagger \quad (30)$$

and P_2^f acts on the two modes in every half plaquette as

$$P_2^f = c_i c_i^\dagger c_{i+1} c_{i+1}^\dagger + c_i^\dagger c_i c_{i+1}^\dagger c_{i+1}. \quad (31)$$

For the remaining four modes at the corner, $H_{p_i}^f$ acts as identity on them. It can be checked that the Hamiltonian satisfies the fermion parity symmetry and the onsite Z_2 symmetry generated by U_{CZX}^f . Moreover, terms around different plaquettes commute with each other.

The ground state is then a product of plaquette states:

$$|\psi_{p_i}^f\rangle = (1 + c_1^\dagger c_2^\dagger c_3^\dagger c_4^\dagger) |\Omega\rangle, \quad (32)$$

where $|\Omega\rangle$ is vacuum state on the four modes 1~4 around a plaquette. The ground state is short-range entangled and symmetric under both Pf and U_{CZX}^f . If U_{CZX}^f can be violated, we can disentangle this state into a product of states on each mode without violating the fermion parity symmetry. However, if U_{CZX}^f is preserved, this state is inequivalent from a trivial product state.

The nontrivial nature of this model can be seen again from the boundary. The boundary of this fermion model is the same as that of the spin model, because the effective degrees of freedom in each half plaquette has two states: the vacuum state on the two modes and the fully occupied state on the two modes. These two states are both bosonic; therefore, the boundary can be treated as a spin system just like for the CZX

model. The symmetry on the boundary is again generated by U_{CZX} , which we have shown cannot have an SRE symmetric state. Therefore, this fermionic CZX model has a nontrivial onsite Z_2 symmetry-protected SPT order.

VIII. SUMMARY

In this paper, we have given the explicit construction of a two-dimensional interacting spin model with nontrivial onsite Z_2 symmetry-protected topological order. We found that the system is highly nontrivial because, if it has a boundary, the boundary is either gapless or breaks symmetry. We showed this by writing the effective symmetry transformation on the boundary as a matrix product unitary operator and revealed a nontrivial 3-cocycle structure in its transformation rule. We proved that any matrix product unitary operator related to a nontrivial 3-cocycle in $\mathcal{H}^3(G, U(1))$ cannot have a gapped short range entangled symmetric state.

This model could have interesting implications for the study of topological phases using a tensor network presentation. In the tensor network representation of topological phases, it has been understood that, in one dimension, injective tensors provide a complete characterization of gapped ground states and its gauge transformation under symmetry reveals the SPT order of the phase.^{28,29} In higher dimensions, similar analysis of injective tensors have been carried out.^{49–51} However, the fact that the ground-state wave function of the CZX model has a loop structure and cannot be represented by an injective tensor tells us that we need to consider more general forms of tensors in order to study interesting SPT orders in more than one dimension. Identifying the proper set of tensors for the characterization of gapped short range entangled phases in higher dimensions is an important open question. Or an alternative approach is to reduce the problem from 2D to 1D by considering the tensor representation of effective symmetry transformations on the boundary, as was done in this paper. How the reduction can be done in more than two dimension is unknown.

The 1D boundary of the CZX model presents new challenges to our understanding of 1D systems. While it is a locally interacting system with Z_2 symmetry, it does not have a gapped symmetric phase like in the transverse Ising model. Moreover, the gapless excitations cannot be gapped by breaking translational symmetry like in spin 1/2 chains. The peculiarity of this system originates from the fact that this 1D system can only exist as the boundary of a 2D system and not on its own. Finding a proper field theory description of this system would expand our current understanding of 1D physics.

The relation between SPT order and cocycle is not accidental. Actually the pattern has shown up in lower dimensions.²⁹ In zero dimensions, symmetric states are classified by the 1D representation of the group; that is, class of 1-cocycles in $\mathcal{H}^1(G, U(1))$ and in one dimension SPT phases are classified by projective representations of the group; that is, class of 2-cocycles in $\mathcal{H}^2(G, U(1))$. Here, we make a connection between 2D SPT order and class of 3-cocycles in $\mathcal{H}^3(G, U(1))$. In fact, this relation is more general. In another paper, we are going to show that actually d -dimensional SPT orders are

related to $(d+1)$ -cocycles in $\mathcal{H}^{d+1}(G, U(1))$, which could lead to a full classification of SPT orders in any dimension.

ACKNOWLEDGMENTS

We would like to thank Zhenghan Wang for helpful discussions. This research was supported by NSF Grants No. DMR-1005541 and NSFC 11074140.

APPENDIX A: PROJECTIVE REPRESENTATION

Matrices $u(g)$ form a projective representation of symmetry group G if

$$u(g_1)u(g_2) = \omega(g_1, g_2)u(g_1g_2), \quad g_1, g_2 \in G. \quad (A1)$$

Here, $\omega(g_1, g_2) \in U(1)$ and $\omega(g_1, g_2) \neq 0$, which is called the factor system of the projective representation. The factor system satisfies

$$\omega(g_2, g_3)\omega(g_1, g_2g_3) = \omega(g_1, g_2)\omega(g_1g_2, g_3), \quad (A2)$$

for all $g_1, g_2, g_3 \in G$. If $\omega(g_1, g_2) = 1$, this reduces to the usual linear representation of G .

A different choice of prefactor for the representation matrices $u'(g) = (g)u(g)$ will lead to a different factor system $\omega'(g_1, g_2)$:

$$\omega'(g_1, g_2) = \frac{(g_1g_2)}{(g_1)(g_2)}\omega(g_1, g_2). \quad (A3)$$

We regard $u'(g)$ and $u(g)$ that differ only by a prefactor as equivalent projective representations and the corresponding factor systems $\omega'(g_1, g_2)$ and $\omega(g_1, g_2)$ as belonging to the same class ω .

Suppose that we have one projective representation $u_1(g)$ with factor system $\omega_1(g_1, g_2)$ of class ω_1 and another $u_2(g)$ with factor system $\omega_2(g_1, g_2)$ of class ω_2 , obviously $u_1(g) \otimes u_2(g)$ is a projective presentation with factor group $\omega_1(g_1, g_2)\omega_2(g_1, g_2)$. The corresponding class ω can be written as a sum $\omega_1 + \omega_2$. Under such an addition rule, the equivalence classes of factor systems form an Abelian group, which is called the second cohomology group of G and denoted as $\mathcal{H}^2[G, U(1)]$. The identity element $1 \in \mathcal{H}^2[G, U(1)]$ is the class that corresponds to the linear representation of the group.

APPENDIX B: GROUP COHOMOLOGY

The above discussion on the factor system of a projective representation can be generalized to give rise to a cohomology theory of group. In this section, we briefly describe the group cohomology theory.

For a group G , let M be a G module, which is an Abelian group (with multiplication operation) on which G acts compatibly with the multiplication operation (i.e., the Abelian group structure) on M :

$$g \cdot (ab) = (g \cdot a)(g \cdot b), \quad g \in G, \quad a, b \in M. \quad (B1)$$

For the cases studied in this paper, M is simply the $U(1)$ group and a a $U(1)$ phase. The multiplication operation ab is the usual multiplication of the $U(1)$ phases. The group action is trivial: $g \cdot a = a$, $g \in G$, $a \in U(1)$.

Let $\omega_n(g_1, \dots, g_n)$ be a function of n group elements whose value is in the G -module M . In other words, $\omega_n : G^n \rightarrow M$. Let $\mathcal{C}^n(G, M) = \{\omega_n\}$ be the space of all such functions. Note that $\mathcal{C}^n(G, M)$ is an Abelian group under the function multiplication $\omega_n''(g_1, \dots, g_n) = \omega_n(g_1, \dots, g_n)\omega_n'(g_1, \dots, g_n)$. We define a map d_n from $\mathcal{C}^n[G, U(1)]$ to $\mathcal{C}^{n+1}[G, U(1)]$:

$$\begin{aligned} (d_n \omega_n)(g_1, \dots, g_{n+1}) \\ = g_1 \cdot \omega_n(g_2, \dots, g_{n+1})\omega_n^{(-1)^{n+1}}(g_1, \dots, g_n) \\ \times \prod_{i=1}^n \omega_n^{(-1)^i}(g_1, \dots, g_{i-1}, g_i g_{i+1}, g_{i+2}, \dots, g_{n+1}). \end{aligned} \quad (B2)$$

Let

$$\mathcal{B}^n(G, M) = \{\omega_n | \omega_n = d_{n-1}\omega_{n-1} | \omega_{n-1} \in \mathcal{C}^{n-1}(G, M)\} \quad (B3)$$

and

$$\mathcal{Z}^n(G, M) = \{\omega_n | d_n \omega_n = 1, \omega_n \in \mathcal{C}^n(G, M)\}. \quad (B4)$$

$\mathcal{B}^n(G, M)$ and $\mathcal{Z}^n(G, M)$ are also Abelian groups which satisfy $\mathcal{B}^n(G, M) \subset \mathcal{Z}^n(G, M)$ where $\mathcal{B}^1(G, M) \equiv \{1\}$. The n -cocycle of G is defined as

$$\mathcal{H}^n(G, M) = \mathcal{Z}^n(G, M) / \mathcal{B}^n(G, M). \quad (B5)$$

Let us discuss some examples. We choose $M = U(1)$ and G acts trivially: $g \cdot a = a$, $g \in G$, $a \in U(1)$. In this case $\omega_n(g_1, \dots, g_n)$ is just a phase factor. From

$$(d_1 \omega_1)(g_1, g_2) = \omega_1(g_2)\omega_1(g_1)/\omega_1(g_1g_2), \quad (B6)$$

we see that

$$\mathcal{Z}^1(G, U(1)) = \{\omega_1 | \omega_1(g_2)\omega_1(g_1) = \omega_1(g_1g_2)\}. \quad (B7)$$

In other words, $\mathcal{Z}^1(G, U(1))$ is the set formed by all the 1D representations of G . Since $\mathcal{B}^1(G, U(1)) \equiv \{1\}$ is trivial, $\mathcal{H}^1(G, U(1)) = \mathcal{Z}^1(G, U(1))$ is also the set of all the 1D representations of G .

From

$$(d_2 \omega_2)(g_1, g_2, g_3) = \frac{\omega_2(g_2, g_3)\omega_2(g_1, g_2g_3)}{\omega_2(g_1g_2, g_3)\omega_2(g_1, g_2)}, \quad (B8)$$

we see that

$$\begin{aligned} \mathcal{Z}^2(G, U(1)) &= \{\omega_2 | \omega_2(g_2, g_3)\omega_2(g_1, g_2g_3) \\ &= \omega_2(g_1g_2, g_3)\omega_2(g_1, g_2)\} \end{aligned}$$

and

$$\mathcal{B}^2(G, U(1)) = \left\{ \omega_2 | \omega_2(g_1, g_2) = \frac{\omega_1(g_2)\omega_1(g_1)}{\omega_1(g_1g_2)} \right\}. \quad (B9)$$

The 2-cocycle $\mathcal{H}^2(G, U(1)) = \mathcal{Z}^2(G, U(1)) / \mathcal{B}^2(G, U(1))$ classifies the projective representations discussed in Appendix A.

From

$$\begin{aligned} (d_3 \omega_3)(g_1, g_2, g_3, g_4) \\ = \frac{\omega_3(g_2, g_3, g_4)\omega_3(g_1, g_2g_3, g_4)\omega_3(g_1, g_2, g_3)}{\omega_3(g_1g_2, g_3, g_4)\omega_3(g_1, g_2, g_3g_4)}, \end{aligned} \quad (B10)$$

we find

$$\begin{aligned} \mathcal{Z}^3(G, U(1)) \\ = \left\{ \omega_3 \left| \frac{\omega_3(g_2, g_3, g_4)\omega_3(g_1, g_2g_3, g_4)\omega_3(g_1, g_2, g_3)}{\omega_3(g_1g_2, g_3, g_4)\omega_3(g_1, g_2, g_3g_4)} = 1 \right. \right\} \end{aligned}$$

and

$$\mathcal{B}^3(G, U(1)) = \left\{ \omega_3 \left| \omega_3(g_1, g_2, g_3) = \frac{\omega_2(g_2, g_3)\omega_2(g_1, g_2, g_3)}{\omega_2(g_1, g_2, g_3)\omega_2(g_1, g_2)} \right. \right\}, \quad (\text{B11})$$

which gives us the 3-cocycle $\mathcal{H}^3(G, U(1)) = \mathcal{Z}^3(G, U(1))/\mathcal{B}^3(G, U(1))$.

APPENDIX C: REVIEW—MATRIX PRODUCT STATE AND ITS CANONICAL FORM

In this section we review the matrix product state (MPS) and its canonical form, which was derived in Ref. 47. Similar ideas are going to be used in the study of matrix product unitary operators.

A matrix product representation of a 1D state is

$$|\psi\rangle = \sum_{i_1 i_2 \dots i_N} \text{Tr}(A_{i_1} A_{i_2} \dots A_{i_N}) |i_1 i_2 \dots i_N\rangle, \quad (\text{C1})$$

where the A_i s are $D \times D$ matrices.

Define the double tensor E for the MPS as

$$E = \sum_i A_i \otimes A_i^*. \quad (\text{C2})$$

Equivalently, E can be expressed as a completely positive quantum channel \mathcal{E} as

$$\mathcal{E}(X) = \sum_i A_i X A_i^\dagger, \quad (\text{C3})$$

and the corresponding dual channel \mathcal{E}^* as

$$\mathcal{E}^*(X) = \sum_i A_i^\dagger X A_i. \quad (\text{C4})$$

The correspondence between E and \mathcal{E} , \mathcal{E}^* is as follows: Suppose that X and Y are $D \times D$ matrices which satisfy

$$Y = \mathcal{E}(X). \quad (\text{C5})$$

Combine the two indices of the matrices into one and write them as vectors:

$$(V_X)_{(\alpha-1)D+\beta} = X_{\alpha,\beta} \quad (V_Y)_{(\alpha-1)D+\beta} = Y_{\alpha,\beta}. \quad (\text{C6})$$

V_X and V_Y are then related to E by

$$E V_X = V_Y. \quad (\text{C7})$$

Similarly, if

$$Y = \mathcal{E}^*(X), \quad (\text{C8})$$

then

$$V_X^\dagger E = V_Y^\dagger. \quad (\text{C9})$$

We will use E and \mathcal{E} , \mathcal{E}^* interchangeably—whichever is more convenient.

From the structure of \mathcal{E} and \mathcal{E}^* we can put the A_i s into a canonical form. Suppose that the largest magnitude of the eigenvalues of \mathcal{E} is $\lambda_1 > 0$. There could be multiple eigenvalues $\lambda_1 e^{i\theta_k}$ of this magnitude. As shown in Ref. 53, $e^{i\theta_k}$ form a group and they are the p th root of unity. To get rid of this, we can just group p sites together and the eigenvalues

of the largest magnitude will all be real and positive. We still label them as λ_1 .

Because \mathcal{E} is a completely positive channel, at least one of corresponding fixed points Λ

$$\mathcal{E}(\Lambda) = \lambda_1 \Lambda \quad (\text{C10})$$

is positive semidefinite. Denote the support space of Λ as P . It can be shown that $A_i P = P A_i P$.⁴⁷ Decompose each A_i into four parts: $A_i = P A_i P + P A_i P_\perp + P_\perp A_i P + P_\perp A_i P_\perp$. $P_\perp A_i P = 0$. $P A_i P_\perp$ may not be zero. However, it does not contribute to the MPS, therefore we can remove it safely. After doing this, A_i is decomposed into two blocks and Λ is a full rank positive fixed point of $\mathcal{E}_P(X) = \sum_i (P A_i P) X (P A_i P)^\dagger$ with eigenvalue λ_1 .

Because

$$\mathcal{E}_P(X) = \sum_i (P A_i P) X (P A_i P)^\dagger = \sum_i (A_i P) X (A_i P)^\dagger, \quad (\text{C11})$$

every fixed point of \mathcal{E}_P (within space P) is also a fixed point of \mathcal{E} with the same eigenvalue. Therefore, λ_1 is also the largest eigenvalue of \mathcal{E}_P . Suppose that \mathcal{E}_P has another fixed point Z of eigenvalue λ_1 which is not proportional to Λ . Without loss of generality, we can choose Z to be Hermitian. This is because $\sum_i (A_i P) Z (A_i P)^\dagger = \lambda_1 Z$, so $\sum_i (A_i P) Z^\dagger (A_i P)^\dagger = \lambda_1 Z^\dagger$. And because Z is not proportional to Λ , at least one of the Hermitian matrices $Z + Z^\dagger$ or $i(Z - Z^\dagger)$ is not proportional to Λ . Diagonalize the Hermitian matrix $\Lambda^{-1/2} Z \Lambda^{-1/2}$ and get eigenvalues $z_1 > z_2 > \dots$. It is easy to see that $\Lambda - \frac{1}{z_1} Z$ is another nonfull-rank positive fixed point of \mathcal{E}_P with eigenvalue λ_1 . Therefore, we can repeat the previous process and turn $P A_i P$ into smaller blocks.

Repeat this process for every block until the following conditions are fulfilled: (1) The channel \mathcal{E}_{P_k} of every block k has a largest positive eigenvalue λ_k . There is a positive full rank fixed point Λ_{P_k} within subspace P_k . (2) There is no other fixed point within P_k of the same eigenvalue. (3) The block $P_\perp = I - \sum_k P_k$ which does not have a positive fixed point for the largest eigenvalue must have only zero eigenvalue. The block could be nonzero in general, but it does not contribute to the MPS. Note that $\sum_k P_k + P_\perp = I$, $A_i P_k = P_k A_i P_k$. Written in the blocks P_k and P_\perp , A_i is upper (or lower) triangular.

Now we look at each block k separately but from the dual-channel perspective. We can similarly block diagonalize A_i^k if a nonfull-rank positive fixed point exists for the largest eigenvalue of $\mathcal{E}_{P_k}^*$. For each sub-block projection $P_{k,l}$, $P_{k,l} A_i^k = P_{k,l} A_i^k P_{k,l}$. A_i^k can be turned into sub-blocks $A_i^{k,l} = P_{k,l} A_i^k P_{k,l}$. Note that, if $\Lambda_{P_k,l} = P_{k,l} \Lambda_{P_k} P_{k,l}$,

$$\begin{aligned} \sum_i A_i^{k,l} \Lambda_{P_k,l} (A_i^{k,l})^\dagger &= A_i^{k,l} \Lambda_{P_k} (A_i^{k,l})^\dagger \\ &= P_{k,l} A_i^k \Lambda_{P_k} (A_i^k)^\dagger P_{k,l} \\ &= \lambda_k \Lambda_{P_k,l}. \end{aligned} \quad (\text{C12})$$

Therefore, within each sub-block, $\Lambda_{P_k,l}$ is still a positive full-rank fixed point of $\mathcal{E}_{P_{k,l}}$ with eigenvalue λ_k . As there cannot be positive fixed points of other eigenvalue, λ_k must be the largest. Similarly, if X_k is a fixed point of \mathcal{E}_{P_k} , $P_{k,l} X_k P_{k,l}$ is a fixed point of $\mathcal{E}_{P_{k,l}}$ with the same eigenvalue.

Proceeding similarly as for \mathcal{E} , we can block diagonalize A_i^k into $A_i^{k,l}$ such that $\mathcal{E}_{P_{k,l}}^*$ has only one fixed point for its largest eigenvalue which is full-rank positive.

Finally, we arrive at a canonical form, which is composed of blocks P_k and sub-blocks $P_{k,l}$. Within each sub-block, the matrices satisfy (1) the channel $\mathcal{E}_{P_{k,l}}$ has a largest positive eigenvalue. The corresponding fixed point is full rank positive. (2) There is no other fixed point within the subblock of the same eigenvalue. (3) The dual channel $\mathcal{E}_{P_{k,l}}^*$ also has the largest positive eigenvalue. The corresponding fixed point is full-rank positive. (4) There is no other fixed point within the sub-block of the same eigenvalue.

A generic matrix product state has only one block in its canonical form.⁴⁷ We will call these MPS single-blocked MPSs. Single-blocked MPSs represent gapped, short-range correlated 1D states. The single-block property is a generalization of the injectivity condition for MPS.⁴⁷ A single-blocked MPS is injective if the dimension of the matrices equals that in the canonical form. On the other hand, a single-blocked MPS might not be written in a canonical form. It is, in general, more redundant. To do the reduction, necessary steps involves projection onto the single block and relabeling the basis. Any invertible operation within the projected space might be added. However, if the resulting canonical form is fixed, the reduction operation is unique within the projected space up to an arbitrary phase factor.

APPENDIX D: MATRIX PRODUCT UNITARY OPERATORS

Similarly to MPS, a matrix product representation of operators acting on a 1D system is given by⁴⁴

$$O = \sum_{\{i_k\}, \{i'_k\}} \text{Tr}(T^{i_1, i'_1} T^{i_2, i'_2} \dots T^{i_N, i'_N}) |i'_1 i'_2 \dots i'_N\rangle \langle i_1 i_2 \dots i_N|. \quad (\text{D1})$$

Here we restrict to unitary operators U as we want to discuss symmetry operations. Using matrix product representation, U does not have to be an onsite symmetry. U is represented by a rank-four tensor $T_{\alpha, \beta}^{i, i'}$ on each site, where i and i' are input and output physical indices, respectively, and α, β are inner indices.

Just as every matrix product state can be reduced to a canonical form,⁴⁷ every matrix product operator can be reduced to a canonical form also. To do so, we just need to treat the two physical indices as one and apply the procedure described in Appendix C. Similar to MPS, we can also define a double-tensor or quantum channel for each matrix product operator. The double tensor of T is

$$E = \sum_{i, i'} T^{i, i'} \otimes (T^{i, i'})^*. \quad (\text{D2})$$

The fact that T represents a unitary operator puts a strong constraint on the form of T . $U^\dagger U = I \otimes \dots \otimes I$ is represented on each site by tensor

$$\mathbb{T}_{\alpha\alpha', \beta\beta'}^{i, i''} = \sum_{i'} T_{\alpha, \beta}^{i, i'} (T_{\alpha', \beta'}^{i'', i'})^*. \quad (\text{D3})$$

\mathbb{T} must be equivalent to $\delta_{i, i''}$ on each site. We can reduce \mathbb{T} to the canonical form. The canonical form of \mathbb{T} could

contain multiple blocks, but each block must represent the same operator $I \otimes \dots \otimes I$ and takes the form $\lambda_k \delta_{i, i''} |k\rangle \langle k|$. $|k\rangle \langle k|$ is the projection onto the k th block and λ_k is a number. Later we will impose further constraints on U to get rid of multiblocks.

First we want to show that we can write every MPUO in a single-blocked canonical form. That is, the canonical form contains only one block. Suppose that we start with a canonical representation of the symmetry operation. In general, the canonical representation could have multiple blocks. We are going to show that this is not necessary as different blocks represent the same unitary operation.

Suppose that a canonical MPUO contains two blocks:

$$T^{ii'} = T_{[1]}^{ii'} \oplus T_{[2]}^{ii'}. \quad (\text{D4})$$

$T_{[1]}$ represents MPO O_1 and $T_{[2]}$ represents MPO O_2 (not necessarily unitary). $U = O_1 + O_2$.

The corresponding \mathbb{T} contains four blocks:

$$\begin{aligned} \mathbb{T}^{i, i''} &= \sum_{i'} T^{ii'} \otimes (T^{i'' i'})^* \\ &= \mathbb{T}_{[11]}^{i, i''} \oplus \mathbb{T}_{[12]}^{i, i''} \oplus \mathbb{T}_{[21]}^{i, i''} \oplus \mathbb{T}_{[22]}^{i, i''}. \end{aligned} \quad (\text{D5})$$

$\mathbb{T}_{[kk']}$ represent MPO $O_k O_k^\dagger$. Because \mathbb{T} represents $I \otimes I \otimes \dots \otimes I$, each of its blocks must also represent the same. Therefore,

$$O_1 O_1^\dagger = O_1 O_2^\dagger = O_2 O_1^\dagger = O_2 O_2^\dagger = I \otimes I \otimes \dots \otimes I. \quad (\text{D6})$$

That is, O_1 and O_2 represent the same unitary operator and there is no need for multiple blocks. In the following we will always assume that T is written in a canonical form with only one block. We will call this the single-block condition for MPUO.

With the MPUO representation defined for each symmetry operation, we now want to know how the representation changes when two or more operations are combined.

First let us consider what happens when U is combined with U^\dagger . As we discussed before, this is represented by \mathbb{T} which could contain multiple blocks $\lambda_k \delta_{i, i''} |k\rangle \langle k|$ in the canonical form. Correspondingly, the double tensor of T

$$E = \sum_{i, i'} T^{i, i'} \otimes (T^{i, i'})^* = \sum_i \mathbb{T}^{i, i} \quad (\text{D7})$$

has multiple eigenvectors $|k\rangle$ with corresponding eigenvalues λ_k .

Define the correlator between two sets of operator pairs $\{o_1^m, \tilde{o}_1^m\}$ and $\{o_2^n, \tilde{o}_2^n\}$ to be

$$\begin{aligned} (o_1, o_2)_U &= \sum_{mn} \text{Tr}(o_1^m o_2^n U \tilde{o}_1^m \tilde{o}_2^n U^\dagger) \\ &\quad - \left[\sum_m \text{Tr}(o_1^m U \tilde{o}_1^m U^\dagger) \right] \left[\sum_n \text{Tr}(o_2^n U \tilde{o}_2^n U^\dagger) \right]. \end{aligned} \quad (\text{D8})$$

On the one hand, written in terms of tensors, the correlator is expressed as

$$\begin{aligned} (o_1, o_2)_U &= \text{Tr}(E \dots E[o_1] \dots E[o_2] \dots E) \\ &\quad - \text{Tr}(E \dots E[o_1] \dots E) \text{Tr}(E \dots E[o_2] \dots E), \end{aligned} \quad (\text{D9})$$

where

$$\begin{aligned} E_{[o_1]} &= \sum_{m,i} (o_1^m)^{i_2,i_3} (\tilde{o}_1^m)^{i_4,i_1} T^{i_1,i_2} \otimes (T^{i_4,i_3})^*, \\ E_{[o_2]} &= \sum_{n,i} (o_2^n)^{i_2,i_3} (\tilde{o}_2^n)^{i_4,i_1} T^{i_1,i_2} \otimes (T^{i_4,i_3})^*. \end{aligned} \quad (\text{D10})$$

This is the same form as the correlation function of operators $o_1 = \sum_m o_1^m \otimes \tilde{o}_1^m$ and $o_2 = \sum_n o_2^n \otimes \tilde{o}_2^n$ in a matrix product state with double-tensor E . From our knowledge of MPS, we know that the correlator decays as $(\lambda_2/\lambda_1)^l$.

On the other hand, we consider for simplicity only unitaries U which preserve locality of operators exactly. That is, if o is supported on a finite number of sites, $U o U^\dagger$ is also supported on a finite number of sites, although the number may be larger. We do not consider the local operators with exponentially decaying tails.⁵² Under this restriction, it follows that, when $\{o_1^m, \tilde{o}_1^m\}$ and $\{o_2^n, \tilde{o}_2^n\}$ are far apart,

$$\begin{aligned} \sum_{mn} \text{Tr}(o_1^m o_2^n U \tilde{o}_1^m \tilde{o}_2^n U^\dagger) &= \sum_{mn} \text{Tr}(o_1^m o_2^n U \tilde{o}_1^m U U^\dagger \tilde{o}_2^n U^\dagger) \\ &= \sum_{mn} \text{Tr}(o_1^m U \tilde{o}_1^m U^\dagger) \otimes (o_2^n U \tilde{o}_2^n U^\dagger) \\ &= \sum_{mn} \text{Tr}(o_1^m U \tilde{o}_1^m U^\dagger) \text{Tr}(o_2^n), \end{aligned} \quad (\text{D11})$$

the correlator $(o_1, o_2)_U$ must be zero if the separation is large enough. Therefore, $\lambda_2 = 0$. E has only one eigenvector and \mathbb{T} has only one block in its canonical form.

Now we want to use this property to show that the single-block condition is stable under combinations of MPUOs. That is, if we start with two MPUOs represented by T^a and T^b with only one block in the canonical form, their combination

$$T_{\alpha\alpha',\beta\beta'}^{c,ii''} = \sum_{i'} T_{\alpha,\beta}^{a,ii'} T_{\alpha',\beta'}^{b,i'i''} \quad (\text{D12})$$

also has only one block in its canonical form. Of course, written as above, T^c is not necessarily in the canonical form. Note that the discussion in the previous paragraphs is actually on the special case where $T^{b,i'i} = (T^{a,i'i})^*$.

In order to see this, we take the double tensor of T^c

$$\begin{aligned} E^c &= \sum_{i,i''} T^{c,ii''} \otimes (T^{c,ii''})^* \\ &= \sum_{i,i''} \left(\sum_{i'_1} T^{a,ii'_1} \otimes T^{b,i'_1 i''} \right) \otimes \left(\sum_{i'_2} T^{a,ii'_2} \otimes T^{b,i'_2 i''} \right)^* \\ &= \sum_{i'_1, i'_2} \mathbb{T}^{a,i'_1 i'_2} \otimes \mathbb{T}^{b,i'_1 i'_2}. \end{aligned} \quad (\text{D13})$$

\mathbb{T}^a and \mathbb{T}^b both have one block in their canonical form. Denote the projection onto the blocks as P_a and P_b as

$$P_a = |\psi_{\alpha\bar{\alpha}}^a\rangle\langle\psi_{\beta\bar{\beta}}^a|, \quad P_b = |\psi_{\alpha'\bar{\alpha}'}^b\rangle\langle\psi_{\beta'\bar{\beta}'}^b|. \quad (\text{D14})$$

Being the only eigenvector of E^a and E^b , $|\psi_{\alpha\bar{\alpha}}^a\rangle$ and $|\psi_{\alpha'\bar{\alpha}'}^b\rangle$ are positive full rank if written as matrices $\Lambda_{\alpha,\bar{\alpha}}^a, \Lambda_{\alpha',\bar{\alpha}'}^b$. The only term that contributes to the trace of E^c is

$$(|\psi^a\rangle \otimes |\psi^b\rangle)(\langle\psi^a| \otimes \langle\psi^b|). \quad (\text{D15})$$

This is also true for any power of E^c .

This special property of E^c tells us that E^c has only a single nonzero eigenvalue. Suppose $E^c = \lambda_0 |0\rangle\langle 0| + M, |0\rangle$ is short for $|\psi^a\rangle \otimes |\psi^b\rangle$. $\text{Tr}(E^c) = \lambda_0$. Moreover, $\text{Tr}(E^c)^k = \lambda_0^k$. Because $\text{Tr}(E^c)^k = \sum_i (\lambda_i)^k$, it can be shown that $\lambda_i = 0 \forall i > 0$. The fact that E^c has a single eigenvalue in turn tells us that T^c contains only one block in its canonical form because, otherwise, E^c would have at least n^2 nonzero eigenvalues with n being the block number.

Therefore, we have shown that, if we start with the canonical single-blocked tensor representation of some unitary operators, the tensor obtained from their concatenation still has only one block in its canonical form and is hence single blocked. For single-blocked T we can always apply the procedure in Ref. 47 (also discussed in detail in Appendix C) to reduce it to a canonical form. If we have multiple ways to do the reduction, they must be equivalent. More specifically, projected onto the unique block, the reduction operation is unique up to phase (if the final canonical form is fixed, not up to gauge). This phase factor is going to play an important role in our study of SPT orders.

A similar reduction procedure applies when a matrix product unitary operator acts on a matrix product state. In particular, suppose $T^{i,i'}$ is an MPUO and A^i represents an MPS which is symmetric under it. Suppose that $T^{i,i'}$ and A^i are both in the canonical form and have only one block. Because $T^{i,i'}$ represents a symmetry of A^i ,

$$\tilde{A}^i = \sum_{i'} T^{i,i'} \otimes A^{i'} \quad (\text{D16})$$

represents the same matrix product state as A^i . Moreover, because A^i is short-range correlated and $T^{i,i'}$ does not increase correlation length, \tilde{A}^i is still short-range correlated and it also contains one block in its canonical form. However, note that $T^{i,i'}$ is a matrix and the inner dimension of \tilde{A}^i is in general larger than that of A^i . Therefore, \tilde{A}^i may no longer be in the canonical form. Some reduction procedure needs to be done to bring \tilde{A}^i back to the canonical form.

Suppose that P is the projection onto the single block in the canonical form of \tilde{A}^i . Due to the uniqueness of the canonical form of an MPS, P must be of the same dimension as A^i and $P \tilde{A}^i P$ must be equivalent to A^i up to an invertible transformation Q .^{47,48} That is,

$$A^i = Q P^\dagger \tilde{A}^i P Q^{-1}. \quad (\text{D17})$$

Denoting $V_r = P Q^{-1}$ and $V_l = Q P$, we get $A^i = V_l \tilde{A}^i V_r$. Moreover, $V_l V_r = I$, which is the identity on the inner dimensions of A^i . As Q is unique up to phase, V_l and V_r are unique on the single block of \tilde{A}^i up to a conjugate phase factor. With slight abuse of notation, we will denote V_r as V and V_l as V^\dagger and we have

$$A^i = V^\dagger \tilde{A}^i V. \quad (\text{D18})$$

- ¹X. G. Wen, *Phys. Rev. B* **40**, 7387 (1989).
- ²X. G. Wen and Q. Niu, *Phys. Rev. B* **41**, 9377 (1990).
- ³X. G. Wen, *Phys. Rev. B* **41**, 12838 (1990).
- ⁴X. G. Wen, *Phys. Rev. B* **43**, 11025 (1991).
- ⁵A. Kitaev and J. Preskill, *Phys. Rev. Lett.* **96**, 110404 (2006).
- ⁶M. Levin and X.-G. Wen, *Phys. Rev. Lett.* **96**, 110405 (2006).
- ⁷D. Arovas, J. R. Schrieffer, and F. Wilczek, *Phys. Rev. Lett.* **53**, 722 (1984).
- ⁸A. Kitaev, *Ann. Phys. (NY)* **321**, 2 (2006).
- ⁹M. A. Levin and X.-G. Wen, *Phys. Rev. B* **71**, 045110 (2005).
- ¹⁰X. Chen, Z.-C. Gu, and X.-G. Wen, *Phys. Rev. B* **82**, 155138 (2010).
- ¹¹D. C. Tsui, H. L. Stormer, and A. C. Gossard, *Phys. Rev. Lett.* **48**, 1559 (1982).
- ¹²R. B. Laughlin, *Phys. Rev. Lett.* **50**, 1395 (1983).
- ¹³N. Read and D. Green, *Phys. Rev. B* **61**, 10267 (2000).
- ¹⁴V. Gurarie and L. Radzihovsky, *Phys. Rev. B* **75**, 212509 (2007).
- ¹⁵N. Read and S. Sachdev, *Phys. Rev. Lett.* **66**, 1773 (1991).
- ¹⁶X. G. Wen, *Phys. Rev. B* **44**, 2664 (1991).
- ¹⁷R. Moessner and S. L. Sondhi, *Phys. Rev. Lett.* **86**, 1881 (2001).
- ¹⁸V. Kalmeyer and R. B. Laughlin, *Phys. Rev. Lett.* **59**, 2095 (1987).
- ¹⁹X. G. Wen, F. Wilczek, and A. Zee, *Phys. Rev. B* **39**, 11413 (1989).
- ²⁰F. D. M. Haldane, *Phys. Lett. A* **93**, 464 (1983).
- ²¹C. L. Kane and E. J. Mele, *Phys. Rev. Lett.* **95**, 226801 (2005).
- ²²B. A. Bernevig and S.-C. Zhang, *Phys. Rev. Lett.* **96**, 106802 (2006).
- ²³C. L. Kane and E. J. Mele, *Phys. Rev. Lett.* **95**, 146802 (2005).
- ²⁴J. E. Moore and L. Balents, *Phys. Rev. B* **75**, 121306(R) (2007).
- ²⁵L. Fu, C. L. Kane, and E. J. Mele, *Phys. Rev. Lett.* **98**, 106803 (2007).
- ²⁶X.-L. Qi, T. L. Hughes, and S.-C. Zhang, *Phys. Rev. B* **78**, 195424 (2008).
- ²⁷T. Kennedy, *J. Phys. Condens. Matter* **2**, 5737 (1990).
- ²⁸X. Chen, Z.-C. Gu, and X.-G. Wen, *Phys. Rev. B* **83**, 035107 (2011).
- ²⁹N. Schuch, D. Perez-Garcia, and J. I. Cirac, e-print [arXiv:1010.3732v2](https://arxiv.org/abs/1010.3732v2) (to be published).
- ³⁰L. Fidkowski and A. Kitaev, *Phys. Rev. B* **83**, 075103 (2011).
- ³¹A. M. Turner, F. Pollmann, and E. Berg, *Phys. Rev. B* **83**, 075102 (2011).
- ³²X. Chen, Z.-C. Gu, and X.-G. Wen, e-print [arXiv:1103.3323](https://arxiv.org/abs/1103.3323) (to be published).
- ³³X. G. Wen and A. Zee, *Phys. Rev. B* **46**, 2290 (1992).
- ³⁴A. Y. Kitaev, *Ann. Phys.* **303**, 2 (2003).
- ³⁵Z.-C. Gu, Z. Wang, and X.-G. Wen (2010), e-print [arXiv:1010.1517](https://arxiv.org/abs/1010.1517) (to be published).
- ³⁶A. P. Schnyder, S. Ryu, A. Furusaki, and A. W. W. Ludwig, *Phys. Rev. B* **78**, 195125 (2008).
- ³⁷S. Ryu, A. P. Schnyder, A. Furusaki, and A. W. W. Ludwig, *New J. Phys.* **12**, 065010 (2010).
- ³⁸A. Kitaev, *AIP Conf. Proc.* **1134**, 22 (2009).
- ³⁹Recently, there have been several proposals of “fractional topological insulators,”^{53–56} which incorporate interaction effects into topological insulators and find topologically ordered phases. However, these phases all have intrinsic topological order and does not belong to SPT phases discussed here.
- ⁴⁰X. Chen, Z.-C. Gu, Z.-X. Liu, and X.-G. Wen, e-print [arXiv:1106.4772](https://arxiv.org/abs/1106.4772) (to be published).
- ⁴¹J. Wess and B. Zumino, *Phys. Lett. B* **37**, 95 (1971).
- ⁴²E. Witten, *Nucl. Phys. B* **223**, 422 (1983).
- ⁴³The $(d + 1)$ -cohomology group of $Z_2\mathcal{H}^{d+1}(G, U(1))$ is trivial for odd d and is a Z_2 group for even d .
- ⁴⁴B. Pirvu, V. Murg, J. I. Cirac, and F. Verstraete, *New J. Phys.* **12**, 025012 (2010).
- ⁴⁵The mapping actually reduces $T(CZX, CZX)$ to $-T(I)$. But this is not a problem because we can redefine $\tilde{T}(CZX) = iT(CZX)$ and the extra minus sign would disappear.
- ⁴⁶D. Perez-Garcia, F. Verstraete, M. M. Wolf, and J. I. Cirac, *Quantum Inf. Comput.* **7**, 401 (2007).
- ⁴⁷D. Pérez-García, M. M. Wolf, M. Sanz, F. Verstraete, and J. I. Cirac, *Phys. Rev. Lett.* **100**, 167202 (2008).
- ⁴⁸D. Perez-Garcia, F. Verstraete, J. I. Cirac, and M. M. Wolf, *Quantum Inf. Comput.* **8**, 0650 (2008).
- ⁴⁹D. Perez-Garcia, M. Sanz, C. E. Gonzalez-Guillen, M. M. Wolf, and J. I. Cirac, *New J. Phys.* **12**, 025010 (2010).
- ⁵⁰N. Schuch, I. Cirac, and D. Perez-Garcia, *Ann. Phys.* **325**, 2153 (2010).
- ⁵¹This is a reasonable restriction because we want to study systems at fixed point where the correlation length in the bulk is zero. Any exactly local operator in the bulk becomes an exactly local effective operator on the boundary.
- ⁵²M. Fannes, B. Nachtergaele, and R. Werner, *Commun. Math. Phys.* **144**, 443 (1992).
- ⁵³M. Levin and A. Stern, *Phys. Rev. Lett.* **103**, 196803 (2009).
- ⁵⁴B. Swingle, M. Barkeshli, J. McGreevy, and T. Senthil, *Phys. Rev. B* **83**, 195139 (2011); e-print [arXiv:1005.1076](https://arxiv.org/abs/1005.1076).
- ⁵⁵J. Maciejko, X.-L. Qi, A. Karch, and S.-C. Zhang, *Phys. Rev. Lett.* **105**, 246809 (2010).
- ⁵⁶M. Levin, F. J. Burnell, M. Koch-Janusz, and A. Stern, e-print [arXiv:1108.4954](https://arxiv.org/abs/1108.4954) (to be published).