

MIT Open Access Articles

FEDERATED LEARNING FRAMEWORK FOR NLP IN HEALTHCARE: ASSESSING HOSPITAL READMISSION USING ELECTRONIC HEALTH RECORDS

The MIT Faculty has made this article openly available. *Please share* how this access benefits you. Your story matters.

Citation: Nalawade, Sahil, Samineni, Soujanya, Chowdhury, Alex, Feng, Ling, Umeton, Renato et al. 2023. "FEDERATED LEARNING FRAMEWORK FOR NLP IN HEALTHCARE: ASSESSING HOSPITAL READMISSION USING ELECTRONIC HEALTH RECORDS." Conference Poster at Bio-IT World, Boston, 2023 (May).

As Published: https://www.bio-itworldexpo.com/poster-presentations

Persistent URL: https://hdl.handle.net/1721.1/151725

Version: Author's final manuscript: final author's manuscript post peer review, without publisher's formatting or copy editing

Terms of Use: Article is made available in accordance with the publisher's policy and may be subject to US copyright law. Please refer to the publisher's site for terms of use.



Bio-IT World, Boston, May 15-18, 2023

FEDERATED LEARNING FRAMEWORK FOR NLP IN HEALTHCARE: ASSESSING HOSPITAL READMISSION USING ELECTRONIC HEALTH RECORDS



Sahil Nalawade¹, MS, Soujanya Samineni¹, MS, Alex Chowdhury¹, MS, Ling Feng¹, MS, Renato Umeton^{1,2,3,4}, PhD, Michael Rosenthal⁵⁻⁷, MD, PhD



1 AI Operations and Data Science Services, Dana-Farber Cancer Institute, Boston, MA, 2 Massachusetts Institute of Technology, Boston, MA, 3 Harvard TH, Chan School of Public Health, 4 Weill Cornell Medical, 3 Devartment of Radiology, Dana-Farber Cancer Institute, Boston, MA, 6 Denartment of Radiology, Briphanan and Women's Hospital, Boston, MA, 7 Harvard Medical School, Cambridge, MA,

OBJECTIVE

- The development of an NLP-based federated learning model for clinical risk prediction task is proposed as a solution to improve the accuracy an
- This model will be trained on locally stored clinical data at different healthcare institutions. Federated learning approach will be used for model
- training and testing to maintain patient privacy. By leveraging the power of NLP and the distributed nature of federated learning, this model has the potential to significantly enhance clinical risk prediction by leveraging diverse datasets while also preserving patier privacy

BACKGROUND

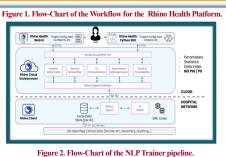
- Large language models have shown strong performance on various tasks including natural language understanding, natural language inference, named entity recognition and question answering (1-3). Pre-trained language models are used for the tasks as it helps in faster onvergence.
- While their performance is typically strong, a major bottleneck for training large language models is the need for large datasets, which are expensive and time-consuming to gather and annotate. For certain data modalities, such as electronic health records and finance datasets, this problem is exacerbated due to restrictions and privacy concerns (4).
- >We propose a federated training framework for language models, which uses pre-trained models for training on datasets held at each institution, which helps in data privacy and helps in distributed learning. This approach of distributed learning improves convergence speed and offers results comparable to centralized training.

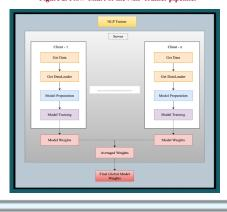
METHODS

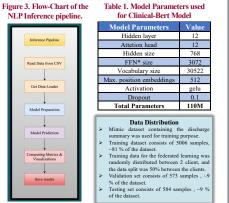
- We use the Medical Information Mart for Intensive Care III (mimic-III) dataset for predicting patient readmission. It consists of ~58 K electronic health records from ~38K patients in the intensive care unit between 2001 to 2012 (5). We used patient discharge notes for training. We split the discharge data into 3 subsets depending on the length of stay i.e., discharge notes at a days, 2 days and at end of stay.
- Pre-trained ClinicalBERT Model was used to predict patient readmission (6) The pretrained ClinicalBERT model weights encode information on clinical language. In order to adapt this model to our task, we perform model fine-tuning on the given task of patient readmission. The pretrained model
- tuning on the given task of patient readmission. The pretrained model requires less data for model convergence. Eine-tuning model weights on the similar task achieves better results than training a given model from scratch. The model takes patient clinical notes as input and outputs the patient's risk of readmission within 30-days. Model parameters are fine-tuned to maximize log-likelihood of this binary classifier. Final prediction for patient readmission was obtained by thresholding (> 0.5) output probability maps. Data is prepresented as follows:
- > Data is preprocessed as follows: a) words were converted to lowercase

- a) words were converted to towercase b) line breaks were removed c) special characters were removed d)sentence detection via SpaCy is used to segment notes
- e) rule-based modifications of special cases are made (e.g., M.D. replaced with MD, removing decimal-based numbers, replacing medication details) Rhino Health platform was used for all federated training and inference (7)
- Rhino Health uses Nvidia Flare platform for the federated distributed architecture. This helps in bringing the benefits of Nvidia's architecture and Rhino Health's platform for an effective federated pipeline for the task of patient readmission (8-10).

WORKFLOW





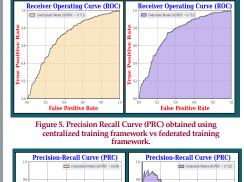


Models Metrics ntralized Model lerated Model 65.75% Accuracy 69 86% 64.29% 69.76% F-1 Score Senstitivity 62.07% 70.00% Specificity 69.39% 70.00% PPV 66 67% 69 52% NPV 64.97% 70.21% AUROC 0.71 0.75 AUPRC 0.66 0.72 > All results were obtained from the held-out testing set which was used to All results were obtained from the neuropa testing are much may also be evaluate both training frameworks. AUROC value for the ClinicalBert model using centralized training was 0.71 AUROC value for the ClinicalBert model using federated training with 2 clients was 0.75 > AUPRC value for the federated model was better compared to the centralized model by 0.6. F-1 score, accuracy, sensitivity and specificity for the centralized model was 64.29%, 65.75%, 62.07%, and 69.39% and for federated model was 69.76%, 69.86%, 70.00%, and 70.00% respectively. Figure 4. Receiver Operating Characteristic (ROC) curve obtained using centralized training framework vs federated training framework.

RESULTS

Table 2. Results obtained from centralized training

framework vs federated training framework.





CONCLUSIONS

- This work demonstrates the use of federated learning for training large language models on decentralized datasets across multiple hospitals or medical institutions.
- FL pipelines that leverage data from multiple hospitals will allow researchers to train more robust AI models that generalize to different
- patient demographics and have less bias. > The advantage of our approach was use of limited resource (patient)
- data and gpu's) for federated training and preserving data privacy for training and inference purpose, which is a key for medical institutions. All FL is done in a decentralized fashion, allowing hospitals to train stronger models while mitigating privacy concerns.

REFERENCES

I. K. Clark et al., "Electra: Pre-training text encoders as discriminators rather than generators," arXiv preprint arXiv:2003.10555 (2020).
J. DeWin et al., "Part: Re-training of deep bidirectional transformers for language understanding," arXiv preprint arXiv:1800.0005 (2018).
S. V. Tant et al., ""Electrate Hearing meets pre-training," ACM Transactions on Intelligent Systems and Eednology (ITSI) 12(4), 1-36 (2022).
A. Radified et al., "Imanege models are unsepervised multitask learners," OpenAI blog 1(8), 9 (2019).
S. A. E. Melmon et al., "MMRC Hill, a fuely accessible critical care database," Scientific data 5(1), 1-9 (2016).
K. E. Bythers, "Bitm Health Basics 55 Million to Improve AI Workflows in Healthcare Using Federated Learning," NMS Brainging News (2021).
S. Degonet et al., "Federated Learning for predicting clinical tores and predicting heapting federated Learning," ALM Stranget and Action 2(201).
S. H. R. Roth et al., "NUMAS 12(202).
H. R. Roth et al., "NUMA FLARE: Federated Learning from Simulation to Real-World," arXiv preprint arXiv:2210.1032 (2022). 27(10), 1735-1743 (2021).
9.1 H. Roth et al., "NVDIA FLARE: Federated Learning from Simulation to Real-World," arXiv preprin arXiv:2210.13291 (2022).
10.D Wit et al., "E109 Multi-center study of a deep learning model for intracranial aneurysm detection in compute tomography mgiography," British Medical Journal Publishing Group (2022).

ACKNOWLEDGMENTS

We would like to thank Alex Tonetti, M.S., Tal Einat, M.S., and Malhar Patel. M.D. from Rhino Health Team for their continuous support for this project.

CONTACTS

Sahil Nalawade sahil nalawade@dfci.harvard.edu AI ML Scientist II Dana-Farber Cancer Institute

Soujanya Samineni Soujanya_Samineni@dfci.harvard.edu Sr. Machine Learning Engineer Dana-Farber Cancer Institute