PSFC/JA-10-27

Impeding hohlraum plasma stagnation in inertial-confinement fusion

C. K. Li¹, F. H. Séguin¹, J. A. Frenje¹, M. J. Rosenberg¹, H. G. Rinderknecht¹ A. B. Zylstra¹, R. D. Petrasso¹,
P. A. Amendt², O. L. Landen², A. J. Mackinnon², R. P. J. Town², S. C. Wilks², R. Betti³, D. D. Meyerhofer³, J. M. Soures³, J. Hund⁴, J. D. Kilkeny⁴ and A. Nikroo⁴

¹Plasma Science and Fusion Center, Massachusetts Institute of Technology, Cambridge, MA 02139, USA.
²Lawrence Livermore National Laboratory, Livermore, CA 94550, USA.
³Laboratory for Laser Energetics, University of Rochester, Rochester, NY 14623, USA.
⁴General Atomics, San Diego, CA 92186, USA

1 December 2010

Plasma Science and Fusion Center Massachusetts Institute of Technology Cambridge, MA 02139 USA

The work was performed at the LLE National Laser User's Facility (NLUF), and was supported in part by US DOE (DE-FG52-07NA28059 and DE-FG52-06N826203), LLNL (B543881 and LDRD-ER 898988), and LLE (414090-G), The Fusion Science Center at University of Rochester (412761-G).

Submitted to Physical Review Letters

Impeding hohlraum plasma stagnation in inertial-confinement fusion

C. K. Li¹, F. H. Séguin¹, J. A. Frenje¹, M. J. Rosenberg¹, H. G. Rinderknecht¹ A. B. Zylstra¹,

R. D. Petrasso¹, P. A. Amendt², O. L. Landen², A. J. Mackinnon², R. P. J. Town², S. C. Wilks²,

R. Betti³, D. D. Meyerhofer³, J. M. Soures³, J. Hund⁴, J. D. Kilkeny⁴ and A. Nikroo⁴

¹Plasma Science and Fusion Center, Massachusetts Institute of Technology, Cambridge, Massachusetts 02139, USA

³Laboratory for Laser Energetics, University of Rochester, Rochester, New York 14623, USA

⁴General Atomics, San Diego, California, 92186 USA

This Letter reports the first time-gated proton radiography of the spatial structure and temporal evolution of how the fill gas compresses the wall blow-off, inhibits plasma jet formation, and impedes plasma stagnation in the hohlraum interior. Interpenetration of the two materials occurs due to the classical Rayleigh-Taylor instability as the lighter, decelerating ionized fill gas pushes against the heavier, expanding gold wall blow-off. The important roles of spontaneously generated electric and magnetic fields in the hohlraum dynamics and capsule implosion are demonstrated. The heat flux is shown to rapidly convect the magnetic field due to the Nernst effect. This experiment provides novel physics insight into the effects of fill gas on x-ray-driven implosions, and will have important impact on the ongoing ignition experiments at the National Ignition Facility.

PACS numbers: 52.38.Fz, 52.30.-q, 52.57.-z, 52.50.Jm

The symmetry requirements for achieving ignition are fundamental and impose strict constraints in inertialconfinement fusion (ICF) [1-7]. The tolerable drive asymmetry of an implosion, in a time-integrated sense, is less than 1-2% and depends on the ignition margin [3,4]. In the indirect-drive approach to ICF, low-mode-number implosion asymmetries are a major concern because the quasi-uniform hohlraum radiation field provides drive with minimal high-mode-number non-uniformities [3-8]. An example of such an asymmetry would be a time integrated P2 (2nd-order Legendre Polynomial) nonuniformity that could lead to different radial velocities and densities at pole and equator, converting less kinetic energy into the internal energy and resulting in a higher drive energy required for ignition.

The high-Z plasma from the wall blow-off [usually gold (Au) or uranium], which causes motion of the laser absorption region and alters the spatial distributions of x-ray energy sources and sinks, has been shown to cause low-mode-number implosion asymmetries [3-8]. The blow-off quickly fills the interior of an initially empty (optically thin) hohlraum, leading to early on-axis plasma stagnation [3-8]. The stagnated plasma has high pressure and can asymmetrically compress the capsule.

To achieve required drive symmetry, the motion of the laser-deposition (x-ray emission) region must be minimized. Two approaches that have been proposed are to over-coat a hohlraum wall surface with low-Z liner and to fill a hohlraum interior with low-Z gas [4]. Neither the liner nor the fill gas stops the wall blow-off, but they displace the low-density plasmas. In the first approach, plasma jets are formed due to the interaction of pairs of adjacent, expanding plumes of low-Z liner blow-off [4,9]. The radially moving jets are supersonic and quickly stagnate at the hohlraum interior, resulting in asymmetries in both drive and the capsule implosion. The ignition campaign at the National Ignition Facility (NIF) currently adopts the second approach [3-7]. Hohlraums are filled with helium-4 gas [6] at a pressure ~ 0.4 atm (when fully ionized, $n_e \sim 0.04 n_{crit.}$, the critical electron density for 0.35-µm laser light). The gas is contained with thin polyimide windows over the laser entrance holes (LEHs).

This Letter presents the first proton radiography

observations of the effects of gas fill on impeding the hohlraum plasma stagnation. The experiments, illustrated schematically in Fig.1a, were performed at the OMEGA Laser Facility [10]. Radiographic images were made with 15-MeV protons at various implosion times through the LEH [9,11]. Figure 1 shows two different types of images: proton fluence versus position (Fig. 1b) and proton mean energy versus position (Fig. 1c). The proton fluence piles up in the gaps between the two expanding plasma plumes and in the region between the imploding capsule and the expanding plasmas, forming a 5-prong, asterisk-like pattern that is a consequence of the OMEGA laser beam distribution [9,11]. Contrary to earlier experiments that showed a deficit in proton fluence in these regions for vacuum hohlraums [9,11], this fluence surplus suggests that no high-density plasma jets were formed. The fill gas along the laser beam path is fully ionized. The interfaces between the gas plasma and the Au wall blow-off are constrained near the wall surface (Fig. 1b, indicated by the open arrows). Figure 2 shows the measured Au-wall plasma-fill gas interface radius as a function of time compared with the sound speed $[C_s \propto$ $(ZT_em_i^{-1})^{1/2}$ that sets the scale for hydrodynamic rarefaction expansion in vacuum [11,12]. The expansion speed of the Au blow-off is estimated to be ~ $(2.1\pm$ $(0.3) \times 10^7$ cm s⁻¹, which is slower than $C_s \sim 2.5 \times 10^7$ cm s⁻¹, indicating that the wall blow-off expansion has been compressed by the fill gas [13]. These measurements show that the fill gas impedes the wall plasma expansion.

An additional interface appears in the region around the imploding capsule (1.65 ns, Fig. 1b). It is identified as the interface between the capsule CH ablation and the fill gas plasma. Because the implosion is nearing the deceleration phase, with the typical implosion velocity, $v_{imp} \ [\propto I_{15}^{-1/8} ln(m_0/m)] \sim 2-3 \times 10^7 \text{ cm s}^{-1}$ and velocity of outward-moving ablated capsule material $v_{abl} \ [\propto I_{15}^{-9/40}] \sim C_s$, the capsule is expected to be essentially unaffected by the pressure generated in this region [4].

While the proton fluence shows large variations (Fig. 1b), the proton energy shows less variation (Fig. 1c) until later times (1.65 ns). This suggests that the trajectories of these backlighting protons have been largely affected by fields around the capsule and not by proton scattering in

²Lawrence Livermore National Laboratory, Livermore, California 94550 USA

the plasma, because Coulomb interactions are always accompanied by energy loss [9,14].

To explore the mechanism for forming such a unique spatial (fluence) structure and its effects on impeding the hohlraum wall plasma expansion and drive dynamics, experiments were performed with solid, spherical CH targets driven in both gas-filled Au hohlraums and CHlined vacuum Au hohlraums (Fig. 3). The two images show related asterisk-like structures (with spokes in the gaps between pairs of expanding plasma plumes) but with

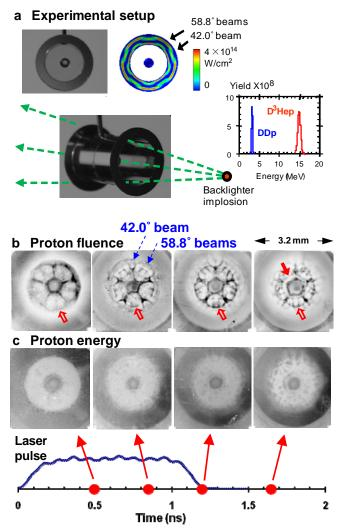


FIG. 1. (Color) (a) Experimental setup. The two photos show an Au hohlraum filled with ~ 0.4-atm neopentane gas (C_5H_{12}) and containing a CH capsule (30-µm-thick plastic shell of diameter 550 µm, either empty or filled with 50 atm H₂ gas). A proton backlighter (imploded D³Hefilled thin-glass-shell capsule driven by 30-OMEGA laser beams [20]) is typically 1 cm from the hohlraum center and has the illustrated monoenergetic spectra from the reactions $D^{+3}He \rightarrow \alpha + p$ (14.7MeV) and $D+D\rightarrow T+p$ (3.0MeV), recorded with CR39 detector. The hohlraums had 30-µm-thick gold walls, 100% LEH, 2.4-mm diameter, and 3.8-mm length. The hohlraum was driven by 30 laser beams with a wavelength of 0.351 μm and total laser energy ~11 kJ in a 1-ns square pulse. The laser beams had full spatial and temporal smoothing [21]. Radiographic images of proton fluence (b) and energy (c) taken with 15-MeV $D^{3}He$ protons (the particle energy are slightly upshifted from their birth energy due to the capsule positive charging) at various implosion times. Within each image, darker means higher proton fluence (b) or lower proton energy (c). The open arrows in (b) point to the interfaces between the Au wall blow-off and gas plasmas. For the image at 1.65 ns, the solid arrow points to the interface between the capsule ablator and gas plasma.

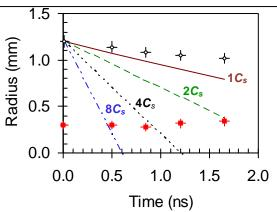


FIG. 2. (Color) Measured interfaces between the Au wall blow-off and the gas plasma (open diamonds), and between the capsule and the gas plasma (solid squares), are compared to motion at multiples of the sound speed. The boundary position showing at ~ 0.5 ns suggests that the hot regions of the gas plasma have reached the surface of an imploding capsule at a fast speed (~ 8*C*_s). The uncertainties for sampling times were ~ 90 ps (the backlighter burn duration) while for the radius they were ~10% (the variation in image circularity). Linear fit yields the expansion speed $v \approx (2.1\pm0.3) \times 10^7$ cm s⁻¹ (reduced $\chi^2 = 0.662$)

opposite proton fluence distributions: protons were focused into the gaps (high-fluence spokes) for the gas-filled hohlraum (Fig. 3a) but were deflected away from the spokes in the CH-lined vacuum hohlraum (Fig. 3b). The role of a spontaneously generated magnetic (B) field in these interactions can be excluded by symmetry since the toroidal B-field topology around the laser spots [14] cannot result in such azimuthal proton deflections [9]. Lateral electric (E) fields [16,17] associated with azimuthally oriented electron pressure gradients (∇P_e) in the plasma plumes and in the radial plasma jets, $E = -\nabla P_e / e n_e$, may be the source of these deflections. Another physical mechanism that could explain the deflection near the capsule before 0.5 ns is the *E* field associated with a supersonic heat front generated by the laser-heated gas channels that are in close proximity to the capsule. Work is in progress to quantitatively assess the relative importance of this mechanism in the generation of such a field. Since Figs. 3a and 3b show opposite deflections, E must have pointed in opposite directions.

As illustrated in the cartoon in Fig. 3a for the gasfilled hohlraum, the high plasma pressure should have resulted from an increase of temperature inside the plasma plume and ionized gas [18]. The steep ∇P_e results in strong E fields that point laterally away from the plumes, deflecting the backlighting protons into the gaps between pairs of approaching plasma plumes. For these underdense gas plasmas (~ 0.04 n_{crit}), the rapidly rising plasma temperature in the region where the laser passes does not result from continuous laser heating but it is a consequence of the inhibition of heat flow due to the selfgenerated megaGauss B field [8,9,11], because the electron thermal transport is reduced by a factor of $(1+\omega_{ce}^2\tau^2)^{-1}$, where ω_{ce} is the electron gyro frequency and τ is the collision time [16]. Including the contribution from magnetized window plasma, the Hall parameter $\omega_{ce}\tau$ is ~ 10 (ref. 8). Eventually, the combination of inverse bremsstrahlung absorption in Au wall and electron conduction establishes a near equilibrium plasma

conditions in laser propagation channel, and the quasi pressure balance leads to continuous plasma heating and temperature increase [4].

The spontaneous B field is generated initially at the hohlraum wall due to nonparallel density and temperature gradients ($\nabla n_e \times \nabla T_e$). Based on the proton deflection feature, the data (Fig. 1b) show that the plasma temperatures were high [18] even at the earlier time (~ 0.5 ns) for the fully ionized, low-Z gas plasma whose front boundary already reached the surface of the imploding capsule within the region of the laser beam propagation channel, indicating that inhibition of heat flow by fields must have taken place at an earlier time. This suggests that the transport of the field was much faster than the plasma expansion speed that carries the "frozen in" field with $[\nabla \times (\mathbf{v} \times \mathbf{B})]$. The fluid velocity \mathbf{v} (< C_s) is too slow to explain the rapid gas plasma temperature increase at the earlier times (Figs. 1, 2 and 3). Such a non-local field transport must have resulted from the convection of Bfield with heat flux associated with "faster" electrons due to the Nernst effect ($\propto \beta \Delta \mathbf{b} \times \nabla T_e$, i.e. the current flow is driven perpendicular to a *B* field and ∇T_e ; where $\boldsymbol{b} = \boldsymbol{B}B^{-1}$ and β_{\wedge} is the thermoelectric coefficient perpendicular to the B field and temperature gradient) [17,19]. The velocity of convection of the B field in this transport mechanism is approximately $\mathbf{v}_{\rm N} \approx 2\mathbf{q}_e (5n_e T_e)^{-1}$, where $\mathbf{q}_e = \kappa_{\perp} \nabla T_e$ is the electron heat flux and κ_{\perp} is the thermal conductivity. Using the data from Figs. 1b and 2 (the position of the boundary of the gas plasma that reached the surface of an imploding capsule), a rough estimate indicates that the lower limit for the *B*-field convection speed is $v_{\rm N} \sim 8C_s$, suggesting that the field transport (convection) by heat flux is about one order of magnitude faster than the plasma expansion ($v_{\rm N} \sim 10v$). The physical process of the B field generation, evolution and dissipation $[\nabla \times (D_m \nabla \times B)]$ is described by Faraday's law in a plasma as [16,17]

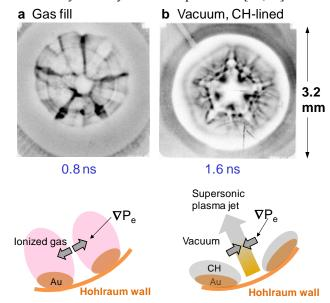


FIG. 3. (Color) The proton fluence distributions are showing surplus in the regions between the pairs of expanding plasma plumes in a gasfilled, Au hohlraum (a) but showing deficit in a CH-lined, vacuum Au hohlraum (b), indicating opposing directions of the self-generated electric fields as illustrated schematically by the corresponding cartoons.

$$\frac{\partial \boldsymbol{B}}{\partial t} \approx -\frac{\nabla n_e \times \nabla T_e}{e n_e} + \nabla \times (\boldsymbol{v} \times \boldsymbol{B}) - \nabla \times (D_m \nabla \times \boldsymbol{B}) - \frac{\nabla \times \boldsymbol{R}}{e n_e} \quad , \quad (1)$$

where D_m is magnetic diffusion coefficient and

R

$$=\frac{(\alpha_{\perp} \boldsymbol{J}_{\perp} + \alpha_{\wedge} \boldsymbol{J} \times \boldsymbol{b})}{en_{e}} + \beta_{\perp} \nabla_{\perp} T_{e} - \beta_{\wedge} \boldsymbol{b} \times \nabla T_{e}$$
(2)

is the contribution of electron thermal and friction forces [16,17,19]. The data suggest that the Nernst effect is responsible for the rapid *B* field transport, which is shown to play an important role in observed rapid gas plasma temperature increase.

The behavior and dynamics are different in the laserirradiated CH-lined, Au vacuum hohlraum (Fig. 3b). Although the ablated CH wall helps to compress the Au blow-off, radially moving CH plasma jets are generated with the Au blow-off trailing [9]. This process is initiated by the CH liner ablating from the wall, which subsequently expands with the continual arrival of wall blow-off into the region between the two adjacent expanding plumes. These plasmas collide with one another, leading to the formation of the dense plasma spokes that are redirected radially and move towards the hohlraum interior. The steep ∇P_e around the jets results in radial E fields that deflect the imaging protons away from the jets and leads to the asterisk-like spoke structure in the fluence images (Fig. 3b). The inward jets travel with supersonic speed (~ $4C_s$) generating an early-time stagnation pressure that affects capsule implosion symmetry and dynamics [9], a phenomenon also observed in the pure vacuum Au hohlraum-driven experiments [11].

The widths of the spokes in the images can be used with the imaging geometry to estimate the field $\int E \times d\ell \sim$ 3×10^5 V (where $d\ell$ is the differential path length along the proton trajectory through the field area) [9]. A scale length of ~ 0.1 cm (~ laser spot width) for the field in a jet spoke implies $E \sim 3 \times 10^6$ V cm⁻¹.

To further study the dynamics of the interface and its effect on impeding the plasma stagnation, capsule implosions were performed with a denser hohlraum gas fill (~ 1 atm, C_5H_{12}) at two sampling times (Fig. 4). A relatively smooth interface appears between the expanding wall blow-off and the ionized fill gas at 0.8 ns, while chaotic spatial structure and interface interpenetration are evident at 1.6 ns. This interpenetration is caused by hydrodynamic instabilities. The surface perturbations that are seeded at the plume front can be amplified by the classical Rayleigh-Taylor (RT) instability occurring at the interface of the lighter, decelerating, ionized gas plasma and the heavier, expanding Au blow-off [4]. This instability has a growth rate [4] $\gamma_{\rm RT} \approx (2\pi A_t a k)^{1/2}$, where *a* is the acceleration, ~ 10¹⁶ cm s⁻² estimated from Fig. 1b; $k = m(2\pi r)^{-1}$ is the perturbation wave number. As an example, for a mode number $m \sim 50$ at half the hohlraum radius $r \sim 0.5 \times 0.12$ cm, $k \sim 130$ cm⁻¹; and $A_t = (\rho_2 - \rho_1)/(1 + \rho_2 - \rho_1)/(1 + \rho_2)/(1 + \rho_2$ $(\rho_2 + \rho_1)$ is the Atwood number at the interface. For ~ 0.1 n_{crit} the gas fill plasma has $\rho_1 \approx 3 \text{ mg cm}^{-3}$ while the Au plasma has a $\rho_2 \approx 10 \text{ mg cm}^{-3}$; thus $A_t \approx 0.54$. A rough estimate gives $\gamma_{RT} \sim 2.7 \times 10^9 \text{ s}^{-1}$ and a perturbation grows by a factor of ~15 in a period of 1 ns. A similar interaction

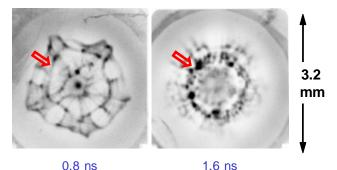
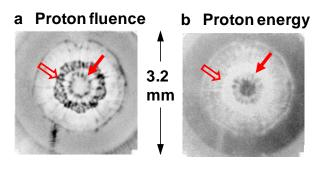


FIG. 4 (Color online) Proton fluence images of capsule implosions driven by gas-filled hohlraums. The open arrows point to interfaces between Au wall blow-off and gas plasma. A relatively smooth interface appears between the expanding wall blow-off and the ionized fill gas at time 0.8 ns, while chaotic spatial structure and interface interpenetration are evident at time 1.6 ns. The fluence surplus inside the imploding capsule (0.8 ns) resulted from self-generated radial *E* fields [22,23].

process occurred between the ablated capsule plasma and the gas plasma. The consequence is a reduced benefit of the gas fill because the enhanced interpenetration (or mixing) between the Au blow-off and the gas plasma leads to high-Z material stagnating earlier in the hohlraum interior. This effect does not appear to be severe because it happens during the coasting phase when the capsule implosion moves at a speed, v_{imp} , that is comparable to, or even faster than, the outward ablation speed (~ C_s). At this time the high-Z blow-off should be sonically decoupled from the imploding capsule.

To explore the role of the CH windows in impeding the plasma stagnation, capsule implosions driven by vacuum hohlraums with a CH window on both LEHs were performed. This is an important issue because when laser beams pass through the LEHs, the CH windows are immediately evaporated, ionized and magnetized. The high pressure, low-Z window plasma will rapidly flow into the hohlraum interior, filling it and altering the wall blow-off dynamics and impeding the plasma stagnation, like the gas fill does. The spontaneous B fields will convect with the flowing window plasma and inhibit electron thermal conduction, further increasing the plasma temperature [16,17,19] and impeding the motion of the wall blow-off. Figure 5 shows radiographic images taken while the drive laser was on. Due to the inflow of CH window plasma, no plasma jets formed and the wall blowoff was contained radially. More protons deflected in the radial direction than in the lateral directions of the radial expanding plume. This is because $|L_T| > |L_n|$, where $L_T = T_e(\nabla T_e)^{-1}$ and $L_n = n_e(\nabla n_e)^{-1}$ are the temperature and density scale lengths, respectively, and $E \approx |E_r + E_\theta| \propto n_e^{-1}$ $\nabla P_e \sim T_e |L_n^{-1} + L_T^{-1}|$, leading to $|E_r| > |E_\theta|$.

In summary, we have performed the first time-gated proton radiography of the spatial structure and temporal evolution of how the fill gas compresses the wall blow-off, inhibits plasma jet formation, and impedes plasma stagnation in the hohlraum interior. We have shown the plasma interpenetrate due to the classical Rayleigh-Taylor instabilities occurs as the lighter, decelerating ionized fill gas pushes against the heavier, expanding gold wall blowoff. The important roles of spontaneously generated *E* and



0.8 ns

FIG. 5. (Color online) Images of proton fluence (a) and energy (b) from a solid CH sphere driven by a vacuum Au hohlraum with polyimide windows. The open (solid) arrows point the interfaces between the Au wall blow-off and gas plasma (between the capsule ablation and gas plasma).

B fields in the hohlraum dynamics and capsule implosion have been demonstrated. The heat flux is shown to rapidly convect the B field due to the Nernst effect. This experiment provides novel physics insight into the effects of fill gas on x-ray-driven implosions, and will have important impact on the ignition experiments at the NIF.

This work was supported in part by US DOE and LLE National Laser User's Facility (DE-FG52-07NA28059 and DE-FG03-03SF22691), LLNL (B543881 and LDRD-08-ER-062), LLE (414090-G), FSC (412761-G), and General Atomics (DE-AC52- 06NA 27279). A. B. Zylstra is supported by the Stewardship Science Graduate Fellowship (DE-FC52-08NA28752).

- [1] J. Nuckolls et al., Nature 239, 139 (1972).
- [2] R. L. McCrory et al., Nature 335, 225 (1989).
- [3] S. W. Haan et al., Phys. Plasmas 2, 2480 (1995).
- [4] J. D. Lindl, Inertial Confinement Fusion (Springer, NY 1999).
- [5] S. Atzeni and J. Meyer-Ter-Vehn, *The Physics of Inertial Fusion* (Clarendon, Oxford, 2004).
- [6] S. H. Glenzer *al.*, *Science* **327**, 1228 (2010).
- [7] O. L. Landen *et al.*, *Phys. Plasmas* **17**, 056301 (2010).
- [8] S. H. Glenzer *et al.*, *Phys. Plasmas* **6**, 2117 (1999).
- [9] C. K. Li *et al.*, *Science* **327**, 1231 (2010).
- [10] J. M. Soures *et al.*, *Phys. Plasmas* **3**, 2108 (1996).
- [11] C. K. Li *et al.*, *Phys. Rev. Lett.* **102**, 205001 (2009).
- [12] R. P. Drake, High-energy-density physics (Springer, NY 2006).

[13] For an adiabatic rarefaction expansion of an ideal gas, the expansion speed is $3C_s$ in vacuum, while the hot electrons advancing ahead of the rarefaction expansion due to their high mobility may further boost the motion of leading edge CH and Au ions ablating off the hohlraum wall by an additional C_s factor [9].

- [14] C. K. Li et al., Phys. Rev. Lett. 70, 3029 (1993).
- [15] R. D. Petrasso et al., Phys. Rev. Lett. 103, 085001 (2009).

[16] S. I. Braginskii, *Review of Plasma Physics* 1 (Consultants Bureau, New York, 1965).

[17] M. G. Haines, Phys. Rev. Lett. 78, 254 (1997).

[18] Such a temperature rise has been seen with Thomson scattering in NOVA experiments, where the electron temperature ~ 2 keV was measured on the axis of a gas-filled hohlraum at early times during a 1-ns laser pulse (I $\approx 10^{15}$ W cm⁻²), and in LASNEX simulations of the development of hot regions along the laser pass channel [8].

- [19] A. Nishiguchi et al., Phys. Rev. Lett. 53, 262 (1984).
- [20] C. K. Li et al., Phys. Rev. Lett. 97, 135003 (2006).
- [21] D. D. Meyerhofer *et al.*, *Phys. Plasmas* **8**, 2251 (2001).
- [22] C. K. Li et al., Phys. Rev. Lett. 100, 225001 (2008).
- [23] P. A. Amendt et al., Plas. Phys. Contr. Fus. 51, 124048 (2009).